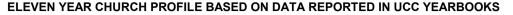
ELEVEN YEAR CHURCH PROFILE BASED ON DATA REPORTED IN UCC YEARBOOKS



Church#: 860010

Assoc:	828	Schedule: 0	Saint Paul & Sa	aint Luke UCC			Alma	V	/I 54610	
YEAR	MEMBERS	AVG WEEKLY ATTENDANCE	CHR ED/ FAITH FORM	CONFIRMATION	N CON	FESSION	TRANSFER OR REAFFIRM	DEATHS OR TRANS OUT	OTHER LOSSES	NET MEMBS ADDS-REMOVED
2012	56	31	15	:	2	0	0	4	4	-6
2013	56	31	15	(0	0	0	0	0	0
2014	49	23	10		1	0	3	1	10	-7
2015	49	23	10	(0	0	0	0	0	0
2016	49	23	10	(0	0	0	0	0	0
2017	64	30	0	(0	0	0	0	0	0
2018	61	30	16	(0	0	0	3	0	-3
2019	61	30	16	(0	0	0	0	0	0
2020	61	30	16	(0	0	0	0	0	0
2021	61	30	16	(0	0	0	0	0	0
2022	61	30	16	(0	0	0	0	0	0
YEAR	CURRENT EXPENSES	CAPITAL PAYMENTS		TOT OTHER JCC GIVING	TOTAL OCWM	OTHER GIFTS		BASIC SUPP% CURR LOCAL	TOTAL EXPEND	PLEDGES AND OFFERINGS
2012	\$39,497	\$0	\$2,000	\$179	\$2,179	\$1,004		5.06	\$42,680	\$38,510
2013	\$39,497	\$0	\$2,000	\$100	\$2,100	\$0	\$2,100	5.06	\$41,597	\$0
2014	\$39,497	\$0	\$1,500	\$57	\$1,557	\$0) \$1,557	3.80	\$41,054	\$29,540
2015	\$39,497	\$0	\$1,000	\$360	\$1,360	\$0	\$1,360	2.53	\$40,857	\$0
2016	\$39,497	\$0	\$1,000	\$420	\$1,420	\$0) \$1,420	2.53	\$40,917	\$0
2017	\$41,464	\$9,434	\$1,000	\$100	\$1,100	\$1,247	7 \$2,347	2.41	\$43,811	\$36,750
2018	\$45,419	\$0	\$1,000	\$200	\$1,200	\$1,612		2.20		\$32,220
2019	\$45,419	\$0	\$1,000	\$685	\$1,685	\$0		2.20		\$0
2020	\$45,419	\$0	\$1,000	\$0	\$1,000	\$0		2.20		\$0
2021	\$45,419	\$0	\$1,000	\$0	\$1,000	\$0		2.20		\$0
2022	\$45,419	\$0	\$1,000	\$0	\$1,000	\$0) \$1,000	2.20	\$46,419	\$0
% CHANGE			CHR ED FAITH FORM	ADDITIONS		VALS	CURR LOCAL EXPENSES		TOTAL PENDITURE	
2017-2022	-4.69		0.0			0.00	9.54	-9.09	5.95	
2012-2022	8.93	-3.23	6.6	7 -100.00	-*	100.00	14.99	-54.11	8.76	





Assoc:	828	Schedule: 0	Congregational	IUCC			Amery	V	/I 54001	
YEAR	MEMBERS	AVG WEEKLY ATTENDANCE	CHR ED/ FAITH FORM	CONFIRMATIO	N CON	FESSION	TRANSFER OR REAFFIRM	DEATHS OR TRANS OUT	OTHER LOSSES	NET MEMBS ADDS-REMOVED
2012	238	106	55		3	19	0	5	23	-6
2013	241	105	90		4	1	2	4	0	3
2014	237	105	55		5	5	0	7	7	-4
2015	237	105	55		0	0	0	0	0	0
2016	257	105	80		1	0	19	5	0	15
2017	205	87	90		3	0	7	3	59	-52
2018	205	87	90		0	0	0	0	0	0
2019	205	87	90		0	0	0	0	0	0
2020	168	87	90		3	0	0	6	34	-37
2021	163	45	0		0	0	1	6	0	-5
2022	145	45	13		4	0	1	6	18	-19
YEAR	CURRENT EXPENSES	CAPITAL PAYMENTS	-	TOT OTHER JCC GIVING	TOTAL OCWM	OTHER GIFTS		BASIC SUPP% CURR LOCAL	TOTAL EXPEND	PLEDGES AND OFFERINGS
2012	\$188,588	\$0	\$6,802	\$1,038	\$7,840	\$0	\$7,840	3.61	\$196,428	\$217,873
2013	\$179,111	\$0	\$8,744	\$791	\$9,535	\$0	\$9,535	4.88	\$188,646	\$173,438
2014	\$166,250	\$0	\$5,881	\$8,732	\$14,613	\$42,944	\$57,557	3.54	\$223,807	\$161,986
2015	\$166,250	\$0	\$7,395	\$1,844	\$9,239	\$0	\$9,239	4.45	\$175,489	\$0
2016	\$166,250	\$0	\$9,754	\$5,137	\$14,891	\$0	\$14,891	5.87	\$181,141	\$196,600
2017	\$182,700	\$0	\$11,074	\$2,593	\$13,667	\$0	\$13,667	6.06	\$196,367	\$172,200
2018	\$182,700	\$0	\$8,094	\$2,313	\$10,407	\$0	\$10,407	4.43	\$193,107	\$0
2019	\$182,700	\$0	\$13,355	\$2,634	\$15,989	\$0		7.31	\$198,689	\$0
2020	\$171,853	\$0	\$5,303	\$5,303	\$10,606	\$11,260		3.09	\$193,719	\$151,674
2021	\$171,853	\$0	\$4,473	\$1,935	\$6,408	\$0		2.60	. ,	\$0
2022	\$171,853	\$0	\$5,939	\$2,030	\$7,969	\$0	\$7,969	3.46	\$179,822	\$0
% CHANGE	E MEMBERS	AVG WEEKLY ATTENDANCE	CHR ED FAITH FORM			TOTAL OVALS	CURR LOCAL EXPENSES	TOTAL OCWM EX	TOTAL PENDITURE	
2017-2022	-29.27	-48.28	-85.5			-61.29	-5.94	-41.69	-8.43	
2012-2022	-39.08	-57.55	-76.3	6 -77.27		-14.29	-8.87	1.65	-8.45	

ELEVEN YEAR CHURCH PROFILE BASED ON DATA REPORTED IN UCC YEARBOOKS



Assoc:	828	Schedule: 0	Faith United C	hurch of Christ			Antigo		WI 54409	9	
YEAR	MEMBERS	AVG WEEKLY ATTENDANCE	CHR ED/ FAITH FORM	CONFIRMATIO	N CON	FESSION	TRANSFER OR REAFFIRM	DEATHS OF			NET MEMBS ADDS-REMOVED
2012	149	77	16	1	0	0	4	2	ļ	0	10
2013	130	71	10		0	1	4	2	2	22	-19
2014	127	69	15		4	0	2	ę	5	4	-3
2015	116	63	12		0	0	0	(6	5	-11
2016	110	63	12		0	3	0	(6	3	-6
2017	103	61	9		0	0	0	-	7	0	-7
2018	95	52	8		2	0	0	8	3	2	-8
2019	95	48	6		0	4	0	4	l I	0	0
2020	87	36	0		0	0	0	7	7	1	-8
2021	82	34	0		0	0	0	Ę	5	0	-5
2022	63	40	0		0	1	0	2	2	18	-19
	CURRENT	CAPITAL	BASIC	TOT OTHER	TOTAL	OTHER	WIDER	BASIC SUPP	%		PLEDGES AND
YEAR	EXPENSES	PAYMENTS	SUPPORT L	JCC GIVING	OCWM	GIFTS	MISSION	CURR LOCA	L TOTAL EXP	END	OFFERINGS
2012	\$95,779	\$0	\$3,200	\$1,235	\$4,435	\$918	\$5,353	3.3	4 \$101	,132	\$106,211
2013	\$90,353	\$0	\$3,200	\$2,078	\$5,278	\$3,693		3.5	4 \$99	,324	\$99,169
2014	\$98,973	\$0	\$3,200		\$13,332	\$5,155		3.2			\$96,187
2015	\$106,281	\$0	\$3,200	\$4,384	\$7,584	\$2,445		3.0			\$97,110
2016	\$107,800	\$0	\$3,200	\$2,117	\$5,317	\$0		2.9			\$108,998
2017	\$111,653	\$0	\$3,200	\$2,220	\$5,420	\$28,844		2.8			\$87,614
2018	\$98,528	\$0	\$3,200	\$200	\$3,400	\$0		3.2		-	\$85,764
2019	\$92,946	\$0	\$2,000	\$152	\$2,152	\$0		2.1		,098	\$80,936
2020	\$86,399	\$0	\$2,000	\$100	\$2,100	\$0		2.3		,499	\$85,469
2021	\$90,352	\$0	\$2,000	\$527	\$2,527	\$0		2.2		.,879	
2022	\$103,890	\$0	\$2,000	\$100	\$2,100	\$0	\$2,100	1.9	3 \$105	,990	\$108,771
% CHANGE	E MEMBERS	AVG WEEKLY ATTENDANCE	CHR ED FAITH FORM			TOTAL OVALS	CURR LOCAL EXPENSES	TOTAL OCWM E	TOTAL XPENDITURE		
2017-2022	-38.83	-34.43	-100.0	0.00		185.71	-6.95	-61.25	-27.36		
2012-2022	-57.72	-48.05	-100.0	0 -92.86		400.00	8.47	-52.65	4.80		






Assoc:	824	Schedule: 0	First Congreg	ational UCC			Appleton	,	NI 54915	
YEAR	MEMBERS	AVG WEEKLY ATTENDANCE	CHR ED/ FAITH FORM	CONFIRMAT		NFESSION	TRANSFER OR REAFFIRM	DEATHS OR TRANS OUT	-	NET MEMBS ADDS-REMOVED
2012	1667	421	487		0	0	0	0	0	0
2013	1723	422	534		24	0	50	14	4	56
2014	1345	399	498		23	7	39	20	427	-378
2015	1366	346	475		16	3	34	32	0	21
2016	1404	358	424		16	6	40	21	3	38
2017	1407	372	355		15	1	20	11	22	3
2018	1442	377	453		20	4	33	22	0	35
2019	1468	390	359		12	10	41	17	20	26
2020	1492	312	164		23	0	24	16	7	24
2021	1481	250	230		0	1	20	27	5	-11
2022	1529	207	84		28	8	47	24	11	48
	CURRENT	CAPITAL	BASIC		TOTAL	OTHER		BASIC SUPP		PLEDGES AND
YEAR 2012	EXPENSES \$1,121,900	PAYMENTS \$0	SUPPORT \$80,000	UCC GIVING \$5,222	OCWM \$85,222	GIFTS \$C		CURR LUCA	TOTAL EXPEND 3 \$1,207,122	
2012	\$1,068,055	\$0 \$0	\$80,000 \$80,010	\$5,222 \$7,231	\$85,222 \$87,241	ۍ \$58,324		7.4		
2013	\$1,008,055 \$871,916	\$0 \$0	\$80,010 \$80,200	\$109,094	\$07,241 \$189,294	\$38,324 \$32,758		9.2		
2014	\$1,108,450	\$0 \$0	\$80,200 \$80,000	\$2,909	\$82,909	ψ32,730 \$0		7.2		
2016	\$1,145,441	\$0	\$82,500	\$4,949	\$87,449	\$C		7.2		
2017	\$1,111,114	\$0	\$85,000	\$3,245	\$88,245	\$28,829		7.6		
2018	\$1,121,798	\$0	\$85,000	\$2,509	\$87,509	\$29,919		7.5		
2019	\$1,121,798	\$0	\$85,000	\$37,374	\$122,374	\$C	\$122,374	7.5	8 \$1,244,172	
2020	\$1,110,431	\$0	\$85,000	\$90,768	\$175,768	\$49,745	\$\$225,513	7.6	5 \$1,335,944	\$1,139,936
2021	\$1,330,978	\$0	\$85,000	\$85,000	\$170,000	\$69,820	\$239,820	6.3	9 \$1,570,798	\$1,152,825
2022	\$1,157,425	\$0	\$85,000	\$87,316	\$172,316	\$47,796	\$	7.3	4 \$1,377,537	\$1,125,221
% CHANGE	E MEMBERS	AVG WEEKLY ATTENDANCE	CHR E FAITH FOR			TOTAL IOVALS	CURR LOCAL EXPENSES	TOTAL OCWM EX	TOTAL (PENDITURE	
2017-2022	8.67	-44.35	-76.3			6.06	4.17	95.27	12.16	
2012-2022	-8.28	-50.83	-82.	75 0.0	00	0.00	3.17	102.20	14.12	





Assoc:	824	Schedule: 0	Saint John UC	C			Appleton	V	VI 54911	
YEAR	MEMBERS	AVG WEEKLY ATTENDANCE	CHR ED/ FAITH FORM	CONFIRMATION		NFESSION	TRANSFER OR REAFFIRM	DEATHS OR TRANS OUT	OTHER LOSSES	NET MEMBS ADDS-REMOVED
2012	243	112	42	(C	0	7	5	2	0
2013	253	100	35	()	0	20	6	4	10
2014	253	100	35	()	0	0	0	0	0
2015	231	88	36	()	0	1	7	16	-22
2016	221	87	15	(C	0	2	12	0	-10
2017	174	68	28	(C	0	0	2	45	-47
2018	174	59	25	(3	0	4	5	5	0
2019	174	59	21	2	2	0	5	3	4	0
2020	128	44	0	(C	0	0	6	39	-45
2021	126	23	4	4	4	0	0	6	0	-2
2022	110	19	0	(כ	0	0	16	0	-16
YEAR	CURRENT EXPENSES	CAPITAL PAYMENTS	-	TOT OTHER UCC GIVING	TOTAL OCWM	OTHER GIFTS			TOTAL EXPEND	PLEDGES AND OFFERINGS
2012	\$259,436	\$12,863	\$6,000	\$250	\$6,250	GIF13 \$(2.31		\$170,545
2012	\$259,436	\$0	\$6,000 \$6,000	\$300	\$6,300	\$0		2.31		\$179,862
2010	\$259,436	\$0 \$0	\$2,500	\$0	\$2,500	\$0		0.96		\$0
2015	\$151,290	\$15,900	\$3,000	\$3,750	\$6,750	\$500		1.98		\$132,000
2016	\$151,290	\$0	\$1,145	\$3,506	\$4,651	\$0		0.76		\$0
2017	\$155,119	\$5,344	\$3,500	\$1,273	\$4,773	\$500		2.26	· · · · ·	\$135,740
2018	\$133,360	\$7,126	\$3,570	\$1,900	\$5,470	\$3,030		2.68		\$126,338
2019	\$133,044	\$6,300	\$1,150	\$1,905	\$3,055	\$1,000	\$4,055	0.86	\$\$137,099	\$92,518
2020	\$103,872	\$7,116	\$3,000	\$1,038	\$4,038	\$1,905	5 \$5,943	2.89	\$109,815	\$81,916
2021	\$99,940	\$6,300	\$2,400	\$783	\$3,183	\$0	\$3,183	2.40	\$103,123	\$71,677
2022	\$122,218	\$0	\$2,400	\$0	\$2,400	\$0	\$2,400	1.96	\$124,618	\$55,153
% CHANGE	E MEMBERS	AVG WEEKLY ATTENDANCE	CHR EI			TOTAL OVALS	CURR LOCAL EXPENSES	TOTAL OCWM EX	TOTAL PENDITURE	
2017-2022	-36.78		-100.0	0.00		-65.96	-21.21	-49.72	-22.30	
2012-2022	-54.73	-83.04	-100.0	-100.00		128.57	-52.89	-61.60	-55.26	





Church#: 860100

Assoc:	828	Schedule: 0	Saint John's	UCC			Arpin	W	I 54410	
YEAR	MEMBERS	AVG WEEKLY ATTENDANCE	CHR ED/ FAITH FORM	CONFIRMATIO	N CON	FESSION	TRANSFER OR REAFFIRM	DEATHS OR TRANS OUT	OTHER LOSSES	NET MEMBS ADDS-REMOVED
2012	26	12	10		0	0	0	2	0	-2
2013	25	10	8		0	0	0	1	0	-1
2014	14	8	6		0	0	0	11	0	-11
2015	14	8	6		0	0	0	0	0	0
2016	14	8	6		0	0	0	0	0	0
2017	14	8	6		0	0	0	0	0	0
2018	14	8	6		0	0	0	0	0	0
2019	14	6	0		0	0	0	0	0	0
2020	11	6	0		0	0	0	3	0	-3
2021	14	8	0		0	0	0	0	0	0
2022	14	8	10		0	0	0	0	0	0
	CURRENT	CAPITAL	BASIC	TOT OTHER	TOTAL	OTHER		BASIC SUPP%		PLEDGES AND
YEAR	EXPENSES	PAYMENTS	SUPPORT		OCWM	GIFTS		2.77	TOTAL EXPEND	
2012 2013	\$21,698 \$26,601	\$0 \$0	\$600 \$600	\$230 \$358	\$830 \$958	\$148 \$180		2.77	\$22,676 \$27,739	\$24,954 \$24,122
2013	\$25,845	\$0 \$0	\$000 \$750	\$358 \$1,550	\$956 \$2,300	\$180 \$130		2.20	\$28,275	\$24,133 \$26,536
2014	\$23,843 \$13,514	\$0 \$0	\$700 \$700	\$562	\$2,300 \$1,262	\$130 \$0		5.18	\$20,275	\$20,550
2016	\$13,514	\$0 \$0	\$625	\$704	\$1,329	\$0		4.62	\$14,843	\$0
2017	\$13,514	\$0 \$0	\$700	\$278	\$978	\$0		5.18	\$14,492	\$0
2018	\$13,514	\$0	\$725	\$260	\$985	\$0		5.36	\$14,499	\$0
2019	\$8,500	\$0	\$750	\$395	\$1,145	\$450		8.82	\$10,095	\$10,575
2020	\$8,169	\$0	\$1,250	\$600	\$1,850	\$530		15.30	\$10,549	\$8,413
2021	\$7,668	\$0	\$0	\$400	\$400	\$550	\$950	0.00	\$8,618	\$11,053
2022	\$12,695	\$0	\$1,000	\$700	\$1,700	\$600	\$2,300	7.88	\$14,995	\$13,873

% CHANGE	MEMBERS	AVG WEEKLY ATTENDANCE	CHR ED/ FAITH FORM	TOTAL ADDITIONS	TOTAL REMOVALS	CURR LOCAL EXPENSES	TOTAL OCWM	TOTAL EXPENDITURE
2017-2022	0.00	0.00	66.67	0.00	0.00	-6.06	73.82	3.47
2012-2022	-46.15	-33.33	0.00	0.00	-100.00	-41.49	104.82	-33.87



CHRIST +

ELEVEN YEAR CHURCH PROFILE BASED ON DATA REPORTED IN UCC YEARBOOKS

Church#: 860110

Assoc:	828	Schedule: 0	Presbyterian (Congregational UCC	0		Ashland	V	VI 54806	
YEAR	MEMBERS	AVG WEEKLY ATTENDANCE	CHR ED/ FAITH FORM	CONFIRMATIO	N CO	NFESSION	TRANSFER OR REAFFIRM	DEATHS OR TRANS OUT	OTHER LOSSES	NET MEMBS ADDS-REMOVED
2012	69	152	180		2	0	0	3	0	-1
2013	64	140	165		0	0	4	3	6	-5
2014	67	111	103		0	0	4	1	0	3
2015	66	88	47		0	0	0	0	1	-1
2016	66	88	47		0	0	0	0	0	0
2017	66	88	47		0	0	0	0	0	0
2018	66	88	47		0	0	0	0	0	0
2019	66	88	47		0	0	0	0	0	0
2020	66	88	47		0	0	0	0	0	0
2021	66	88	47		0	0	0	0	0	0
2022	66	88	47		0	0	0	0	0	0
YEAR	CURRENT EXPENSES	CAPITAL PAYMENTS	-	TOT OTHER UCC GIVING	TOTAL OCWM	OTHER GIFTS	WIDER MISSION	BASIC SUPP%	TOTAL EXPEND	PLEDGES AND OFFERINGS
2012	\$222,537	\$14,800	\$7,307	\$543	\$7,850	\$34,874		3.28		\$260,708
2012	\$229,775	\$55,950	\$7,300 \$7,300	\$040 \$0	\$7,300	\$38,428		3.18		\$236,154
2010	\$196,335	\$00,000 \$0	\$7,400	\$50	\$7,450	\$19,951	\$27,401	3.77		
2015	\$169,826	\$0	\$7,600		\$17,907	\$24,200		4.48		
2016	\$169,826	\$0	\$7,800	\$1,626	\$9,426	\$0		4.59		
2017	\$169,826	\$0	\$7,800	\$800	\$8,600	\$0	\$8,600	4.59	\$178,426	
2018	\$169,826	\$0	\$5,703	\$413	\$6,116	\$0	\$6,116	3.36	\$175,942	\$0
2019	\$169,826	\$0	\$3,200	\$370	\$3,570	\$0	\$3,570	1.88	\$173,396	\$0
2020	\$169,826	\$0	\$200	\$0	\$200	\$0	\$200	0.12	\$170,026	\$0
2021	\$169,826	\$0	\$200	\$0	\$200	\$0	\$200	0.12	\$170,026	\$0
2022	\$169,826	\$0	\$525	\$0	\$525	\$0	\$525	0.31	\$170,351	\$0
% CHANGE	E MEMBERS	AVG WEEKLY ATTENDANCE	CHR EI FAITH FOR		REM	TOTAL IOVALS	CURR LOCAL EXPENSES	TOTAL OCWM EX	TOTAL PENDITURE	
2017-2022	0.00	0.00	0.0	0.00		0.00	0.00	-93.90	-4.53	
2012-2022	-4.35	-42.11	-73.8	-100.00		-100.00	-23.69	-93.31	-39.17	

ELEVEN YEAR CHURCH PROFILE BASED ON DATA REPORTED IN UCC YEARBOOKS



Church#: 860120

Assoc:	828	Schedule: 0	Christ United C	hurch			Athens	V	/I 54411	
YEAR	MEMBERS	AVG WEEKLY ATTENDANCE	CHR ED/ FAITH FORM	CONFIRMATIO	N CON	FESSION	TRANSFER OR REAFFIRM	DEATHS OR TRANS OUT	OTHER LOSSES	NET MEMBS ADDS-REMOVED
2012	128	40	10		0	0	0	8	0	-8
2013	123	43	12		0	0	3	8	0	-5
2014	126	45	12		1	8	0	3	3	3
2015	122	50	12		0	0	0	2	0	-2
2016	120	30	10		0	0	0	2	0	-2
2017	117	35	15		1	0	0	4	0	-3
2018	113	25	9	:	2	0	0	3	3	-4
2019	51	20	9		1	0	0	4	0	-3
2020	86	20	2		2	0	1	3	0	0
2021	85	20	2		1	0	0	2	0	-1
2022	88	25	11		1	0	3	1	0	3
	CURRENT	CAPITAL		TOT OTHER	TOTAL	OTHER		BASIC SUPP%		PLEDGES AND
YEAR	EXPENSES	PAYMENTS			OCWM	GIFTS			TOTAL EXPEND	OFFERINGS
2012	\$23,544	\$0	\$0	\$950	\$950	\$(0.00	\$24,494	\$36,428
2013	\$23,544	\$0	\$0	\$804	\$804	\$(0.00	\$24,348	\$0
2014	\$25,054	\$0	\$0 *500	\$640	\$640	\$0		0.00	\$25,694	\$39,528
2015	\$46,025	\$0 \$0	\$500	\$904	\$1,404	\$(1.09	\$47,429	\$43,362
2016	\$46,025	\$0 \$0	\$0 *500	\$1,248	\$1,248	\$786		0.00	\$48,059	\$39,000
2017 2018	\$42,830 \$40,000	\$0 \$0	\$500 \$500	\$982 \$890	\$1,482 \$1,390	\$(\$75(1.17 1.25	\$44,312 \$42,140	\$37,866 \$35,000
2018	\$40,000	\$0 \$0	\$500 \$500	\$890 \$754	\$1,390 \$1,254	\$750	. ,	1.25		\$33,000
2019	\$33,400	\$0 \$0	\$500 \$500	\$704 \$500	\$1,234 \$1,000	\$3,560		1.30		\$33,000
2020	\$38,550	\$0 \$0	\$500 \$500	\$700	\$1,000 \$1,200	φ3,500 \$(1.30		\$31,500
2022	\$48,366	\$0	\$500	\$1,880	\$2,380	\$(1.03	\$50,746	\$35,112
% CHANGE		AVG WEEKLY ATTENDANCE	CHR ED FAITH FORM			TOTAL	CURR LOCAL EXPENSES	TOTAL OCWM EX	TOTAL PENDITURE	
2017-2022	-24.79	-28.57	-26.67	7 300.00		-75.00	12.93	60.59	14.52	
2012-2022	-31.25	-37.50	10.00	0.00		-87.50	105.43	150.53	107.18	

ELEVEN YEAR CHURCH PROFILE BASED ON DATA REPORTED IN UCC YEARBOOKS



Church#: 860140

Assoc:	836	Schedule: 0	First Congreg	ational UCC			Baraboo	V	/I 53913	
YEAR	MEMBERS	AVG WEEKLY ATTENDANCE	CHR ED/ FAITH FORM	CONFIRMATIO	N COI	NFESSION	TRANSFER OR REAFFIRM	DEATHS OR TRANS OUT	OTHER LOSSES	NET MEMBS ADDS-REMOVED
2012	127	65	37		0	0	5	1	0	4
2013	128	65	32		0	0	2	1	0	1
2014	139	67	35		1	1	9	0	0	11
2015	138	70	35		0	0	2	2	1	-1
2016	140	70	38		0	1	1	0	0	2
2017	144	74	45		6	0	13	0	15	4
2018	143	75	40		0	0	0	1	0	-1
2019	152	70	45		7	0	11	3	0	15
2020	157	70	45		6	0	0	1	0	5
2021	141	50	35		0	0	0	7	8	-15
2022	124	55	31		0	0	0	2	0	-2
YEAR		CAPITAL PAYMENTS	-	TOT OTHER UCC GIVING	TOTAL OCWM	OTHER GIFTS		BASIC SUPP%	TOTAL EXPEND	PLEDGES AND OFFERINGS
2012	\$112,103	\$43,843	\$8,270	\$10,947	\$19,217	\$4,530		7.38		
2013	\$106,426	\$9,500	\$8,500	\$13,100	\$21,600	\$5,429		7.99		. ,
2014	\$118,401	\$6,102	\$8,700	\$10,983	\$19,683	\$5,597		7.35		
2015	\$130,200	\$0	\$9,200	\$10,550	\$19,750	\$7,388		7.07		
2016	\$122,620	\$0	\$9,700	\$43,010	\$52,710	\$8,781	\$61,491	7.91	\$184,111	\$139,015
2017	\$126,847	\$58,441	\$10,000	\$18,116	\$28,116	\$11,218	\$39,334	7.88	\$166,181	\$137,339
2018	\$128,407	\$0	\$10,200	\$20,374	\$30,574	\$6,779	\$37,353	7.94	\$165,760	\$144,254
2019	\$98,555	\$0	\$10,400	\$10,652	\$21,052	\$10,415	\$31,467	10.55	\$130,022	\$138,834
2020	\$138,613	\$0	\$10,400	\$9,970	\$20,370	\$16,797	\$37,167	7.50	\$175,780	\$143,591
2021	\$158,298	\$0	\$9,600	\$15,105	\$24,705	\$13,808	\$38,513	6.06	\$196,811	\$136,078
2022	\$53,357	\$27,000	\$10,200	\$13,052	\$23,252	\$24,388	\$47,640	19.12	\$100,997	\$134,629
% CHANGE	MEMBERS	AVG WEEKLY ATTENDANCE	CHR E FAITH FOR			TOTAL OVALS	CURR LOCAL EXPENSES	TOTAL OCWM EX	TOTAL PENDITURE	
2017-2022	-13.89	-25.68	-31.1			-86.67	-57.94	-17.30	-39.22	
2012-2022	-2.36	-15.38	-16.2	-100.00		100.00	-52.40	21.00	-43.79	

ELEVEN YEAR CHURCH PROFILE BASED ON DATA REPORTED IN UCC YEARBOOKS



Assoc:	836	Schedule: 0	Barneveld Con	gregational UCC			Barneveld	V	/I 53507	
YEAR	MEMBERS	AVG WEEKLY ATTENDANCE	CHR ED/ FAITH FORM	CONFIRMATIO	N CON	FESSION	TRANSFER OR REAFFIRM	DEATHS OR TRANS OUT	OTHER LOSSES	NET MEMBS ADDS-REMOVED
2012	140	45	10		0	0	0	3	1	-4
2013	116	45	27		0	0	0	3	21	-24
2014	105	40	19		0	0	2	0	13	-11
2015	86	30	12		0	0	0	1	18	-19
2016	61	34	12		0	0	3	8	20	-25
2017	63	35	10		0	1	3	2	0	2
2018	65	33	15		4	0	1	2	1	2
2019	69	35	12		0	0	5	3	0	2
2020	66	30	8		4	0	0	1	6	-3
2021	48	20	0		0	0	0	9	9	-18
2022	53	20	0	:	3	0	0	8	0	-5
YEAR	CURRENT EXPENSES	CAPITAL PAYMENTS		TOT OTHER JCC GIVING	TOTAL OCWM	OTHER GIFTS		BASIC SUPP% CURR LOCAL	TOTAL EXPEND	PLEDGES AND OFFERINGS
2012	\$91,355	\$0	\$2,000	\$1,642	\$3,642	\$3,125		2.19	\$98,122	
2013	\$45,111	\$0	\$2,000	\$1,470	\$3,470	\$3,353	\$6,823	4.43	\$51,934	\$59,419
2014	\$74,271	\$0	\$2,000	\$1,356	\$3,356	\$3,923	\$7,279	2.69	\$81,550	\$55,807
2015	\$82,677	\$0	\$1,315	\$580	\$1,895	\$2,577	\$4,472	1.59	\$87,149	\$62,329
2016	\$64,722	\$0	\$1,100	\$1,120	\$2,220	\$3,515	\$5,735	1.70	\$70,457	\$56,064
2017	\$53,339	\$0	\$1,005	\$4,318	\$5,323	\$4,419	\$9,742	1.88	\$63,081	\$55,447
2018	\$58,075	\$0	\$1,030	\$2,214	\$3,244	\$4,575		1.77	\$65,894	\$63,148
2019	\$80,033	\$0	\$1,010	\$2,177	\$3,187	\$7,054		1.26	\$90,274	\$61,274
2020	\$52,350	\$0	\$2,000	\$0	\$2,000	\$4,007		3.82	\$58,357	\$60,587
2021	\$54,166	\$0	\$1,201	\$1,626	\$2,827	\$7,042		2.22		\$53,692
2022	\$58,157	\$0	\$1,200	\$396	\$1,596	\$5,265	\$6,861	2.06	\$65,018	\$48,149
% CHANGE	E MEMBERS	AVG WEEKLY ATTENDANCE	CHR EE FAITH FORI			TOTAL OVALS	CURR LOCAL EXPENSES	TOTAL OCWM EX	TOTAL PENDITURE	
2017-2022	-15.87	-42.86	-100.0			300.00	9.03	-70.02	3.07	
2012-2022	-62.14	-55.56	-100.0	0 0.00		100.00	-36.34	-56.18	-33.74	

ELEVEN YEAR CHURCH PROFILE BASED ON DATA REPORTED IN UCC YEARBOOKS



Assoc:	836	Schedule: 0	First United Ch	nurch of Christ			Belleville	V	VI 53508	
YEAR	MEMBERS	AVG WEEKLY ATTENDANCE	CHR ED/ FAITH FORM	CONFIRMATIO	N CO	NFESSION	TRANSFER OR REAFFIRM	DEATHS OR TRANS OUT	OTHER LOSSES	NET MEMBS ADDS-REMOVED
2012	307	75	47		6	4	0	12	0	-2
2013	254	70	35		3	2	0	13	45	-53
2014	235	70	69		3	3	0	5	20	-19
2015	250	75	56		9	9	1	4	0	15
2016	250	75	30		9	0	2	11	0	0
2017	211	65	20		4	0	8	8	43	-39
2018	209	58	51		5	0	0	6	1	-2
2019	202	61	37		3	0	6	6	10	-7
2020	201	55	64		3	0	0	4	0	-1
2021	204	30	58		4	0	5	6	0	3
2022	203	33	68		4	0	3	6	2	-1
	CURRENT	CAPITAL	-	TOT OTHER	TOTAL	OTHER		BASIC SUPP%		PLEDGES AND
YEAR	EXPENSES	PAYMENTS		JCC GIVING	OCWM	GIFTS			TOTAL EXPEND	OFFERINGS
2012	\$131,564	\$0	\$6,000	\$1,005	\$7,005	\$C		4.56		\$114,611
2013	\$116,328	\$12,068	\$6,000	\$0	\$6,000	\$6,880		5.16	. ,	\$116,777
2014	\$122,955	\$6,573	\$6,000	\$4,239	\$10,239	\$3,262		4.88		\$115,229
2015	\$121,094	\$3,572	\$6,000	\$5,758	\$11,758	\$2,486		4.95		\$123,260
2016	\$129,024	\$1,107	\$6,000	\$5,240	\$11,240	\$2,105		4.65		\$117,953
2017	\$22,000	\$0 \$0	\$6,000	\$309	\$6,309	\$14,079		27.27		\$126,696
2018	\$23,262	\$0 \$0	\$6,000	\$0	\$6,000	\$C		25.79	. ,	
2019	\$133,660	\$0 \$0	\$6,000	\$3,514	\$9,514	\$1,036		4.49		\$132,578
2020	\$124,692	\$0 \$0	\$7,600 \$7,600	\$3,093	\$10,693	\$7,325		6.10		\$119,385
2021	\$139,491 \$140,004	\$0 \$0	\$7,500 \$7,500	\$2,912	\$10,412	\$2,390		5.38		\$156,832
2022	\$142,234	\$0	\$7,500	\$3,297	\$10,797	\$780	\$11,577	5.27	\$153,811	\$133,972
% CHANGE	E MEMBERS	AVG WEEKLY ATTENDANCE	CHR ED FAITH FORM		REM	TOTAL IOVALS	CURR LOCAL EXPENSES	TOTAL OCWM EX	TOTAL PENDITURE	
2017-2022	-3.79	-49.23	240.0			-84.31	546.52	71.14	262.86	
2012-2022	-33.88	-56.00	44.6	8 -30.00		-33.33	8.11	54.13	11.00	





Assoc:	824	Schedule: 0	Saint John's U	ICC			Black Creek	١	VI 54106	
YEAR	MEMBERS	AVG WEEKLY ATTENDANCE	CHR ED/ FAITH FORM	CONFIRMATION	N CONF	ESSION	TRANSFER OR REAFFIRM	DEATHS OR TRANS OUT	OTHER LOSSES	NET MEMBS ADDS-REMOVED
2012	221	74	48	2	2	0	0	9	0	-7
2013	232	61	46	:	3	1	10	3	0	11
2014	214	67	47		3	1	4	8	18	-18
2015	172	60	45	4	4	0	0	9	37	-42
2016	174	60	32	(6	0	0	4	0	2
2017	179	65	30		1	0	10	6	0	5
2018	181	60	30	;	3	0	0	1	0	2
2019	183	60	28	;	3	0	4	5	0	2
2020	174	60	28	(0	0	0	5	4	-9
2021	175	40	17	2	2	0	0	1	0	1
2022	170	45	12		1	0	0	6	0	-5
	CURRENT	CAPITAL	BASIC	TOT OTHER	TOTAL	OTHER	WIDER	BASIC SUPP%		PLEDGES AND
YEAR	EXPENSES	PAYMENTS		UCC GIVING	OCWM	GIFTS			TOTAL EXPEND	OFFERINGS
2012	\$109,859	\$22,211	\$9,400	\$1,494	\$10,894	\$745	\$11,639	8.50	\$ \$143,709	\$153,831
2013	\$111,924	\$18,557	\$9,400	\$1,729	\$11,129	\$2,019	\$13,148	8.40	\$143,629	\$123,352
2014	\$125,760	\$14,131	\$4,522	\$0	\$4,522	\$2,150	\$6,672	3.60	\$146,563	\$112,184
2015	\$122,180	\$18,016	\$6,472	\$809	\$7,281	\$2,031	\$9,312	5.30	\$149,508	\$123,287
2016	\$101,472	\$17,477	\$6,500	\$19,449	\$25,949	\$1,629	\$27,578	6.4	1 \$146,527	\$119,441
2017	\$98,994	\$46,822	\$7,030	\$14,838	\$21,868	\$2,327	\$24,195	7.10) \$123,189	\$115,986
2018	\$98,867	\$5,000	\$7,200	\$20,705	\$27,905	\$3,007	\$30,912	7.28	3 \$129,779	\$118,293
2019	\$109,402	\$0	\$7,200	\$6,949	\$14,149	\$2,598	\$16,747	6.58	3 \$126,149	\$94,534
2020	\$96,956	\$0	\$7,800	\$2,430	\$10,230	\$3,170	\$13,400	8.04	\$110,356	\$108,394
2021	\$97,771	\$0	\$6,600	\$2,225	\$8,825	\$3,397	\$12,222	6.7	5 \$109,993	\$100,667
2022	\$99,263	\$0	\$7,475	\$3,281	\$10,756	\$3,062	\$13,818	7.53	3 \$113,081	\$119,941
% CHANGE	MEMBERS	AVG WEEKLY ATTENDANCE	CHR EE FAITH FORI		T(REMO)		CURR LOCAL EXPENSES	TOTAL OCWM EX	TOTAL PENDITURE	
2017-2022	-5.03	-30.77	-60.0	-90.91		0.00	0.27	-50.81	-8.21	
2012-2022	-23.08	-39.19	-75.0	-50.00	-:	33.33	-9.65	-1.27	-21.31	



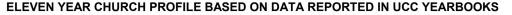
ELEVEN YEAR CHURCH PROFILE BASED ON DATA REPORTED IN UCC YEARBOOKS

Assoc:	828	Schedule: 0	Hocak United C	Church of Christ			Black River	Falls	WI 54615	
YEAR	MEMBERS	AVG WEEKLY ATTENDANCE	CHR ED/ FAITH FORM	CONFIRMATION	N CON	IFESSION	TRANSFER OR REAFFIRM	DEATHS OR TRANS OUT		NET MEMBS ADDS-REMOVED
2012	118	12	11	(0	0	0	1	0	-1
2013	118	12	11	(0	0	0	C	0	0
2014	118	12	21	(0	0	0	C	0	0
2015	118	12	21	(0	0	0	C	0	0
2016	118	12	21	(0	0	0	C	0	0
2017	118	12	21	(0	0	0	C	0	0
2018	118	12	21	(0	0	0	C	0	0
2019	118	12	21	(0	0	0	C	0	0
2020	118	12	21	(0	0	0	C	0	0
2021	118	12	21	(0	0	0	C	0	0
2022	118	3	9	(0	0	1	1	0	0
YEAR	CURRENT EXPENSES	CAPITAL PAYMENTS	-	OT OTHER	TOTAL OCWM	OTHER GIFTS		BASIC SUPP	% L TOTAL EXPENI	PLEDGES AND OFFERINGS
2012	\$0	\$3,500	\$0	\$20	\$20	\$1,200		0.0		
2013	\$0	\$0	\$2,100	\$0	\$2,100	\$0	\$2,100	0.0	0 \$2,100	
2014	\$0	\$0	\$0	\$0	\$0	\$0	\$0	0.0	0 \$0) \$0
2015	\$0	\$0	\$0	\$0	\$0	\$0	\$0	0.0	0 \$0	\$0
2016	\$0	\$0	\$1,000	\$370	\$1,370	\$0	\$1,370	0.0	0 \$1,370	\$0
2017	\$0	\$0	\$500	\$0	\$500	\$0	\$500	0.0	0 \$500	\$0
2018	\$0	\$0	\$3,000	\$620	\$3,620	\$0	\$3,620	0.0	0 \$3,620	
2019	\$0	\$0	\$2,000	\$220	\$2,220	\$0	\$2,220	0.0	0 \$2,220	\$0
2020	\$0	\$0	\$1,000	\$0	\$1,000	\$0	. ,	0.0	0 \$1,000	
2021	\$0	\$0	\$0	\$0	\$0	\$0		0.0	0 \$0	
2022	\$12,457	\$0	\$0	\$0	\$0	\$3,000	\$3,000	0.0	0 \$15,457	\$7,315
% CHANGE	E MEMBERS	AVG WEEKLY ATTENDANCE	CHR ED FAITH FORM			TOTAL DVALS	CURR LOCAL EXPENSES	TOTAL OCWM E	TOTAL XPENDITURE	
2017-2022	0.00	-75.00	-57.14			0.00	0.00	-100.00	2991.40	
2012-2022	0.00	-75.00	-18.18	3 0.00		0.00	0.00	-100.00	227.48	

ELEVEN YEAR CHURCH PROFILE BASED ON DATA REPORTED IN UCC YEARBOOKS



Assoc:	828	Schedule: 0	First Congregat	tional UCC			Bloomer	V	/I 54724	
YEAR	MEMBERS	AVG WEEKLY ATTENDANCE	CHR ED/ FAITH FORM	CONFIRMATIO	N COI	NFESSION	TRANSFER OR REAFFIRM	DEATHS OR TRANS OUT	OTHER LOSSES	NET MEMBS ADDS-REMOVED
2012	163	39	12		0	5	0	0	0	5
2013	82	40	25		0	0	0	4	77	-81
2014	83	37	8		4	0	0	1	2	1
2015	81	38	7		0	0	0	2	0	-2
2016	87	36	8		0	0	8	2	0	6
2017	90	39	25		3	0	0	0	0	3
2018	93	42	31		0	1	3	1	0	3
2019	90	38	27		0	0	0	3	0	-3
2020	89	30	18		0	0	0	1	0	-1
2021	92	15	17		3	0	0	0	0	3
2022	91	25	17		1	0	0	2	0	-1
	CURRENT	CAPITAL		TOT OTHER	TOTAL	OTHER		BASIC SUPP%		PLEDGES AND
YEAR	EXPENSES	PAYMENTS		ICC GIVING	OCWM	GIFTS			TOTAL EXPEND	OFFERINGS
2012	\$71,868	\$0	\$2,000	\$415	\$2,415	\$C		2.78	\$74,283	\$59,288
2013	\$56,634	\$6,826	\$2,200	\$555	\$2,755	\$200		3.88		\$64,690
2014	\$64,417	\$5,851	\$2,200	\$2,616	\$4,816	\$850		3.42		\$64,764
2015	\$65,445	\$2,921	\$2,304	\$1,075	\$3,379	\$750		3.52		\$65,445
2016	\$66,901	\$0	\$2,739	\$965	\$3,704	\$513		4.09		\$69,859
2017	\$64,068	\$0	\$2,800	\$1,032	\$3,832	\$590		4.37	\$68,490	\$82,874
2018	\$69,619	\$0	\$2,800	\$2,362	\$5,162	\$500		4.02		\$69,849
2019	\$76,613	\$0	\$2,800	\$988	\$3,788	\$694		3.65	. ,	\$70,549
2020	\$64,567	\$0	\$4,767	\$5,486	\$10,253	\$0		7.38	\$74,820	\$66,005
2021	\$60,016	\$0	\$4,033	\$5,155	\$9,188	\$0		6.72		\$70,945
2022	\$62,039	\$0	\$4,500	\$2,318	\$6,818	\$1,550	\$8,368	7.25	\$70,407	\$70,319
% CHANGE	E MEMBERS	AVG WEEKLY ATTENDANCE	CHR ED FAITH FORM			TOTAL OVALS	CURR LOCAL EXPENSES	TOTAL OCWM EX	TOTAL PENDITURE	
2017-2022	1.11	-35.90	-32.00	-66.67		0.00	-3.17	77.92	2.80	
2012-2022	-44.17	-35.90	41.67	7 -80.00		0.00	-13.68	182.32	-5.22	





Assoc:	836	Schedule: 0	First Congregat	ional UCC			Boscobel	V	/I 53805	
YEAR	MEMBERS	AVG WEEKLY ATTENDANCE	CHR ED/ FAITH FORM	CONFIRMATION		FESSION	TRANSFER OR REAFFIRM	DEATHS OR TRANS OUT	OTHER LOSSES	NET MEMBS ADDS-REMOVED
2012	38	28	28	(0	0	1	0	0	1
2013	44	28	9	(0	2	6	2	0	6
2014	44	28	9	(0	0	0	0	0	0
2015	38	18	0	(0	0	9	15	0	-6
2016	35	15	0	(0	0	0	3	0	-3
2017	33	10	0	(0	0	0	2	0	-2
2018	25	10	0	(0	0	0	0	8	-8
2019	23	10	0	(0	0	0	1	1	-2
2020	20	8	0	(0	0	0	1	2	-3
2021	18	5	3	(0	0	0	2	0	-2
2022	16	8	0	(0	0	0	1	1	-2
	CURRENT	CAPITAL	-	OT OTHER	TOTAL	OTHER		BASIC SUPP%		PLEDGES AND
YEAR	EXPENSES	PAYMENTS			OCWM	GIFTS				OFFERINGS
2012 2013	\$40,637 \$42,275	\$0 \$0	\$316 \$556	\$285 \$818	\$601 \$1,374	\$59 \$2,148		0.78 1.32		\$31,014 \$32,070
2013	\$42,275 \$42,275	\$0 \$0	\$350 \$281	\$616 \$452	\$733	۶2, 140 \$0		0.66		\$32,070
2014	\$42,275	\$0 \$0	\$350	\$452 \$0	\$755 \$350	\$0 \$0		1.03		\$0 \$0
2016	\$35,053	\$0 \$0	\$350	\$198	\$548	\$0 \$0		1.00		\$0 \$0
2017	\$34,429	\$0 \$0	\$400	\$0	\$400	\$0 \$0		1.16		\$0 \$0
2018	\$33,463	\$0	\$120	\$549	\$669	\$0		0.36		
2019	\$22,235	\$0	\$80	\$6,188	\$6,268	\$1,500		0.36		\$0
2020	\$25,057	\$0	\$180	\$320	\$500	\$0	\$500	0.72		\$20,841
2021	\$35,228	\$0	\$0	\$0	\$0	\$2,100	\$2,100	0.00	\$37,328	\$22,485
2022	\$21,070	\$0	\$0	\$1,085	\$1,085	\$0	\$1,085	0.00	\$22,155	\$0
% CHANGE	E MEMBERS	AVG WEEKLY ATTENDANCE	CHR ED/ FAITH FORM			TOTAL OVALS	CURR LOCAL EXPENSES	TOTAL OCWM EX	TOTAL PENDITURE	
2017-2022	-51.52		0.00	0.00		0.00	-38.80	171.25	-36.39	
2012-2022	-57.89	-71.43	-100.00	-100.00		0.00	-48.15	80.53	-46.35	

ELEVEN YEAR CHURCH PROFILE BASED ON DATA REPORTED IN UCC YEARBOOKS



Assoc:	824	Schedule: 0	Peace United C	Church of Christ			Brillion	v	VI 54110	
YEAR	MEMBERS	AVG WEEKLY ATTENDANCE	CHR ED/ FAITH FORM	CONFIRMATION		NFESSION	TRANSFER OR REAFFIRM	DEATHS OR TRANS OUT	OTHER LOSSES	NET MEMBS ADDS-REMOVED
2012	168	62	44	:	9	0	1	10	0	0
2013	161	67	55		1	4	1	13	0	-7
2014	141	62	41	:	2	0	6	5	23	-20
2015	144	66	37		4	0	1	2	0	3
2016	143	64	39		4	0	1	6	0	-1
2017	127	48	31	:	2	0	0	17	1	-16
2018	112	44	21	:	5	0	0	8	12	-15
2019	117	38	17		6	0	0	1	0	5
2020	106	32	24		0	0	0	11	0	-11
2021	109	25	10	:	3	0	1	1	0	3
2022	106	25	11		0	0	0	3	0	-3
	CURRENT	CAPITAL	-	FOT OTHER	TOTAL	OTHER		BASIC SUPP%		PLEDGES AND
YEAR	EXPENSES	PAYMENTS		ICC GIVING	OCWM	GIFTS			TOTAL EXPEND	OFFERINGS
2012	\$101,118	\$4,867	\$3,700	\$120	\$3,820	\$14,016		3.66		\$78,028
2013	\$119,353	\$19,850	\$3,700	\$723	\$4,423	\$10,624		3.10		\$83,356
2014	\$107,928	\$41,748	\$3,700	\$280	\$3,980	\$0		3.43		\$93,111
2015	\$105,817	\$0	\$3,700	\$410	\$4,110	\$17,887		3.50		\$86,180
2016	\$97,132	\$0	\$3,700	\$1,671	\$5,371	\$8,850		3.81		\$83,942
2017	\$105,357	\$0	\$3,700	\$3,248	\$6,948	\$16,085		3.51		\$71,692
2018	\$93,535	\$0	\$3,700	\$632	\$4,332	\$4,503		3.96		\$59,833
2019	\$83,104	\$44,807	\$3,700 \$3,700	\$660	\$4,360	\$19,106		4.45		\$59,297
2020	\$81,051 \$82,046	\$46,588	\$3,500	\$111 ¢105	\$3,611 \$3,105	\$12,087		4.32		\$61,400 \$62,408
2021	\$82,946	\$0 ¢0	\$3,000 \$3,000	\$105 \$170	\$3,105	\$8,883		3.62 4.97		\$62,498
2022	\$60,357	\$0	\$3,000	\$170	\$3,170	\$6,182	\$9,352	4.97	\$69,709	\$59,887
% CHANGE	E MEMBERS	AVG WEEKLY ATTENDANCE	CHR ED FAITH FORM			TOTAL OVALS	CURR LOCAL EXPENSES	TOTAL OCWM EX	TOTAL PENDITURE	
2017-2022	-16.54	-47.92	-64.52	2 -100.00		-83.33	-42.71	-54.38	-45.71	
2012-2022	-36.90	-59.68	-75.00	-100.00		-70.00	-40.31	-17.02	-43.70	

ELEVEN YEAR CHURCH PROFILE BASED ON DATA REPORTED IN UCC YEARBOOKS



Church#: 860320

Assoc:	836	Schedule: 0	Congregational	UCC			Brodhead	V	/I 53520	
YEAR	MEMBERS	AVG WEEKLY ATTENDANCE	CHR ED/ FAITH FORM	CONFIRMATIO	N CO	NFESSION	TRANSFER OR REAFFIRM	DEATHS OR TRANS OUT	OTHER LOSSES	NET MEMBS ADDS-REMOVED
2012	217	102	38		0	3	0	5	40	-42
2013	214	80	40		7	0	0	6	4	-3
2014	187	78	43		0	5	0	1	31	-27
2015	179	76	43		5	1	0	4	10	-8
2016	174	66	32		0	2	0	5	2	-5
2017	179	67	28		6	2	2	2	3	5
2018	179	65	15		8	0	0	7	1	0
2019	173	60	30		0	3	1	5	5	-6
2020	175	50	12		5	0	0	3	0	2
2021	160	40	7		0	0	0	4	11	-15
2022	142	40	10		4	2	0	1	23	-18
YEAR	CURRENT EXPENSES	CAPITAL PAYMENTS	-	TOT OTHER JCC GIVING	TOTAL OCWM	OTHER GIFTS		BASIC SUPP%	TOTAL EXPEND	PLEDGES AND OFFERINGS
2012	\$104,484	\$19,448	\$11,002	\$1,270	\$12,272	\$1,421		10.53		
2013	\$110,845	\$123,526	\$11,012	\$1,799	\$12,811	\$1,100		9.93	\$248,282	\$117,784
2014	\$111,002	\$12,831	\$7,780	\$9,611	\$17,391	\$291	\$17,682	7.01	\$141,515	\$100,208
2015	\$120,528	\$12,831	\$7,632	\$2,594	\$10,226	\$1,254	\$11,480	6.33	\$144,839	\$130,627
2016	\$114,103	\$7,021	\$6,180	\$2,676	\$8,856	\$335	5 \$9,191	5.42	\$130,315	\$126,097
2017	\$113,969	\$9,357	\$5,358	\$1,627	\$6,985	\$1,225	\$8,210	4.70	\$122,179	\$114,091
2018	\$114,346	\$13,852	\$4,190	\$751	\$4,941	\$1,120		3.66		\$111,482
2019	\$92,687	\$16,557	\$4,200	\$9,963	\$14,163	\$200		4.53		\$106,610
2020	\$80,849	\$11,358	\$2,485	\$1,208	\$3,693	\$475	. ,	3.07		\$92,293
2021	\$88,535	\$11,358	\$3,894	\$2,048	\$5,942	\$1,700	\$7,642	4.40	\$96,177	\$89,905
2022	\$105,342	\$11,358	\$3,035	\$1,804	\$4,839	\$388	\$5,227	2.88	\$110,569	\$85,633
% CHANGE		AVG WEEKLY ATTENDANCE	CHR ED FAITH FORM	ADDITIONS		IOVALS	CURR LOCAL EXPENSES		TOTAL PENDITURE	
2017-2022	-20.67	-40.30	-64.29			380.00	-7.57	-30.72	-9.50	
2012-2022	-34.56	-60.78	-73.68	8 100.00		-46.67	0.82	-60.57	-19.66	





Church#: 860330

Assoc:	832	Schedule: 0	0 Brookfield Congregational Church UCC			Brookfield		WI 53005		
YEAR	MEMBERS	AVG WEEKLY ATTENDANCE	CHR ED/ FAITH FORM	CONFIRMATIO	N COI	NFESSION	TRANSFER OR REAFFIRM	DEATHS OR TRANS OUT	-	NET MEMBS ADDS-REMOVED
2012	327	134	102		0	7	4	ç	59	-57
2013	313	131	80		9	11	3	ç	28	-14
2014	321	135	80	1	1	11	2	8	8	8
2015	306	116	90		0	8	0	3	20	-15
2016	296	109	73	1	1	0	2	6	17	-10
2017	284	102	43		0	0	8	18	2	-12
2018	285	108	26		6	2	6	8	5	1
2019	287	99	40		9	2	1	5	7	0
2020	279	93	36		0	0	6	11	7	-12
2021	270	60	32		0	12	2	6	17	-9
2022	222	60	20		0	3	0	6	45	-48
	CURRENT	CAPITAL	BASIC T	OT OTHER	TOTAL	OTHER	WIDER	BASIC SUPP	6	PLEDGES AND
YEAR	EXPENSES	PAYMENTS	-	CC GIVING	OCWM	GIFTS			L TOTAL EXPEND	OFFERINGS
2012	\$232,800	\$39,000	\$16,400	\$4,300	\$20,700	\$22,596	\$43,296	7.0	4 \$315,096	\$276,423
2013	\$272,900	\$53,616	\$13,800	\$5,936	\$19,736	\$11,936	\$31,672	5.0	6 \$358,188	\$272,815
2014	\$279,660	\$21,730	\$12,000	\$2,359	\$14,359	\$0	\$14,359	4.2	9 \$315,749	\$288,781
2015	\$283,636	\$0	\$12,000	\$5,203	\$17,203	\$0	\$17,203	4.2	3 \$300,839	\$261,344
2016	\$280,125	\$32,332	\$12,000	\$18,409	\$30,409	\$6,312	\$36,721	4.2	8 \$349,178	\$375,575
2017	\$309,814	\$0	\$12,000	\$22,903	\$34,903	\$0	\$34,903	3.8	7 \$344,717	\$262,022
2018	\$303,274	\$0	\$12,000	\$3,052	\$15,052	\$23,025	\$38,077	3.9	6 \$341,351	\$250,608
2019	\$303,380	\$0	\$12,000	\$7,350	\$19,350	\$0	\$19,350	3.9	6 \$322,730	\$303,205
2020	\$303,380	\$0	\$15,000	\$13,169	\$28,169	\$0	\$28,169	4.9	4 \$331,549	\$275,450
2021	\$293,337	\$0	\$17,375	\$3,320	\$20,695	\$22,533	\$43,228	5.9	2 \$336,565	\$263,119
2022	\$293,337	\$0	\$10,000	\$4,716	\$14,716	\$0	\$14,716	3.4	1 \$308,053	\$243,388
% CHANGE	E MEMBERS	AVG WEEKLY ATTENDANCE	CHR ED/ FAITH FORM			TOTAL OVALS	CURR LOCAL EXPENSES	TOTAL OCWM E	TOTAL KPENDITURE	
2017-2022	-21.83	-41.18	-53.49	-62.50		155.00	-5.32	-57.84	-10.64	
2012-2022	-32.11	-55.22	-80.39	-72.73		-25.00	26.00	-28.91	-2.24	



ELEVEN YEAR CHURCH PROFILE BASED ON DATA REPORTED IN UCC YEARBOOKS

Church#: 860340

Assoc:	832	Schedule: 0	Trinity UCC			Brookfield	W	I 53005	
VEAD	MEMBERS	AVG WEEKLY ATTENDANCE	CHR ED/	CONFIRMATION	CONFESSION		DEATHS OR	OTHER	
YEAR	-			CONFIRMATION		REAFFIRM		LOSSES	ADDS-REMOVED
2012	185	73	2	0	0	0	0	0	0
2013	167	70	0	0	6	0	5	19	-18
2014	165	61	0	0	0	2	3	1	-2
2015	142	58	3	0	0	0	5	18	-23
2016	149	61	20	0	0	13	5	1	7
2017	145	69	20	0	0	8	4	8	-4
2018	147	61	21	0	0	1	2	0	-1
2019	98	60	35	0	0	1	9	27	-35
2020	100	60	10	1	0	4	4	0	1
2021	113	54	5	0	0	15	2	0	13
2022	116	50	10	0	0	0	0	0	0
YEAR	CURRENT EXPENSES	CAPITAL PAYMENTS			OTAL OTHER CWM GIFTS		BASIC SUPP% CURR LOCAL	TOTAL EXPEND	PLEDGES AND OFFERINGS

	CORRENT	CAFITAL	DAGIC		IUIAL	OTTE		DASIC SUFF /6		FLEDGES AND
YEAR	EXPENSES	PAYMENTS	SUPPORT	UCC GIVING	OCWM	GIFTS	S MISSION	CURR LOCAL	TOTAL EXPEND	OFFERINGS
2012	\$149,353	\$0	\$12,000	\$385	\$12,385	\$	0 \$12,385	8.03	\$161,738	\$0
2013	\$126,154	\$15,649	\$12,000	\$2,180	\$14,180	\$3,54	0 \$17,720	9.51	\$159,523	\$174,295
2014	\$171,465	\$0	\$8,000	\$11,428	\$19,428	\$7,03	9 \$26,467	4.67	\$197,932	\$165,749
2015	\$163,570	\$60,401	\$2,505	\$6,926	\$9,431	\$4,174	4 \$13,605	1.53	\$237,576	\$185,822
2016	\$163,603	\$15,472	\$2,700	\$6,747	\$9,447	\$4,72	1 \$14,168	1.65	\$193,243	\$155,131
2017	\$174,725	\$15,472	\$2,500	\$5,750	\$8,250	\$7,26	8 \$15,518	1.43	\$190,243	\$182,452
2018	\$156,274	\$3,868	\$3,000	\$9,954	\$12,954	\$11,56	3 \$24,517	1.92	\$180,791	\$159,459
2019	\$148,606	\$0	\$3,000	\$2,508	\$5,508	\$9,00	0 \$14,508	2.02	\$163,114	\$158,300
2020	\$129,354	\$0	\$2,000	\$11,240	\$13,240	\$	0 \$13,240	1.55	\$142,594	\$141,651
2021	\$133,437	\$0	\$500	\$4,000	\$4,500	\$	0 \$4,500	0.37	\$137,937	\$148,500
2022	\$137,416	\$0	\$500	\$4,500	\$5,000	\$2,50	0 \$7,500	0.36	\$144,916	\$143,269
		AVG WEEKLY	CHR E	D/ TOTAL		TOTAL	CURR LOCAL	TOTAL	TOTAL	
% CHANGE	MEMBERS	ATTENDANCE	FAITH FOR	M ADDITIONS	REN	IOVALS	EXPENSES	OCWM EX	PENDITURE	
2017-2022	-20.00	-27.54	-50.0	-100.00		-100.00	-21.35	-39.39	-23.83	
2012-2022	-37.30	-31.51	400.0	0.00		0.00	-7.99	-59.63	-10.40	

ELEVEN YEAR CHURCH PROFILE BASED ON DATA REPORTED IN UCC YEARBOOKS



Assoc:	828	Schedule: 0	Federated Chu	rch UCC/Umc			Bruce		WI 54	819	
YEAR	MEMBERS	AVG WEEKLY ATTENDANCE	CHR ED/ FAITH FORM	CONFIRMATION	CONFESS		TRANSFER OR REAFFIRM	DEATHS OF		OTHER DSSES	NET MEMBS ADDS-REMOVED
2012	20	35	27	C	1	0	0	2	ļ	1	-5
2013	19	40	24	0	1	0	0	()	1	-1
2014	19	40	24	0	1	0	0	()	0	0
2015	19	40	24	0	1	0	0	()	0	0
2016	17	35	0	0)	0	0			0	-1
2017	17	35	0	0)	0	0	()	0	0
2018	17	35	0	0)	0	0	()	0	0
2019	17	35	0	0)	0	0	()	0	0
2020	17	35	0	0)	0	0	()	0	0
2021	17	35	0	0)	0	0	()	0	0
2022	16	7	0	C	1	0	0	()	0	0
¥545	CURRENT	CAPITAL				OTHER		BASIC SUPP		VDEND	PLEDGES AND
YEAR	EXPENSES	PAYMENTS				GIFTS	MISSION				OFFERINGS
2012	\$37,272	\$0	\$800	\$0 \$0	\$800 \$222	\$0		2.1		\$38,072	
2013	\$10,095	\$0	\$800	\$0 \$0	\$800	\$0	\$800	7.9		\$10,895	
2014	\$10,095	\$0	\$800	\$0	\$800	\$0		7.9		\$10,895	\$0
2015	\$10,095	\$0	\$525	\$0	\$525	\$0		5.2		\$10,620	\$0
2016	\$10,095	\$0	\$525	\$71	\$596	\$0		5.2		\$10,691	\$0
2017	\$10,095	\$0	\$400	\$0	\$400	\$0	\$400	3.9		\$10,495	\$0
2018	\$10,095	\$0	\$400	\$0	\$400	\$0		3.9		\$10,495	
2019	\$10,095	\$0	\$0	\$0	\$0	\$0		0.0		\$10,095	
2020	\$10,095	\$0	\$0	\$0	\$0	\$0		0.0		\$10,095	
2021	\$10,095	\$0	\$0	\$0	\$0	\$0		0.0		\$10,095	\$0
2022	\$10,095	\$0	\$0	\$0	\$0	\$0	\$0	0.0	0 :	\$10,095	\$0
% CHANGE	E MEMBERS	AVG WEEKLY ATTENDANCE	CHR ED FAITH FORM		TOTA REMOVALS		CURR LOCAL EXPENSES	TOTAL OCWM E	TOT/ XPENDITUR		
2017-2022	-5.88	-80.00	0.00	0.00	0.0	0	0.00	-100.00	-3.8	81	
2012-2022	-20.00	-80.00	-100.00	0.00	-100.0	0	-72.92	-100.00	-73.4	48	

ELEVEN YEAR CHURCH PROFILE BASED ON DATA REPORTED IN UCC YEARBOOKS



Church#: 860390

Assoc:	832	Schedule: 0	Plymouth Cong	gregational UCC			Burlington	V	/I 53105	
YEAR	MEMBERS	AVG WEEKLY ATTENDANCE	CHR ED/ FAITH FORM	CONFIRMATIO	N CO	NFESSION	TRANSFER OR REAFFIRM	DEATHS OR TRANS OUT	OTHER LOSSES	NET MEMBS ADDS-REMOVED
2012	250	82	60		7	0	2	11	7	-9
2013	256	82	60		0	0	11	5	0	6
2014	274	85	75	1	4	1	7	4	0	18
2015	246	72	60		0	4	2	6	28	-28
2016	254	68	39		8	0	0	0	0	8
2017	257	75	40		0	1	9	7	0	3
2018	266	75	39	1	12	0	1	4	0	9
2019	266	55	11		0	0	2	2	0	0
2020	272	55	11		0	0	6	0	0	6
2021	273	52	7		2	0	0	1	0	1
2022	161	45	8		0	1	0	6	107	-112
YEAR	CURRENT EXPENSES	CAPITAL PAYMENTS	-	TOT OTHER JCC GIVING	TOTAL OCWM	OTHER GIFTS		BASIC SUPP% CURR LOCAL	TOTAL EXPEND	PLEDGES AND OFFERINGS
2012	\$235,310	\$0	\$4,700	\$3,216	\$7,916	\$11,061	\$18,977	2.00	\$254,287	\$173,440
2013	\$219,467	\$0	\$4,700	\$10,246	\$14,946	\$9,849	\$24,795	2.14	\$244,262	\$176,536
2014	\$228,183	\$0	\$4,700	\$9,267	\$13,967	\$8,973	\$22,940	2.06	\$251,123	\$166,537
2015	\$219,160	\$0	\$6,100	\$10,694	\$16,794	\$8,558	\$25,352	2.78	\$244,512	\$169,716
2016	\$225,090	\$18,999	\$7,500	\$29,940	\$37,440	\$7,203	\$44,643	3.33	\$288,732	\$174,714
2017	\$234,000	\$54,000	\$7,500	\$2,902	\$10,402	\$7,000		3.21	\$251,402	
2018	\$241,000	\$79,000	\$7,500	\$11,317	\$18,817	\$7,000		3.11	\$266,817	\$172,000
2019	\$238,000	\$0	\$7,500	\$4,369	\$11,869	\$6,000		3.15		\$178,000
2020	\$220,000	\$0	\$7,500	\$1,940	\$9,440	\$0		3.41	\$229,440	\$186,000
2021	\$207,954	\$0	\$6,250	\$9,980	\$16,230	\$8,100		3.01		\$173,854
2022	\$207,954	\$0	\$6,875	\$5,677	\$12,552	\$14,530	\$27,082	3.31	\$235,036	\$173,983
% CHANGE			CHR ED FAITH FORI	M ADDITIONS		OVALS	CURR LOCAL EXPENSES		TOTAL PENDITURE	
2017-2022	-37.35		-80.0			1514.29	-11.13	20.67	-6.51	
2012-2022	-35.60	-45.12	-86.6	7 -88.89		527.78	-11.63	58.56	-7.57	



ELEVEN YEAR CHURCH PROFILE BASED ON DATA REPORTED IN UCC YEARBOOKS

Church#: 860400

Assoc:	828	Schedule: 0	Cable UCC			Cable	W	I 54821	
YEAR	MEMBERS	AVG WEEKLY ATTENDANCE	CHR ED/ FAITH FORM	CONFIRMATION	CONFESSION	TRANSFER OR REAFFIRM	DEATHS OR TRANS OUT	OTHER LOSSES	NET MEMBS ADDS-REMOVED
2012	140	60	30	0	0	3	3	0	0
2013	141	55	30	0	0	2	1	0	1
2014	138	55	22	0	0	0	3	0	-3
2015	139	53	32	0	0	3	2	0	1
2016	145	60	43	0	8	0	2	0	6
2017	151	48	36	6	0	3	3	0	6
2018	153	49	40	0	0	4	2	0	2
2019	159	64	35	4	0	2	0	0	6
2020	157	30	20	0	0	0	2	0	-2
2021	160	47	32	0	0	7	4	0	3
2022	175	54	20	6	0	11	2	0	15
YEAR	CURRENT EXPENSES	CAPITAL PAYMENTS			OTAL OTHER CWM GIFTS		BASIC SUPP% CURR LOCAL	TOTAL EXPEND	PLEDGES AND OFFERINGS

YEAR	EXPENSES	PAYMENTS	SUPPORT	UCC GIVING	OCWM	GIFTS	S MISSION	CURR I OCAI	TOTAL EXPEND	OFFERINGS
2012	\$105,198	\$14,883	\$15,759		\$16,506	\$65		14.98		\$93,470
2013	\$105,371	\$15,891	\$16,000	\$592	\$16,592	\$1,34	8 \$17,940	15.18	\$139,202	\$92,660
2014	\$105,371	\$0	\$12,667	\$754	\$13,421	\$	0 \$13,421	12.02	\$118,792	\$91,067
2015	\$122,132	\$0	\$6,000	\$1,060	\$7,060	\$	0 \$7,060	4.91	\$129,192	\$91,882
2016	\$124,142	\$0	\$6,400	\$2,700	\$9,100	\$4,48	8 \$13,588	5.16	\$137,730	\$99,251
2017	\$128,380	\$0	\$6,533	\$1,999	\$8,532	\$	0 \$8,532	5.09	\$136,912	\$103,245
2018	\$129,952	\$0	\$4,003	\$806	\$4,809	\$	0 \$4,809	3.08	\$134,761	\$101,764
2019	\$132,634	\$0	\$4,000	\$3,546	\$7,546	\$14,41	2 \$21,958	3.02	\$154,592	\$99,405
2020	\$137,396	\$0	\$4,081	\$1,024	\$5,105	\$68	6 \$5,791	2.97	\$143,187	\$93,767
2021	\$134,304	\$0	\$4,136	\$4,759	\$8,895	\$	0 \$8,895	3.08	\$143,199	\$97,596
2022	\$142,564	\$0	\$2,000	\$924	\$2,924	\$6,32	2 \$9,246	1.40	\$151,810	\$102,337
		AVG WEEKLY	CHR E	D/ TOTAL		TOTAL	CURR LOCAL	TOTAL	TOTAL	
% CHANGE	MEMBERS	ATTENDANCE	FAITH FOR	M ADDITIONS	REM	IOVALS	EXPENSES	OCWM EX	PENDITURE	
2017-2022	15.89	12.50	-44.4	44 88.89		-33.33	11.05	-65.73	10.88	
2012-2022	25.00	-10.00	-33.3	33 466.67		-33.33	35.52	-82.29	10.62	

ELEVEN YEAR CHURCH PROFILE BASED ON DATA REPORTED IN UCC YEARBOOKS



\$19,930

Church#: 860420

Assoc:	824	Schedule: 0	Saint John's	UCC			Cecil	W	/I 54111	
YEAR	MEMBERS	AVG WEEKLY ATTENDANCE	CHR ED/ FAITH FORM		N CON	FESSION	TRANSFER OR REAFFIRM	DEATHS OR TRANS OUT	OTHER LOSSES	NET MEMBS ADDS-REMOVED
2012	78	36	6		0	0	0	0	0	0
2013	78	36	6		0	0	0	0	0	0
2014	40	20	0		1	0	0	1	38	-38
2015	30	20	0		0	0	0	2	8	-10
2016	30	20	0		0	0	0	0	0	0
2017	30	19	0		2	0	0	2	0	0
2018	28	14	0		0	0	0	2	0	-2
2019	29	12	0		0	0	2	1	0	1
2020	29	12	0		0	0	0	0	0	0
2021	28	12	0		0	0	0	1	0	-1
2022	27	12	0		0	0	0	1	0	-1
	CURRENT	CAPITAL	BASIC	TOT OTHER	TOTAL	OTHER		BASIC SUPP%		PLEDGES AND
YEAR	EXPENSES	PAYMENTS	SUPPORT	UCC GIVING	OCWM	GIFTS	MISSION		TOTAL EXPEND	OFFERINGS
2012	\$52,485	\$0	\$1,500	\$153	\$1,653	\$0 \$0		2.86		\$0
2013	\$52,485	\$0	\$1,200	\$0	\$1,200	\$0		2.29	. ,	\$0
2014	\$31,116	\$0	\$1,200	\$0 \$0	\$1,200	\$100		3.86		\$29,994
2015	\$36,540	\$0 ©0	\$400	\$0	\$400	\$0 \$0		1.09		\$26,912
2016	\$34,554	\$0	\$400	\$512	\$912 \$900	\$0 \$0		1.16		\$28,702
2017	\$31,331	\$0	\$300	\$0	\$300	\$0 \$0		0.96		\$26,193
2018	\$32,261	\$0	\$300	\$0	\$300	\$0		0.93	\$32,561	\$32,158
2019	\$16,966	\$0	\$300	\$0	\$300	\$0		1.77	\$17,266	\$25,722
2020	\$14,591	\$0	\$2,300	\$178	\$2,478	\$0		15.76		\$25,522
2021	\$37,110	\$0	\$0	\$0	\$0	\$0	\$0	0.00	\$37,110	\$21,884

2022	\$23,139	\$0	\$300	\$0	\$300	\$0 \$300		1.30 \$2	23,439
% CHANGE	MEMBERS	AVG WEEKLY ATTENDANCE	CHR ED/ FAITH FORM	TOTAL ADDITIONS	TOTAL REMOVALS	CURR LOCAL EXPENSES	TOTAL OCWM	TOTAL EXPENDITURE	
2017-2022	-10.00	-36.84	0.00	-100.00	-50.00	-26.15	0.00	-25.90)
2012-2022	-65.38	-66.67	-100.00	0.00	0.00	-55.91	-81.85	-56.71	

ELEVEN YEAR CHURCH PROFILE BASED ON DATA REPORTED IN UCC YEARBOOKS



Assoc:	824	Schedule: 0	Ebenezer UCC				Chilton	V	VI 53014	
YEAR	MEMBERS	AVG WEEKLY ATTENDANCE	CHR ED/ FAITH FORM	CONFIRMATIO	N CO	NFESSION	TRANSFER OR REAFFIRM	DEATHS OR TRANS OUT	OTHER LOSSES	NET MEMBS ADDS-REMOVED
2012	211	60	18		0	3	0	4	0	-1
2013	142	69	32		0	0	1	13	57	-69
2014	178	77	28		3	0	0	9	0	-6
2015	151	74	28		0	3	0	7	0	-4
2016	160	78	31		4	0	5	8	0	1
2017	166	80	48		0	0	9	3	0	6
2018	165	68	26		6	0	0	7	0	-1
2019	165	69	40		4	0	0	4	0	0
2020	165	25	19		3	0	3	2	0	4
2021	169	30	33		9	0	0	5	0	4
2022	169	45	36		5	0	0	5	0	0
	CURRENT	CAPITAL	-	TOT OTHER	TOTAL	OTHER		BASIC SUPP%		PLEDGES AND
YEAR	EXPENSES	PAYMENTS			OCWM	GIFTS			TOTAL EXPEND	OFFERINGS
2012	\$120,116	\$0	\$6,693	\$76	\$6,769	\$(5.57		
2013	\$92,490	\$0	\$6,321	\$0	\$6,321	\$1,000		6.83		\$110,797
2014	\$81,069	\$0 ©0	\$0	\$232	\$232	\$(0.00		\$135,810
2015	\$96,607	\$0 ©0	\$12,287	\$0 \$0	\$12,287	\$1,400		12.72		\$99,754
2016	\$120,844	\$0 ©0	\$0	\$0 \$0	\$0 ¢7 440	\$(0.00		\$104,847
2017 2018	\$118,960 \$157,620	\$0 ¢0	\$7,449 \$4,256	\$0 \$2.004	\$7,449 \$6,250	\$300		6.26 2.70		\$101,875 \$105,708
2018	\$157,630 \$102,756	\$0 \$0	\$4,256 \$4,061	\$2,094 \$498	\$6,350 \$4,550	\$0 \$0		3.95		\$105,798 \$94,159
2019	\$102,750	\$0 \$0	\$4,001 \$0	\$498 \$275	\$4,559 \$275	\$0		0.00		\$94,139 \$96,234
2020	\$95,590 \$102,911	\$0 \$0	\$0 \$6,230	\$275 \$399	\$6,629	\$977		6.05		\$90,234 \$86,558
2021	\$109,638	\$0 \$0	\$1,182	\$1,422	\$2,604	\$977 \$(1.08		
ZUZZ	φ103,000		. ,		Ψ2,004					ψ07,27 4
% CHANGE	E MEMBERS	AVG WEEKLY ATTENDANCE	CHR ED FAITH FORM		REM	TOTAL IOVALS	CURR LOCAL EXPENSES	TOTAL OCWM EX	TOTAL PENDITURE	
2017-2022	1.81	-43.75	-25.00			66.67	-7.84	-65.04	-11.42	
2012-2022	-19.91	-25.00	100.00	0 66.67		25.00	-8.72	-61.53	-11.54	

ELEVEN YEAR CHURCH PROFILE BASED ON DATA REPORTED IN UCC YEARBOOKS



Assoc:	824	Schedule: 0	Saint James U	cc			Newton	V	/I 53063	
YEAR	MEMBERS	AVG WEEKLY ATTENDANCE	CHR ED/ FAITH FORM	CONFIRMATIO	N COI	NFESSION	TRANSFER OR REAFFIRM	DEATHS OR TRANS OUT	OTHER LOSSES	NET MEMBS ADDS-REMOVED
2012	196	81	43		3	0	9	2	0	10
2013	202	86	47		3	0	4	1	0	6
2014	201	71	44		2	0	0	3	0	-1
2015	207	72	39		6	3	0	3	0	6
2016	198	68	29		5	0	0	2	0	3
2017	200	64	38		4	0	1	3	0	2
2018	190	65	25		0	0	0	4	6	-10
2019	184	65	20		2	0	0	8	0	-6
2020	178	45	32		4	0	0	10	0	-6
2021	182	45	18		1	1	1	5	0	-2
2022	171	46	30		2	0	0	3	10	-11
YEAR	CURRENT EXPENSES	CAPITAL PAYMENTS		OT OTHER	TOTAL OCWM			BASIC SUPP%	TOTAL EXPEND	PLEDGES AND OFFERINGS
2012	\$81,970	\$0	\$5,855	\$1,979	\$7,834	\$350		7.14	\$90,154	\$66,946
2013	\$81,970	\$0	\$5,791	\$1,718	\$7,509	\$91		7.06		\$69,252
2014	\$77,512	\$0	\$5,479	\$2,064	\$7,543	\$9,495		7.07		\$71,022
2015	\$75,943	\$0	\$6,070	\$2,003	\$8,073	\$35,000	\$43,073	7.99	\$119,016	\$68,889
2016	\$108,475	\$0	\$6,027	\$5,394	\$11,421	\$0	\$11,421	5.56	\$119,896	\$78,941
2017	\$81,940	\$0	\$6,471	\$12,524	\$18,995	\$7,400	\$26,395	7.90	\$108,335	\$75,824
2018	\$145,900	\$0	\$7,272	\$2,146	\$9,418	\$0	\$9,418	4.98	\$155,318	\$0
2019	\$98,049	\$0	\$6,115	\$3,664	\$9,779	\$0		6.24	\$107,828	\$65,619
2020	\$98,049	\$0	\$3,664	\$11,263	\$14,927	\$0		3.74	\$112,976	\$61,119
2021	\$83,756	\$0	\$7,335	\$14,479	\$21,814	\$3,388		8.76		\$75,750
2022	\$60,127	\$6,698	\$6,437	\$13,309	\$19,746	\$0	\$19,746	10.71	\$79,873	\$81,667
% CHANGE	E MEMBERS	AVG WEEKLY ATTENDANCE	CHR ED FAITH FORM			TOTAL OVALS	CURR LOCAL EXPENSES	TOTAL OCWM EX	TOTAL PENDITURE	
2017-2022	-14.50		-21.05			333.33	-26.62	3.95	-26.27	
2012-2022	-12.76	-43.21	-30.23	-83.33		550.00	-26.65	152.06	-11.40	



ELEVEN YEAR CHURCH PROFILE BASED ON DATA REPORTED IN UCC YEARBOOKS

Assoc:	824	Schedule: 0	St. Mark's UCC				Cleveland	١	VI 53015	
YEAR	MEMBERS	AVG WEEKLY ATTENDANCE	CHR ED/ FAITH FORM	CONFIRMATIO	N CO	NFESSION	TRANSFER OR REAFFIRM	DEATHS OR TRANS OUT	OTHER LOSSES	NET MEMBS ADDS-REMOVED
2012	169	74	42		1	0	2	7	4	-8
2013	171	73	63		2	0	5	4	1	2
2014	165	73	62		0	0	0	6	0	-6
2015	170	70	59		7	0	3	5	0	5
2016	170	65	49		2	0	2	4	0	0
2017	167	60	48		2	0	0	5	0	-3
2018	167	60	48		0	0	0	0	0	0
2019	167	62	40		2	0	3	5	0	0
2020	161	62	40		2	0	0	10	0	-8
2021	162	50	41		6	0	2	1	0	7
2022	166	51	46		4	0	1	3	0	2
	CURRENT	CAPITAL	BASIC T	OT OTHER	TOTAL	OTHER	WIDER	BASIC SUPP%	,	PLEDGES AND
YEAR	EXPENSES	PAYMENTS		CC GIVING	OCWM	GIFTS			TOTAL EXPEND	
2012	\$80,808	\$0	\$5,487	\$1,313	\$6,800	\$0		6.79	9 \$87,608	\$70,243
2013	\$80,808	\$0	\$5,453	\$2,052	\$7,505	\$0	\$7,505	6.7	5 \$88,313	\$0
2014	\$114,928	\$0	\$5,452	\$1,830	\$7,282	\$250	\$7,532	4.74	\$122,460	\$72,721
2015	\$90,630	\$0	\$5,504	\$1,990	\$7,494	\$0	\$7,494	6.07	7 \$98,124	\$64,298
2016	\$87,987	\$51,720	\$5,633	\$2,210	\$7,843	\$0	\$7,843	6.40) \$147,550	\$63,784
2017	\$71,237	\$0	\$5,686	\$2,042	\$7,728	\$3,235	\$10,963	7.98	8 \$82,200	\$64,082
2018	\$71,237	\$0	\$5,738	\$1,783	\$7,521	\$0	\$7,521	8.0	5 \$78,758	\$0
2019	\$72,451	\$5,580	\$5,911	\$3,325	\$9,236	\$545	\$9,781	8.16	\$ \$82,232	\$73,108
2020	\$32,771	\$6,770	\$5,800	\$1,783	\$7,583	\$806	\$8,389	17.70) \$41,160	\$71,071
2021	\$95,168	\$8,879	\$5,800	\$9,558	\$15,358	\$0	\$15,358	6.09	9 \$110,526	\$76,297
2022	\$95,168	\$6,180	\$5,910	\$10,492	\$16,402	\$0	\$16,402	6.2	1 \$111,570	\$73,174
% CHANGE	E MEMBERS	AVG WEEKLY ATTENDANCE	CHR ED/ FAITH FORM		REM	TOTAL IOVALS	CURR LOCAL EXPENSES	TOTAL OCWM EX	TOTAL PENDITURE	
2017-2022	-0.60	-15.00	-4.17	150.00		-40.00	33.59	112.24	35.73	
2012-2022	-1.78	-31.08	9.52	66.67		-72.73	17.77	141.21	27.35	





Assoc:	824	Schedule: 0	Christ Congreg	ational UCC			Clintonville	V	/I 54929	
YEAR	MEMBERS	AVG WEEKLY ATTENDANCE	CHR ED/ FAITH FORM	CONFIRMATIO	N COI	NFESSION	TRANSFER OR REAFFIRM	DEATHS OR TRANS OUT	OTHER LOSSES	NET MEMBS ADDS-REMOVED
2012	68	25	0		0	0	0	1	0	-1
2013	68	25	0		0	0	0	0	0	0
2014	68	25	0		0	0	0	0	0	0
2015	68	32	8		6	0	0	6	0	0
2016	75	35	8		0	4	1	5	0	0
2017	75	35	8		0	0	0	0	0	0
2018	65	35	10		0	4	1	1	9	-5
2019	66	35	11		0	0	0	0	4	-4
2020	71	12	17		0	7	0	1	1	5
2021	73	25	20		0	2	2	1	1	2
2022	87	30	11	1	2	4	0	0	2	14
YEAR	CURRENT EXPENSES	CAPITAL PAYMENTS	-	TOT OTHER	TOTAL OCWM	OTHER GIFTS		BASIC SUPP% CURR LOCAL	TOTAL EXPEND	PLEDGES AND OFFERINGS
2012	\$87,534	\$0	\$4,409	\$1,158	\$5,567	\$0	\$5,567	5.04	\$93,101	\$43,700
2013	\$87,534	\$0	\$4,439	\$872	\$5,311	\$0	\$5,311	5.07	\$92,845	\$0
2014	\$87,534	\$0	\$4,513	\$999	\$5,512	\$0	\$5,512	5.16	\$93,046	\$0
2015	\$87,534	\$0	\$4,771	\$4,757	\$9,528	\$0	\$9,528	5.45	\$97,062	\$0
2016	\$119,335	\$0	\$5,376	\$9,032	\$14,408	\$0	\$14,408	4.50	\$133,743	\$40,426
2017	\$119,335	\$0	\$5,726	\$969	\$6,695	\$0	\$6,695	4.80	\$126,030	\$0
2018	\$121,927	\$0	\$5,455	\$2,098	\$7,553	\$320	\$7,873	4.47	\$129,800	\$41,425
2019	\$113,391	\$0	\$5,988	\$1,097	\$7,085	\$353		5.28	\$120,829	\$48,869
2020	\$113,391	\$0	\$6,721	\$1,077	\$7,798	\$0		5.93	\$121,189	\$57,140
2021	\$109,548	\$0	\$6,666	\$557	\$7,223	\$5,235		6.09	\$122,006	\$46,531
2022	\$109,548	\$0	\$6,524	\$8,181	\$14,705	\$4,140	\$18,845	5.96	\$128,393	\$50,289
% CHANGE	E MEMBERS	AVG WEEKLY ATTENDANCE	CHR ED FAITH FORM			TOTAL OVALS	CURR LOCAL EXPENSES	TOTAL OCWM EXI	TOTAL PENDITURE	
2017-2022	16.00		37.50			0.00	-8.20	119.64	1.87	
2012-2022	27.94	20.00	0.00	0.00		100.00	25.15	164.15	37.91	

ELEVEN YEAR CHURCH PROFILE BASED ON DATA REPORTED IN UCC YEARBOOKS



Assoc:	828	Schedule: 0	Hope United Ch	nurch of Christ			Cochrane		WI	54622	
YEAR	MEMBERS	AVG WEEKLY ATTENDANCE	CHR ED/ FAITH FORM	CONFIRMATION	N CON	FESSION	TRANSFER OR REAFFIRM	DEATHS OF TRANS OUT		OTHER LOSSES	NET MEMBS ADDS-REMOVED
2012	48	22	14		1	0	1	3	3	0	-1
2013	48	22	14		0	0	0	()	0	0
2014	51	25	18	:	2	0	3	2	2	0	3
2015	60	25	23		4	5	1	1		0	9
2016	64	25	25		0	0	6	2	2	0	4
2017	69	27	21		0	4	0	()	0	4
2018	69	31	27		0	0	5	3	3	2	0
2019	59	24	28		0	1	0	2	2	7	-8
2020	56	5	19	:	2	0	0	1		4	-3
2021	55	22	23		0	0	0	1		0	-1
2022	54	22	33		0	0	0	1		0	-1
	CURRENT	CAPITAL	-	OT OTHER	TOTAL	OTHEF		BASIC SUPP			PLEDGES AND
YEAR	EXPENSES	PAYMENTS		CC GIVING	OCWM	GIFTS		CURR LOCA			OFFERINGS
2012	\$31,207	\$0	\$0	\$0	\$0	\$0		0.0		\$31,207	\$24,334
2013	\$31,207	\$0	\$100	\$77	\$177	\$0) \$177	0.3	2	\$31,384	\$0
2014	\$33,358	\$0	\$100	\$88	\$188	\$0) \$188	0.3	0	\$33,546	\$23,736
2015	\$31,510	\$0	\$0	\$0	\$0	\$0	0 \$0	0.0	0	\$31,510	\$24,200
2016	\$29,932	\$2,252	\$0	\$731	\$731	\$1,200) \$1,931	0.0	0	\$34,115	\$30,450
2017	\$38,910	\$0	\$100	\$164	\$264	\$1,559	9 \$1,823	0.2	6	\$40,733	\$34,721
2018	\$40,720	\$0	\$100	\$381	\$481	\$1,700) \$2,181	0.2	5	\$42,901	\$38,431
2019	\$41,627	\$0	\$100	\$677	\$777	\$0) \$777	0.2	4	\$42,404	\$34,728
2020	\$33,808	\$0	\$200	\$511	\$711	\$0) \$711	0.5	9	\$34,519	\$20,644
2021	\$15,972	\$36,455	\$0	\$514	\$514	\$0) \$514	0.0	0	\$16,486	\$26,272
2022	\$32,909	\$0	\$235	\$0	\$235	\$0) \$235	0.7	1	\$33,144	\$27,255
% CHANGE	E MEMBERS	AVG WEEKLY ATTENDANCE	CHR ED/ FAITH FORM			TOTAL DVALS	CURR LOCAL EXPENSES	TOTAL OCWM E	T XPENDI	OTAL TURE	
2017-2022	-21.74	-18.52	57.14	-100.00		0.00	-15.42	-10.98	-	18.63	
2012-2022	12.50	0.00	135.71	-100.00		-66.67	5.45	0.00		6.21	

ELEVEN YEAR CHURCH PROFILE BASED ON DATA REPORTED IN UCC YEARBOOKS



Church#: 860500

Assoc:	828	Schedule: 0	First United Ch	urch of Christ			Colby	V	/I 54421	
YEAR	MEMBERS	AVG WEEKLY ATTENDANCE	CHR ED/ FAITH FORM	CONFIRMATION	N COI	NFESSION	TRANSFER OR REAFFIRM	DEATHS OR TRANS OUT	OTHER LOSSES	NET MEMBS ADDS-REMOVED
2012	139	52	28	(0	0	0	5	0	-5
2013	133	42	23		1	4	0	7	4	-6
2014	103	52	21		1	0	0	1	30	-30
2015	101	50	10	:	3	0	3	5	0	1
2016	98	43	16	;	3	0	0	6	0	-3
2017	96	40	18	;	3	0	0	5	0	-2
2018	90	35	25		1	0	0	1	6	-6
2019	90	25	20		1	0	0	1	0	0
2020	98	25	14	4	4	0	0	5	0	-1
2021	96	25	22		1	0	0	3	0	-2
2022	111	40	27	:	3	0	17	5	0	15
YEAR	CURRENT EXPENSES	CAPITAL PAYMENTS	-	TOT OTHER JCC GIVING	TOTAL OCWM	OTHER GIFTS		BASIC SUPP%	TOTAL EXPEND	PLEDGES AND OFFERINGS
2012	\$33,601	\$1,500	\$1,000	\$1,165	\$2,165	\$1,308		2.98		\$61,155
2013	\$61,400	\$0	\$1,200	\$1,436	\$2,636	\$0		1.95		\$61,079
2014	\$43,203	\$19,353	\$1,200	\$770	\$1,970	\$0	\$1,970	2.78	\$64,526	\$0
2015	\$65,361	\$18,600	\$1,200	\$991	\$2,191	\$1,414	\$3,605	1.84	\$87,566	\$52,023
2016	\$58,000	\$1,550	\$1,200	\$1,299	\$2,499	\$1,800	\$4,299	2.07	\$63,849	\$48,000
2017	\$56,175	\$4,865	\$1,200	\$1,189	\$2,389	\$0	\$2,389	2.14	\$58,564	\$84,405
2018	\$57,000	\$0	\$1,200	\$4,120	\$5,320	\$1,000	\$6,320	2.11	\$63,320	\$52,000
2019	\$52,000	\$0	\$1,400	\$986	\$2,386	\$0	\$2,386	2.69	\$54,386	\$55,000
2020	\$53,191	\$0	\$1,400	\$2,385	\$3,785	\$1,405	\$5,190	2.63	\$58,381	\$60,583
2021	\$54,234	\$0	\$1,400	\$1,615	\$3,015	\$0	\$3,015	2.58	\$57,249	\$61,215
2022	\$71,262	\$0	\$1,400	\$2,615	\$4,015	\$0	\$4,015	1.96	\$75,277	\$72,450
% CHANGE			CHR ED FAITH FORM	ADDITIONS		OVALS	CURR LOCAL EXPENSES		TOTAL PENDITURE	
2017-2022	15.63		50.00			0.00	26.86	68.06	28.54	
2012-2022	-20.14	-23.08	-3.57	7 0.00		0.00	112.08	85.45	95.15	





Church#: 860510

Assoc:	836	Schedule: 0	Olivet Congreg	ational UCC			Columbus	V	/I 53925	
YEAR	MEMBERS	AVG WEEKLY ATTENDANCE	CHR ED/ FAITH FORM	CONFIRMATIO	N CO	NFESSION	TRANSFER OR REAFFIRM	DEATHS OR TRANS OUT	OTHER LOSSES	NET MEMBS ADDS-REMOVED
2012	354	81	36		7	0	7	1	2	11
2013	367	78	40		4	0	1	13	0	-8
2014	360	73	37		2	0	1	10	0	-7
2015	164	72	32		8	0	2	7	199	-196
2016	164	59	27		5	0	2	7	0	0
2017	163	61	19		3	0	0	4	0	-1
2018	166	58	21		4	4	0	5	0	3
2019	162	54	24		0	0	0	4	0	-4
2020	160	54	21		1	0	0	3	0	-2
2021	155	35	6		5	0	1	11	0	-5
2022	164	42	16		5	0	6	2	0	9
YEAR	CURRENT EXPENSES	CAPITAL PAYMENTS	-	TOT OTHER JCC GIVING	TOTAL OCWM	OTHER GIFTS		BASIC SUPP%	TOTAL EXPEND	PLEDGES AND OFFERINGS
2012	\$145,119	\$0	\$5,619	\$3,659	\$9,278	\$1,561	\$10,839	3.87		\$130,822
2013	\$185,039	\$0	\$5,833	\$3,033	\$8,866	\$512		3.15		\$129,749
2014	\$160,573	\$0	\$6,000	\$7,586	\$13,586	\$2,339		3.74		\$134,144
2015	\$138,582	\$0	\$6,500	\$11,186	\$17,686	\$529	\$18,215	4.69	\$156,797	\$112,277
2016	\$131,380	\$0	\$6,000	\$2,541	\$8,541	\$1,645	\$10,186	4.57	\$141,566	\$100,417
2017	\$131,380	\$0	\$6,500	\$1,797	\$8,297	\$0	\$8,297	4.95	\$139,677	\$101,830
2018	\$138,824	\$0	\$4,000	\$2,174	\$6,174	\$0	\$6,174	2.88	\$144,998	\$88,768
2019	\$138,824	\$0	\$7,500	\$3,024	\$10,524	\$0	\$10,524	5.40	\$149,348	\$101,841
2020	\$157,765	\$0	\$4,500	\$806	\$5,306	\$1,929		2.85		\$83,550
2021	\$155,375	\$0	\$4,000	\$100	\$4,100	\$1,049	\$5,149	2.57	\$160,524	\$73,899
2022	\$161,518	\$0	\$0	\$0	\$0	\$2,105	\$2,105	0.00	\$163,623	\$73,499
% CHANGE		AVG WEEKLY ATTENDANCE	CHR ED FAITH FORM	ADDITIONS	REM	IOVALS	CURR LOCAL EXPENSES	TOTAL OCWM EX	TOTAL PENDITURE	
2017-2022	0.61	-31.15	-15.79			-50.00	22.94	-100.00	17.14	
2012-2022	-53.67	-48.15	-55.56	6 -21.43		-33.33	11.30	-100.00	4.91	

ELEVEN YEAR CHURCH PROFILE BASED ON DATA REPORTED IN UCC YEARBOOKS




Assoc:	828	Schedule: 0	Congregationa	IUCC			Conrath		WI	54731	
YEAR	MEMBERS	AVG WEEKLY ATTENDANCE	CHR ED/ FAITH FORM	CONFIRMATIO	N CON	NFESSION	TRANSFER OR REAFFIRM	DEATHS O TRANS OU		OTHER LOSSES	NET MEMBS ADDS-REMOVED
2012	13	11	0		1	0	0		0	0	1
2013	12	10	2		0	0	0		1	0	-1
2014	12	10	2		0	0	0		0	0	0
2015	12	10	2		0	0	0		0	0	0
2016	20	11	0		0	0	0		1	0	-1
2017	22	15	0		0	0	2		0	0	2
2018	17	16	0		0	0	0		0	5	-5
2019	13	14	0		0	0	0		4	0	-4
2020	9	10	0		0	0	0		4	0	-4
2021	7	9	0		0	0	0		2	0	-2
2022	7	8	0		0	0	0		1	0	-1
YEAR	CURRENT EXPENSES	CAPITAL PAYMENTS	-	TOT OTHER JCC GIVING	TOTAL OCWM	OTHER GIFTS		BASIC SUPP		OTAL EXPEND	PLEDGES AND OFFERINGS
2012	\$8,704	\$0	\$3,677	\$2,450	\$6,127	\$0		42.		\$14,831	\$19,685
2013	\$7,408	\$0	\$3,750	\$1,530	\$5,280	\$812		50.		\$13,500	\$18,572
2014	\$7,408	\$0	\$3,825	\$1,005	\$4,830	\$0		51.	.63	\$12,238	\$0
2015	\$7,408	\$0	\$3,900	\$1,075	\$4,975	\$0		52.	.65	\$12,383	\$0
2016	\$11,041	\$0	\$4,000	\$1,598	\$5,598	\$277	\$5,875	36.	.23	\$16,916	\$0
2017	\$11,163	\$0	\$4,200	\$1,150	\$5,350	\$2,271	\$7,621	37.	.62	\$18,784	\$1,251
2018	\$10,681	\$0	\$4,500	\$2,663	\$7,163	\$2,729	9 \$9,892	42.	.13	\$20,573	\$0
2019	\$11,880	\$0	\$4,500	\$2,480	\$6,980	\$1,722	2 \$8,702	37.	.88	\$20,582	\$0
2020	\$12,467	\$0	\$10,225	\$3,048	\$13,273	\$900	\$14,173	82.	.02	\$26,640	\$0
2021	\$18,059	\$0	\$2,550	\$1,550	\$4,100	\$326	\$4,426	14.	.12	\$22,485	\$0
2022	\$2,415	\$0	\$4,500	\$3,895	\$8,395	\$1,793	\$\$10,188	186.	.34	\$12,603	\$0
% CHANGE	E MEMBERS	AVG WEEKLY ATTENDANCE	CHR ED FAITH FORM			TOTAL OVALS	CURR LOCAL EXPENSES	TOTAL OCWM B	EXPE	TOTAL ENDITURE	
2017-2022	-68.18	-46.67	0.0	0 -100.00		0.00	-78.37	56.92		-32.91	
2012-2022	-46.15	-27.27	0.0	0 -100.00		0.00	-72.25	37.02		-15.02	

ELEVEN YEAR CHURCH PROFILE BASED ON DATA REPORTED IN UCC YEARBOOKS



Assoc:	824	Schedule: 0	Zion United Ch	urch of Christ			Dale	V	VI 54931	
YEAR	MEMBERS	AVG WEEKLY ATTENDANCE	CHR ED/ FAITH FORM	CONFIRMATIO	N CON	FESSION	TRANSFER OR REAFFIRM	DEATHS OR TRANS OUT	OTHER LOSSES	NET MEMBS ADDS-REMOVED
2012	81	40	20		0	2	0	1	28	-27
2013	79	35	15		4	0	0	6	0	-2
2014	75	35	30		0	0	0	4	0	-4
2015	40	30	37		0	0	0	5	15	-20
2016	40	30	37		0	0	0	0	0	0
2017	40	30	37		0	0	0	0	0	0
2018	38	27	35		0	0	0	2	0	-2
2019	38	27	35		0	0	0	0	0	0
2020	38	27	35		0	0	0	0	0	0
2021	38	27	35		0	0	0	0	0	0
2022	38	27	35		0	0	0	0	0	0
VEAD	CURRENT	CAPITAL	-		TOTAL	OTHER		BASIC SUPP%		PLEDGES AND
YEAR 2012	EXPENSES	PAYMENTS		JCC GIVING \$0	OCWM	GIFTS			TOTAL EXPEND	OFFERINGS
2012	\$65,376	\$0 ¢0	\$1,000 \$1,000	\$0 \$0	\$1,000 \$1,000	\$C		1.53		\$52,612 \$47,516
	\$69,088 \$65,078	\$0 ¢0	\$1,000 \$1,000	\$0 \$0	\$1,000 \$1,000	\$C		1.45		\$47,516 \$45,244
2014 2015	\$65,078 \$65,718	\$0 \$0	\$1,000 \$1,000	\$0 \$0	\$1,000 \$1,000	\$C \$C		1.54 1.52		\$45,244 \$55,214
2013	\$65,718	\$0 \$0	\$1,000 \$1,000	\$0 \$160	\$1,000 \$1,160	ېر \$(1.52		\$33,214 \$0
2010	\$65,718	\$0 \$0	\$1,000	\$108	\$358	ېر \$(0.38		\$0 \$0
2018	\$65,844	\$0 \$0	\$1,000	\$650	\$1,650	\$0		1.52		\$36,000
2010	\$65,844	\$0 \$0	\$900	\$289	\$1,189	\$C		1.37		\$0 \$0
2020	\$65,844	\$0 \$0	\$950	\$0	\$950	\$0		1.44		\$0
2021	\$65,844	\$0	\$3,200	\$0	\$3,200	\$0		4.86		\$0
2022	\$65,844	\$0	\$1,600	\$0	\$1,600	\$0		2.43		\$0
% CHANGE	E MEMBERS	AVG WEEKLY ATTENDANCE	CHR ED FAITH FORM			TOTAL OVALS	CURR LOCAL EXPENSES	TOTAL OCWM EX	TOTAL PENDITURE	
2017-2022	-5.00		-5.4			0.00	0.19	346.93	2.07	
2012-2022	-53.09	-32.50	75.00	0 -100.00	-	100.00	0.72	60.00	1.61	





Church#: 860550

Assoc:	836	Schedule: 0	Immanuel UC0	C			Dane	,	VI 53529	
YEAR	MEMBERS	AVG WEEKLY ATTENDANCE	CHR ED/ FAITH FORM	CONFIRMATION	I CONFESSI		TRANSFER OR REAFFIRM	DEATHS OR TRANS OUT	OTHER LOSSES	NET MEMBS ADDS-REMOVED
2012	68	28	11	()	0	0	0	0	0
2013	59	25	12	()	0	2	1	10	-9
2014	59	25	7	()	0	0	0	0	0
2015	59	22	6		I	0	0	1	0	0
2016	35	15	7	()	0	0	4	0	-4
2017	29	12	7	()	0	0	6	0	-6
2018	29	12	7	()	0	0	0	0	0
2019	29	12	7	()	0	0	0	0	0
2020	29	12	7	()	0	0	0	0	0
2021	17	7	0	()	0	0	2	6	-8
2022	17	7	0	()	0	0	0	0	0
	CURRENT	CAPITAL	DAGIO				WIDER			PLEDGES AND
YEAR	CURRENT EXPENSES	PAYMENTS	-			THER	MISSION	BASIC SUPP%	。 _ TOTAL EXPEND	OFFERINGS
2012	\$28,353	\$0	\$1,182	\$95	\$1,277	\$0		4.1		
2013	\$28,353	\$0	\$1,481	\$235	\$1,716	\$0		5.2		\$0
2014	\$28,353	\$0	\$1,681	\$275	\$1,956	\$0		5.9		\$17,892
2015	\$28,353	\$0	\$441	\$125	\$566	\$0	\$566	1.5		\$19,100
2016	\$39,000	\$0	\$141	\$266	\$407	\$0	\$407	0.3	\$39,407	\$18,000
2017	\$23,500	\$0	\$0	\$0	\$0	\$0	\$0	0.0	\$23,500	\$12,030
2018	\$23,500	\$0	\$0	\$0	\$0	\$0	\$0	0.0	\$23,500	\$0
2019	\$23,500	\$0	\$0	\$0	\$0	\$0	\$0	0.0	\$23,500	\$0
2020	\$23,500	\$0	\$0	\$0	\$0	\$0	\$0	0.0	\$23,500	\$0
2021	\$12,601	\$0	\$0	\$0	\$0	\$0		0.0		\$0
2022	\$12,601	\$0	\$0	\$0	\$0	\$0	\$0	0.0	\$12,601	\$0
% CHANGE	MEMBERS	AVG WEEKLY ATTENDANCE	CHR EE FAITH FORI		TOTAL REMOVALS		CURR LOCAL EXPENSES	TOTAL OCWM EX	TOTAL PENDITURE	
2017-2022	-41.38	-41.67	-100.0	00.00	-100.00		-46.38	0.00	-46.38	
2012-2022	-75.00	-75.00	-100.0	00.00	0.00		-55.56	-100.00	-57.47	



ELEVEN YEAR CHURCH PROFILE BASED ON DATA REPORTED IN UCC YEARBOOKS

Assoc:	836	Schedule: 0	Immanuel UCC	;			Darlington	V	VI 53530	
YEAR	MEMBERS	AVG WEEKLY ATTENDANCE	CHR ED/ FAITH FORM	CONFIRMATIO	N CO	NFESSION	TRANSFER OR REAFFIRM	DEATHS OR TRANS OUT	OTHER LOSSES	NET MEMBS ADDS-REMOVED
2012	231	70	61		0	8	0	5	0	3
2013	231	70	61		0	0	0	0	0	0
2014	239	70	59		5	4	0	4	0	5
2015	234	67	50		0	0	0	5	0	-5
2016	232	69	30		0	0	3	5	0	-2
2017	155	65	35		4	0	5	6	80	-77
2018	132	61	31		5	0	1	7	21	-22
2019	125	46	23		0	0	0	7	0	-7
2020	142	30	21		4	0	0	2	0	2
2021	142	26	5		3	0	0	3	0	0
2022	119	37	18		0	0	0	5	18	-23
YEAR	CURRENT EXPENSES	CAPITAL PAYMENTS		TOT OTHER	TOTAL OCWM	OTHEF GIFTS		BASIC SUPP%	TOTAL EXPEND	PLEDGES AND OFFERINGS
2012	\$102,495	\$0	\$7,920	\$1,551	\$9,471	\$2,150		7.73		\$104,061
2013	\$102,495	\$0	\$7,500	\$145	\$7,645	\$(7.32		\$0
2014	\$102,595	\$0	\$7,500	\$381	\$7,881	\$0) \$7,881	7.31	\$110,476	\$95,800
2015	\$85,921	\$0	\$7,500	\$3,200	\$10,700	\$0	\$10,700	8.73	\$96,621	\$91,756
2016	\$104,879	\$0	\$7,980	\$6,911	\$14,891	\$0) \$14,891	7.61	\$119,770	\$0
2017	\$98,660	\$0	\$6,740	\$3,355	\$10,095	\$0	\$10,095	6.83	\$108,755	\$88,877
2018	\$94,365	\$0	\$8,265	\$4,826	\$13,091	\$0) \$13,091	8.76	\$107,456	\$96,752
2019	\$92,987	\$0	\$8,235	\$795	\$9,030	\$0	\$9,030	8.86	\$102,017	\$81,285
2020	\$82,696	\$0	\$6,275	\$388	\$6,663	\$0		7.59		\$86,521
2021	\$92,282	\$0	\$10,030	\$291	\$10,321	\$0		10.87		\$78,794
2022	\$77,830	\$0	\$7,285	\$705	\$7,990	\$0) \$7,990	9.36	\$85,820	\$82,124
% CHANGE	E MEMBERS	AVG WEEKLY ATTENDANCE	CHR ED FAITH FORM		REM	TOTAL IOVALS	CURR LOCAL EXPENSES	TOTAL OCWM EX	TOTAL PENDITURE	
2017-2022	-23.23		-48.57	-100.00		-73.26	-21.11	-20.85	-21.09	
2012-2022	-48.48	-47.14	-70.49	-100.00		360.00	-24.06	-15.64	-24.80	



ELEVEN YEAR CHURCH PROFILE BASED ON DATA REPORTED IN UCC YEARBOOKS

Assoc:	832	Schedule: 0	United Church of Christ (Congregational)				Delavan	V	VI 53115	
YEAR	MEMBERS	AVG WEEKLY ATTENDANCE	CHR ED/ FAITH FORM	CONFIRMATIO	N CO	NFESSION	TRANSFER OR REAFFIRM	DEATHS OR TRANS OUT	OTHER LOSSES	NET MEMBS ADDS-REMOVED
2012	299	106	43		2	0	7	3	3	3
2013	263	103	127		1	0	1	7	34	-39
2014	265	97	76		4	0	7	9	0	2
2015	233	84	44		3	0	0	13	22	-32
2016	210	85	30		4	4	0	4	59	-55
2017	212	74	25		2	0	5	5	0	2
2018	167	75	24		4	0	5	2	50	-43
2019	153	64	23		2	0	0	5	12	-15
2020	145	51	18		0	0	1	7	0	-6
2021	145	46	12		0	0	0	2	0	-2
2022	148	62	21		0	0	5	2	0	3
YEAR	CURRENT EXPENSES	CAPITAL PAYMENTS	-	TOT OTHER ICC GIVING	TOTAL OCWM	OTHER GIFTS		BASIC SUPP% CURR LOCAL	TOTAL EXPEND	PLEDGES AND OFFERINGS
2012	\$233,073	\$0	\$5,000	\$525	\$5,525	\$31,816	\$37,341	2.15	\$270,414	\$186,757
2013	\$229,600	\$0	\$2,500	\$3,859	\$6,359	\$25,626	\$31,985	1.09	\$261,585	\$194,354
2014	\$241,845	\$0	\$1,000	\$1,874	\$2,874	\$0	\$2,874	0.41	\$244,719	\$197,919
2015	\$239,348	\$0	\$1,500	\$8,063	\$9,563	\$47,500	\$57,063	0.63	\$296,411	\$190,911
2016	\$239,348	\$0	\$1,500	\$6,958	\$8,458	\$0	\$8,458	0.63	\$247,806	\$0
2017	\$211,928	\$0	\$1,500	\$5,143	\$6,643	\$0	\$6,643	0.71	\$218,571	\$177,896
2018	\$245,698	\$0	\$1,500	\$2,007	\$3,507	\$0		0.61		\$178,578
2019	\$265,225	\$0	\$1,500	\$6,150	\$7,650	\$45,000		0.57		
2020	\$224,372	\$0	\$3,000	\$11,310	\$14,310	\$31,850		1.34		
2021	\$227,066	\$0	\$3,000	\$9,809	\$12,809	\$40,000		1.32		\$144,000
2022	\$256,220	\$0	\$3,000	\$5,580	\$8,580	\$48,000	\$56,580	1.17	\$312,800	\$187,792
% CHANGE		AVG WEEKLY ATTENDANCE	CHR ED FAITH FORM	ADDITIONS	REM	IOVALS	CURR LOCAL EXPENSES		TOTAL PENDITURE	
2017-2022	-30.19		-16.00			-60.00	20.90	29.16	43.11	
2012-2022	-50.50	-41.51	-51.16	6 -44.44		-66.67	9.93	55.29	15.67	





Church#: 860575

Assoc:	828	Schedule: 0	Delta UCC			Mason	W	/I 84856	
VEAD	MENDEDO	AVG WEEKLY	CHR ED/		001/5500/01	TRANSFER OR	DEATHS OR	OTHER	
YEAR	MEMBERS	ATTENDANCE	FAITH FORM	CONFIRMATION	CONFESSION	REAFFIRM	TRANS OUT	LOSSES	ADDS-REMOVED
2012	42	28	0	0	0	0	1	8	-9
2013	41	26	0	0	0	0	0	1	-1
2014	43	24	0	0	0	4	1	1	2
2015	42	26	0	0	0	9	5	5	-1
2016	42	30	0	0	1	0	1	0	0
2017	39	28	0	0	0	0	3	0	-3
2018	37	27	0	0	0	0	2	0	-2
2019	36	25	12	0	0	0	1	0	-1
2020	38	16	15	0	0	2	0	0	2
2021	38	16	15	0	0	0	0	0	0
2022	38	16	15	0	0	0	0	0	0
YEAR	CURRENT EXPENSES	CAPITAL PAYMENTS	BASIC SUPPORT		OTAL OTHER CWM GIFTS		BASIC SUPP% CURR LOCAL	TOTAL EXPEND	PLEDGES AND OFFERINGS
2012	¢06 000	¢0	¢2,000	¢60 ¢	2 060 01 70	n ¢4.700	11.20	¢21 100	¢10.151

YEAR	EXPENSES	PAYMENTS	SUPPORT	UCC GIVING	OCWM	GIFTS	6 MISSION	CURR LOCAL	TOTAL EXPEND	OFFERINGS
2012	\$26,328	\$0	\$3,000	\$60	\$3,060	\$1,720	\$4,780	11.39	\$31,108	\$19,151
2013	\$30,566	\$0	\$2,200	\$0	\$2,200	\$1,070	\$3,270	7.20	\$33,836	\$21,332
2014	\$29,659	\$0	\$2,633	\$79	\$2,712	\$1,290	\$4,002	8.88	\$33,661	\$23,736
2015	\$23,765	\$0	\$2,800	\$215	\$3,015	\$2,820	\$5,835	11.78	\$29,600	\$25,376
2016	\$32,260	\$23,818	\$2,850	\$833	\$3,683	\$316	\$3,999	8.83	\$60,077	\$35,044
2017	\$33,756	\$28,336	\$3,000	\$866	\$3,866	\$1,000	\$4,866	8.89	\$38,622	\$38,038
2018	\$35,613	\$0	\$3,060	\$697	\$3,757	\$3,365	5 \$7,122	8.59	\$42,735	\$34,304
2019	\$40,615	\$5,570	\$3,100	\$1,066	\$4,166	\$2,334	\$6,500	7.63	\$47,115	\$32,276
2020	\$39,511	\$0	\$3,200	\$1,100	\$4,300	\$3,035	5 \$7,335	8.10	\$46,846	\$31,739
2021	\$39,511	\$0	\$1,600	\$1,070	\$2,670	\$0	\$2,670	4.05	\$42,181	\$0
2022	\$39,511	\$0	\$3,200	\$1,115	\$4,315	\$0	\$4,315	8.10	\$43,826	\$0
		AVG WEEKLY	CHR EI	D/ TOTAL		TOTAL	CURR LOCAL	TOTAL	TOTAL	
% CHANGE	MEMBERS	ATTENDANCE	FAITH FOR	M ADDITIONS	REM	OVALS	EXPENSES	OCWM EX	PENDITURE	
2017-2022	-2.56	-42.86	0.0	0.00		-100.00	17.05	11.61	13.47	
2012-2022	-9.52	-42.86	0.0	0.00		-100.00	50.07	41.01	40.88	

ELEVEN YEAR CHURCH PROFILE BASED ON DATA REPORTED IN UCC YEARBOOKS



Assoc:	836	Schedule: 0	Plymouth Cong	gregational UCC			Dodgeville	V	VI 53533	
YEAR	MEMBERS	AVG WEEKLY ATTENDANCE	CHR ED/ FAITH FORM	CONFIRMATIO	N COI	NFESSION	TRANSFER OR REAFFIRM	DEATHS OR TRANS OUT	OTHER LOSSES	NET MEMBS ADDS-REMOVED
2012	143	44	17		0	9	0	6	5	-2
2013	140	40	15		2	1	0	6	0	-3
2014	101	40	15		0	0	0	1	38	-39
2015	100	40	14		0	0	0	1	0	-1
2016	102	30	14		2	0	2	2	0	2
2017	66	35	10		0	5	0	3	24	-22
2018	69	34	8		0	6	0	3	0	3
2019	67	28	8		0	0	0	2	0	-2
2020	62	28	17		0	0	0	1	9	-10
2021	58	15	20		0	0	0	1	3	-4
2022	37	17	10		0	0	0	3	18	-21
YEAR	CURRENT EXPENSES	CAPITAL PAYMENTS	-	TOT OTHER JCC GIVING	TOTAL OCWM	OTHEF GIFTS		BASIC SUPP% CURR LOCAL	TOTAL EXPEND	PLEDGES AND OFFERINGS
2012	\$123,881	\$0	\$8,000	\$1,526	\$9,526	\$10,986	§ \$20,512	6.46	\$144,393	\$48,660
2013	\$136,230	\$0	\$8,000	\$773	\$8,773	\$6,34 ²	1 \$15,114	5.87	\$151,344	\$48,005
2014	\$41,886	\$0	\$8,000	\$1,042	\$9,042	\$43,726	5 \$52,768	19.10	\$94,654	\$43,144
2015	\$100,597	\$16,316	\$8,000	\$3,434	\$11,434	\$9,060	\$20,494	7.95	\$137,407	\$50,784
2016	\$102,000	\$49,000	\$8,000	\$1,643	\$9,643	\$8,500) \$18,143	7.84	\$169,143	\$64,000
2017	\$126,184	\$0	\$4,000	\$1,060	\$5,060	\$380	5,440	3.17	. ,	\$62,303
2018	\$133,696	\$0	\$2,500	\$907	\$3,407	\$0		1.87		\$64,320
2019	\$133,391	\$0	\$1,500	\$740	\$2,240	\$0		1.12		\$64,320
2020	\$141,791	\$0	\$1,750	\$280	\$2,030	\$0		1.23		\$193
2021	\$141,791	\$0	\$1,000	\$350	\$1,350	\$0		0.71		\$10,616
2022	\$142,914	\$0	\$1,000	\$851	\$1,851	\$0) \$1,851	0.70	\$144,765	\$35,109
% CHANGE	E MEMBERS	AVG WEEKLY ATTENDANCE	CHR ED FAITH FORM			TOTAL OVALS	CURR LOCAL EXPENSES	TOTAL OCWM EX	TOTAL PENDITURE	
2017-2022	-43.94	-51.43	0.0	0 -100.00		-22.22	13.26	-63.42	9.98	
2012-2022	-74.13	-61.36	-41.18	8 -100.00		90.91	15.36	-80.57	0.26	



ELEVEN YEAR CHURCH PROFILE BASED ON DATA REPORTED IN UCC YEARBOOKS

Assoc:	832	Schedule: 0	Emmanuel UC	C			Oconomowoc	V	/I 53066	
YEAR	MEMBERS	AVG WEEKLY ATTENDANCE	CHR ED/ FAITH FORM	CONFIRMATIO	N COI	NFESSION	TRANSFER OR REAFFIRM	DEATHS OR TRANS OUT	OTHER LOSSES	NET MEMBS ADDS-REMOVED
2012	137	85	39		3	0	6	2	11	-4
2013	128	74	32		0	6	1	2	14	-9
2014	132	74	28		5	13	1	3	12	4
2015	123	72	31		0	0	9	2	16	-9
2016	123	66	33		5	0	8	3	10	0
2017	112	64	33		0	0	0	5	6	-11
2018	101	57	34		0	1	2	3	11	-11
2019	98	58	21		6	0	2	5	6	-3
2020	94	46	22		0	0	0	1	3	-4
2021	91	35	14		0	0	3	6	0	-3
2022	93	35	20		4	0	6	1	7	2
	CURRENT	CAPITAL		TOT OTHER	TOTAL	OTHER		BASIC SUPP%		PLEDGES AND
YEAR	EXPENSES	PAYMENTS		UCC GIVING	OCWM	GIFTS			TOTAL EXPEND	OFFERINGS
2012	\$168,475	\$0	\$9,550		\$10,833	\$8,598		5.67	\$187,906	\$166,667
2013	\$160,478	\$0	\$9,168		\$10,305	\$3,569		5.71	\$174,352	\$147,443
2014	\$126,189	\$0	\$9,833		\$11,160	\$2,638		7.79		\$136,395
2015	\$138,102	\$0	\$7,704		\$13,903	\$1,619		5.58		\$127,248
2016	\$178,004	\$0	\$7,117		\$10,480	\$1,907		4.00		\$146,037
2017	\$170,256	\$0	\$7,833		\$10,769	\$1,976		4.60		\$135,535
2018	\$149,181	\$0	\$6,186	\$1,311	\$7,497	\$2,816		4.15		\$127,158
2019	\$148,669	\$0	\$3,690	\$2,055	\$5,745	\$1,313		2.48		\$152,305
2020	\$131,282	\$0	\$3,510	\$1,391	\$4,901	\$1,113		2.67	\$137,296	\$124,480
2021	\$150,469	\$0	\$4,110	\$2,355	\$6,465	\$1,915		2.73		\$137,744
2022	\$186,939	\$0	\$3,975	\$2,095	\$6,070	\$2,579	\$8,649	2.13	\$195,588	\$128,083
% CHANGE	E MEMBERS	AVG WEEKLY ATTENDANCE	CHR EE FAITH FORI			TOTAL OVALS		TOTAL OCWM EX	TOTAL PENDITURE	
2017-2022	-16.96	-45.31	-39.3	9 0.00		-27.27	9.80	-43.63	6.88	
2012-2022	-32.12	-58.82	-48.7	2 11.11		-38.46	10.96	-43.97	4.09	





Church#: 860620

Assoc:	828	Schedule: 0	First Congrega	ational UCC			Eagle River	W	/I 54521	
YEAR	MEMBERS	AVG WEEKLY ATTENDANCE	CHR ED/ FAITH FORM	CONFIRMATIO	N CO	NFESSION	TRANSFER OR REAFFIRM	DEATHS OR TRANS OUT	OTHER LOSSES	NET MEMBS ADDS-REMOVED
2012	379	136	12		4	13	2	4	0	15
2013	385	126	15		0	12	0	6	0	6
2014	360	117	38		0	6	0	10	21	-25
2015	366	113	38		8	0	6	8	0	6
2016	364	97	34		0	2	0	4	0	-2
2017	356	90	36		0	0	0	5	3	-8
2018	341	80	12		9	0	0	8	10	-9
2019	300	75	6		0	0	0	0	41	-41
2020	249	70	21		0	0	1	5	47	-51
2021	136	47	5		0	0	0	0	113	-113
2022	113	43	3		0	0	0	10	13	-23
YEAR	CURRENT EXPENSES	CAPITAL PAYMENTS	-	TOT OTHER UCC GIVING	TOTAL OCWM	OTHER GIFTS		BASIC SUPP% CURR LOCAL	TOTAL EXPEND	PLEDGES AND OFFERINGS
2012	\$210,141	\$0	\$19,000	\$5,838	\$24,838	\$0	\$24,838	9.04	\$234,979	\$174,976
2013	\$238,546	\$0	\$19,008	\$5,664	\$24,672	\$C	\$24,672	7.97	\$263,218	\$179,520
2014	\$233,050	\$0	\$19,008	\$18,241	\$37,249	\$C	\$37,249	8.16	\$270,299	\$196,853
2015	\$235,844	\$0	\$19,008	\$14,417	\$33,425	\$C	\$33,425	8.06	\$269,269	\$184,795
2016	\$244,203	\$0	\$19,008	\$13,207	\$32,215	\$C	\$32,215	7.78	\$276,418	\$196,529
2017	\$234,130	\$0	\$19,008	\$3,695	\$22,703	\$C		8.12		\$179,225
2018	\$197,744	\$0	\$19,008	\$3,889	\$22,897	\$C		9.61	\$220,641	\$183,713
2019	\$203,554	\$0	\$19,008	\$4,435	\$23,443	\$C		9.34	\$226,997	\$170,671
2020	\$194,022	\$0	\$19,008	\$1,865	\$20,873	\$61,500		9.80		\$158,609
2021	\$187,172	\$0	\$19,008	\$2,000	\$21,008	\$0		10.16		\$166,018
2022	\$212,444	\$16,537	\$9,000	\$2,176	\$11,176	\$34,317	\$45,493	4.24	\$257,937	\$155,113
% CHANGE		AVG WEEKLY ATTENDANCE	CHR EI FAITH FOR	M ADDITIONS	REM	IOVALS	CURR LOCAL EXPENSES		TOTAL PENDITURE	
2017-2022	-68.26		-91.6			187.50	-9.26	-50.77	0.43	
2012-2022	-70.18	-68.38	-75.0	-100.00		475.00	1.10	-55.00	9.77	

ELEVEN YEAR CHURCH PROFILE BASED ON DATA REPORTED IN UCC YEARBOOKS



Assoc:	828	Schedule: 0	Namekagon Co	ongregational UCC			Earl	٧	VI 54875	
YEAR	MEMBERS	AVG WEEKLY ATTENDANCE	CHR ED/ FAITH FORM	CONFIRMATION	N COI	NFESSION	TRANSFER OR REAFFIRM	DEATHS OR TRANS OUT	OTHER LOSSES	NET MEMBS ADDS-REMOVED
2012	37	26	12		0	0	0	0	0	0
2013	37	21	0		0	0	0	0	0	0
2014	37	21	0		0	0	0	0	0	0
2015	24	18	10		0	0	0	1	12	-13
2016	22	17	12		0	0	0	2	0	-2
2017	21	15	5		0	0	0	1	0	-1
2018	18	15	6		0	0	0	1	2	-3
2019	21	15	6		0	0	3	0	0	3
2020	21	20	10		0	0	0	0	0	0
2021	21	15	8		0	0	0	0	0	0
2022	20	12	8		0	0	0	1	0	-1
YEAR	CURRENT EXPENSES	CAPITAL PAYMENTS	-	TOT OTHER JCC GIVING	TOTAL OCWM	OTHER GIFTS		BASIC SUPP%	TOTAL EXPEND	PLEDGES AND OFFERINGS
2012	\$25,000	\$0	\$2,543	\$539	\$3,082	\$0		10.17		
2013	\$22,600	\$0	\$2,833	\$746	\$3,579	\$0		12.54		\$30,466
2014	\$22,600	\$0	\$2,990	\$1,239	\$4,229	\$0		13.23		\$0
2015	\$19,857	\$0	\$2,911	\$676	\$3,587	\$910		14.66		\$35,517
2016	\$46,927	\$0	\$3,435	\$699	\$4,134	\$0	\$4,134	7.32	\$51,061	\$0
2017	\$50,534	\$0	\$3,200	\$777	\$3,977	\$0	\$3,977	6.33	\$54,511	\$33,795
2018	\$44,218	\$0	\$3,210	\$1,040	\$4,250	\$1,676	\$5,926	7.26	\$50,144	\$27,817
2019	\$44,218	\$0	\$2,500	\$1,255	\$3,755	\$0	\$3,755	5.65	\$47,973	\$0
2020	\$41,497	\$4,687	\$2,800	\$805	\$3,605	\$1,925	5 \$5,530	6.75	\$47,027	\$32,500
2021	\$40,542	\$0	\$2,800	\$480	\$3,280	\$2,300	\$5,580	6.91	\$46,122	\$37,759
2022	\$55,378	\$0	\$2,955	\$691	\$3,646	\$3,405	5 \$7,051	5.34	\$62,429	\$37,192
% CHANGE	E MEMBERS	AVG WEEKLY ATTENDANCE	CHR ED FAITH FORM			TOTAL OVALS	CURR LOCAL EXPENSES	TOTAL OCWM EX	TOTAL PENDITURE	
2017-2022	-4.76		60.00			0.00	9.59	-8.32	14.53	
2012-2022	-45.95	-53.85	-33.33	3 0.00		0.00	121.51	18.30	122.31	





Assoc:	832	Schedule: 0	First Congregati	onal Church of E	ast Troy U	ICC	East Troy		WI 53120	
YEAR	MEMBERS	AVG WEEKLY ATTENDANCE	CHR ED/ FAITH FORM	CONFIRMATIO	N COI	NFESSION	TRANSFER OR REAFFIRM	DEATHS OR TRANS OUT	-	NET MEMBS ADDS-REMOVED
2012	34	31	16		0	0	0	C	0	0
2013	34	31	16		0	0	0	C	0	0
2014	34	31	16		0	0	0	C	0	0
2015	25	12	14		0	0	0	2	7	-9
2016	23	16	13		0	0	0	2	0	-2
2017	23	16	13		0	0	0	C	0	0
2018	18	12	0		0	0	0	1	4	-5
2019	18	12	0		0	0	0	C	0	0
2020	18	12	0		0	0	0	C	0	0
2021	18	12	0		0	0	0	C	0	0
2022	18	19	11		0	0	0	C	0	0
VEAD	CURRENT	CAPITAL			TOTAL	OTHER		BASIC SUPP		PLEDGES AND
YEAR 2012	EXPENSES	PAYMENTS			0CWM	GIFTS				
2012	\$63,059 \$63,050	\$0 \$0	\$0 \$70	\$0 \$284	\$0 \$254	\$0 \$0		0.0 0.1		
2013	\$63,059 \$63,059	\$0 \$0	\$70 \$0	\$284 \$0	\$354 \$0	\$0 \$0		0.1		
2014	\$03,059 \$17,532	\$0 \$0	\$0 \$920	پ و \$1,386	پ 0 \$2,306	\$0 \$0		5.2		
2015	\$25,000	\$0 \$0	\$920 \$0	\$1,300 \$113	\$113	\$0 \$0		0.0		
2010	\$25,000	\$0 \$0	\$0 \$0	\$0	\$0	\$0 \$0		0.0		
2018	\$40,802	\$0	\$0	\$0	\$0	\$0 \$0		0.0		
2019	\$40,802	\$0	\$0	\$0	\$0	\$0		0.0		
2020	\$38,058	\$0	\$0	\$0	\$0	\$0		0.0		
2021	\$26,216	\$0	\$1,000	\$9,000	\$10,000	\$2,000		3.8		
2022	\$17,419	\$0	\$100	\$0	\$100	\$3,406		0.5	7 \$20,925	\$15,091
% CHANGE	E MEMBERS	AVG WEEKLY ATTENDANCE	CHR ED/ FAITH FORM	TOTAL ADDITIONS		TOTAL OVALS	CURR LOCAL EXPENSES	TOTAL OCWM E	TOTAL (PENDITURE	
2017-2022	-21.74	18.75	-15.38	0.00		0.00	-30.32	0.00	-16.30	
2012-2022	-47.06	-38.71	-31.25	0.00		0.00	-72.38	0.00	-66.82	





Assoc:	828	Schedule: 0	First Congrega	ational UCC			Eau Claire	V	/I 54703	
YEAR	MEMBERS	AVG WEEKLY ATTENDANCE	CHR ED/ FAITH FORM	CONFIRMATI	ION CO	NFESSION	TRANSFER OR REAFFIRM	DEATHS OR TRANS OUT	OTHER LOSSES	NET MEMBS ADDS-REMOVED
2012	694	230	465		3	2	20	14	18	-7
2013	690	214	509		4	1	23	17	15	-4
2014	642	236	487		8	0	15	15	56	-48
2015	641	293	463		2	0	17	17	3	-1
2016	638	192	668		8	0	15	20	6	-3
2017	578	195	704		10	0	19	14	75	-60
2018	578	174	733		3	3	8	12	2	0
2019	571	156	740		4	1	5	9	8	-7
2020	560	130	576		0	0	1	12	0	-11
2021	560	86	420		0	0	0	0	0	0
2022	555	82	482		4	0	3	12	0	-5
YEAR	CURRENT EXPENSES	CAPITAL PAYMENTS	-	TOT OTHER UCC GIVING	TOTAL OCWM	OTHER GIFTS		BASIC SUPP%	TOTAL EXPEND	PLEDGES AND OFFERINGS
2012	\$536,099	\$37,782	\$22,000	\$13,743	\$35,743	\$68,845		4.10		\$520,703
2012	\$554,271	\$37,782	\$22,000 \$23,000	\$9,642	\$32,642	\$48,354		4.10	. ,	\$525,928
2013	\$557,929	\$0 \$0	\$23,000 \$24,000	\$9,042 \$45,914	\$69,914	\$65,466		4.10		\$576,588
2014	\$568,724	\$0 \$0	\$25,500	\$50,657	\$76,157	\$57,016		4.48		\$518,069
2016	\$582,778	\$0	\$26,600	\$14,843	\$41,443	\$18,921	\$60,364	4.56		
2017	\$592,452	\$947,416	\$27,750	\$58,801	\$86,551	\$66,452		4.68		\$582,736
2018	\$552,587	\$14,208	\$28,300	\$57,383	\$85,683	\$48,716		5.12	. ,	\$540,344
2019	\$568,615	\$7,507	\$29,600	\$71,174	\$100,774	\$40,752	\$141,526	5.21	\$710,141	\$547,226
2020	\$565,676	\$877	\$29,750	\$56,958	\$86,708	\$45,617	\$132,325	5.26	\$698,001	\$575,089
2021	\$482,423	\$0	\$30,300	\$19,159	\$49,459	\$43,486	\$92,945	6.28	\$575,368	\$548,485
2022	\$539,975	\$0	\$30,600	\$16,198	\$46,798	\$58,318	\$105,116	5.67	\$645,091	\$536,140
% CHANGE	-		CHR EI FAITH FORI	M ADDITION	IS REM	IOVALS	CURR LOCAL EXPENSES		TOTAL PENDITURE	
2017-2022	-3.98		-31.5			-86.52	-8.86	-45.93	-13.46	
2012-2022	-20.03	-64.35	3.6	-72.0	00	-62.50	0.72	30.93	-4.92	





Church#: 860660

Assoc:	828	Schedule: 0	Plymouth UCC	:			Eau Claire	V	/I 54703	
YEAR	MEMBERS	AVG WEEKLY ATTENDANCE	CHR ED/ FAITH FORM	CONFIRMATIO	N CO	NFESSION	TRANSFER OR REAFFIRM	DEATHS OR TRANS OUT	OTHER LOSSES	NET MEMBS ADDS-REMOVED
2012	144	35	14		0	0	0	4	16	-20
2013	144	29	10		0	0	3	3	0	0
2014	135	27	0		4	0	4	5	12	-9
2015	136	25	0		0	0	5	4	0	1
2016	132	25	0		0	0	0	2	2	-4
2017	129	22	0		0	0	3	4	2	-3
2018	124	24	0		0	0	4	5	4	-5
2019	98	25	0		0	0	3	3	26	-26
2020	95	17	0		0	0	1	4	0	-3
2021	98	26	0		0	0	4	1	0	3
2022	98	25	0		0	0	5	4	1	0
	CURRENT	CAPITAL	-	TOT OTHER	TOTAL	OTHER		BASIC SUPP%		PLEDGES AND
YEAR	EXPENSES	PAYMENTS		JCC GIVING	OCWM	GIFTS			TOTAL EXPEND	OFFERINGS
2012	\$108,603	\$0	\$1,507	\$1,132	\$2,639	\$3,396		1.39		\$70,936
2013	\$105,561	\$0	\$392	\$507	\$899	\$2,844		0.37		\$65,652
2014	\$111,437	\$0	\$2,297	\$1,723	\$4,020	\$3,482		2.06		\$75,335
2015	\$109,553	\$0	\$1,385	\$971	\$2,356	\$2,624		1.26		\$64,571
2016	\$109,335	\$0	\$1,707	\$1,854	\$3,561	\$2,634		1.56		\$68,358
2017	\$97,909	\$0	\$754	\$1,545	\$2,299	\$2,726	\$5,025	0.77	\$102,934	\$63,579
2018	\$108,661	\$0	\$1,851	\$1,157	\$3,008	\$3,484	\$6,492	1.70	\$115,153	\$70,548
2019	\$122,476	\$0	\$1,266	\$1,413	\$2,679	\$3,746	\$6,425	1.03	\$128,901	\$71,289
2020	\$114,387	\$0	\$2,010	\$1,085	\$3,095	\$5,460	\$8,555	1.76	\$122,942	\$87,629
2021	\$128,154	\$0	\$2,343	\$465	\$2,808	\$4,401	\$7,209	1.83	\$135,363	\$90,699
2022	\$141,244	\$0	\$3,310	\$420	\$3,730	\$7,176	\$10,906	2.34	\$152,150	\$110,882
% CHANGE	E MEMBERS	AVG WEEKLY ATTENDANCE			DEM	TOTAL IOVALS		TOTAL		
2017-2022		13.64	FAITH FORM 0.0		REIV	-16.67	EXPENSES 44.26	OCWM EX 62.24	PENDITURE 47.81	
2017-2022 2012-2022	-24.03 -31.94	-28.57	0.0 100.0-			-16.67 -75.00	44.26 30.06	62.24 41.34	32.72	
2012-2022	-31.94	-20.07	-100.0	0.00		-75.00	30.00	41.04	3Z.1Z	

ELEVEN YEAR CHURCH PROFILE BASED ON DATA REPORTED IN UCC YEARBOOKS



Church#: 860665

Assoc:	828	Schedule: 0	Truax Congreg	ational UCC			Eau Claire	V	/I 54703	
YEAR	MEMBERS	AVG WEEKLY ATTENDANCE	CHR ED/ FAITH FORM	CONFIRMATIO	N COI	NFESSION	TRANSFER OR REAFFIRM	DEATHS OR TRANS OUT	OTHER LOSSES	NET MEMBS ADDS-REMOVED
2012	80	53	7		0	0	0	0	0	0
2013	78	48	5		2	7	1	3	9	-2
2014	83	44	7		3	4	0	2	0	5
2015	74	41	5		0	0	0	1	8	-9
2016	74	38	0		0	0	3	3	0	0
2017	70	32	0		0	0	0	4	0	-4
2018	61	32	0		0	0	0	4	5	-9
2019	61	32	0		0	0	0	0	0	0
2020	61	27	0		0	0	0	0	0	0
2021	61	22	0		0	0	0	0	0	0
2022	55	24	0		0	0	0	4	2	-6
YEAR	CURRENT EXPENSES	CAPITAL PAYMENTS		TOT OTHER ICC GIVING	TOTAL OCWM	OTHER GIFTS		BASIC SUPP% CURR LOCAL	TOTAL EXPEND	PLEDGES AND OFFERINGS
2012	\$45,586	\$0	\$1,708	\$685	\$2,393	\$0		3.75	\$47,979	\$0
2013	\$52,838	\$0	\$2,197	\$3,052	\$5,249	\$6,309	\$11,558	4.16	\$64,396	\$43,730
2014	\$51,137	\$0	\$2,182	\$722	\$2,904	\$4,820	\$7,724	4.27	\$58,861	\$35,545
2015	\$52,778	\$0	\$1,788	\$8,320	\$10,108	\$5,993	\$16,101	3.39	\$68,879	\$34,942
2016	\$50,464	\$0	\$1,516	\$408	\$1,924	\$4,839	\$6,763	3.00	\$57,227	\$32,172
2017	\$60,656	\$0	\$1,385	\$1,265	\$2,650	\$3,983	\$6,633	2.28	\$67,289	\$32,286
2018	\$53,540	\$0	\$1,830	\$2,100	\$3,930	\$4,100		3.42	\$61,570	\$31,389
2019	\$53,540	\$0	\$2,145	\$30	\$2,175	\$0	\$2,175	4.01	\$55,715	\$0
2020	\$14,313	\$0	\$1,478	\$375	\$1,853	\$5,364	\$7,217	10.33	\$21,530	\$27,088
2021	\$11,025	\$0	\$1,876	\$0	\$1,876	\$12,395	\$14,271	17.02	\$25,296	\$21,210
2022	\$60,571	\$0	\$1,685	\$20	\$1,705	\$959	\$2,664	2.78	\$63,235	\$29,856
% CHANGE		AVG WEEKLY ATTENDANCE	CHR ED FAITH FORM	ADDITIONS		OVALS	CURR LOCAL EXPENSES		TOTAL PENDITURE	
2017-2022	-21.43		0.00			50.00	-0.14	-35.66	-6.02	
2012-2022	-31.25	-54.72	-100.00	0.00		0.00	32.87	-28.75	31.80	

ELEVEN YEAR CHURCH PROFILE BASED ON DATA REPORTED IN UCC YEARBOOKS



Assoc:	836	Schedule: 0	Congregational	UCC			Edgerton	V	/I 53534	
YEAR	MEMBERS	AVG WEEKLY ATTENDANCE	CHR ED/ FAITH FORM	CONFIRMATIO	N CONF	ESSION	TRANSFER OR REAFFIRM	DEATHS OR TRANS OUT	OTHER LOSSES	NET MEMBS ADDS-REMOVED
2012	110	85	30		0	0	16	3	8	5
2013	106	55	14		0	0	0	6	0	-6
2014	95	50	39		4	8	0	1	0	11
2015	95	60	21		0	0	1	1	0	0
2016	97	50	14		6	0	0	0	2	4
2017	91	42	19		0	0	3	3	6	-6
2018	90	42	19		2	0	5	8	0	-1
2019	90	42	19		0	0	0	0	0	0
2020	85	27	11		0	0	0	2	3	-5
2021	85	27	11		0	0	0	0	0	0
2022	85	27	11		0	0	0	0	0	0
YEAR	CURRENT EXPENSES	CAPITAL	-	TOT OTHER JCC GIVING	TOTAL OCWM	OTHER		BASIC SUPP%	TOTAL EXPEND	PLEDGES AND OFFERINGS
2012	\$75,288	PAYMENTS \$0	\$2,408	\$1,625	\$4,033	GIFTS \$500		3.20		\$68,399
2012	\$82,480	\$0 \$0	\$2,400 \$1,570	\$189	\$4,055 \$1,759	\$300 \$400		1.90		\$68,307
2013	\$89,460	\$0 \$0	\$1,444	\$4,602	\$6,046	φ-00 \$0		1.61	\$95,506	\$67,825
2015	\$84,403	\$0	\$1,850	\$1,978	\$3,828	\$0 \$0		2.19		\$59,360
2016	\$83,429	\$0	\$1,385	\$528	\$1,913	\$100		1.66		
2017	\$83,429	\$0	\$1,392	\$239	\$1,631	\$200		1.67		\$56,000
2018	\$83,429	\$0	\$1,300	\$200	\$1,500	\$200	\$1,700	1.56		\$53,933
2019	\$83,429	\$0	\$1,112	\$353	\$1,465	\$0	\$1,465	1.33	\$84,894	\$0
2020	\$83,429	\$10,700	\$1,432	\$60	\$1,492	\$0	\$1,492	1.72	\$84,921	\$55,000
2021	\$83,429	\$0	\$830	\$397	\$1,227	\$0	\$1,227	0.99	\$84,656	\$0
2022	\$83,429	\$0	\$765	\$250	\$1,015	\$0	\$1,015	0.92	\$84,444	\$0
% CHANGE	E MEMBERS	AVG WEEKLY ATTENDANCE	CHR ED FAITH FORM		TC REMO		CURR LOCAL EXPENSES	TOTAL OCWM EX	TOTAL PENDITURE	
2017-2022	-6.59		-42.1	1 -100.00	-10	00.00	0.00	-37.77	-0.96	
2012-2022	-22.73	-68.24	-63.33	3 -100.00	-10	00.00	10.81	-74.83	5.79	

ELEVEN YEAR CHURCH PROFILE BASED ON DATA REPORTED IN UCC YEARBOOKS



Assoc:	828	Schedule: 0	United Church	of Christ			Elcho	N	VI 54428	
YEAR	MEMBERS	AVG WEEKLY ATTENDANCE	CHR ED/ FAITH FORM	CONFIRMATION	N CONF	FESSION	TRANSFER OR REAFFIRM	DEATHS OR TRANS OUT	OTHER LOSSES	NET MEMBS ADDS-REMOVED
2012	132	67	3		0	4	0	4	2	-2
2013	126	69	3		0	0	2	8	0	-6
2014	122	42	13		0	0	0	4	0	-4
2015	119	50	13	:	2	0	0	5	0	-3
2016	99	43	7		0	1	2	5	18	-20
2017	98	40	15		0	1	2	4	0	-1
2018	94	38	18		0	0	1	5	0	-4
2019	94	37	6		0	0	1	1	0	0
2020	69	25	6		0	0	2	27	0	-25
2021	71	25	5		0	0	9	3	0	6
2022	70	25	5		0	0	5	1	0	4
	CURRENT	CAPITAL		TOT OTHER	TOTAL	OTHER		BASIC SUPP%		PLEDGES AND
YEAR	EXPENSES	PAYMENTS		ICC GIVING	OCWM	GIFTS			. TOTAL EXPEND	OFFERINGS
2012	\$27,442	\$0	\$1,000	\$386	\$1,386	\$C		3.64		\$81,674
2013	\$31,389	\$8,291	\$1,000	\$466	\$1,466	\$1,000		3.19	. ,	\$72,635
2014	\$88,256	\$9,900	\$500	\$2,277	\$2,777	\$0		0.57		\$79,326
2015	\$103,008	\$0	\$600	\$1,042	\$1,642	\$1,605		0.58		\$78,333
2016	\$73,317	\$0	\$0	\$1,502	\$1,502	\$0		0.00		\$75,922
2017	\$78,536	\$9,600	\$1,000	\$1,121	\$2,121	\$0		1.27		\$74,780
2018	\$75,865	\$9,600	\$1,000	\$824	\$1,824	\$0		1.32		\$64,769
2019	\$82,913	\$0	\$1,250	\$1,195	\$2,445	\$32,140		1.51		\$66,535
2020	\$69,185	\$0	\$1,500	\$350	\$1,850	\$C		2.17		\$54,282
2021	\$64,361	\$0	\$1,500	\$996	\$2,496	\$C		2.33		\$57,619
2022	\$82,916	\$0	\$1,500	\$743	\$2,243	\$C) \$2,243	1.81	\$85,159	\$61,118
% CHANGE	E MEMBERS	AVG WEEKLY ATTENDANCE	CHR ED FAITH FORM		T REMO		CURR LOCAL EXPENSES	TOTAL OCWM EX	TOTAL PENDITURE	
2017-2022	-28.57	-37.50	-66.67	7 66.67	-	-75.00	5.58	5.75	5.58	
2012-2022	-46.97	-62.69	66.67	7 25.00	-	-83.33	202.15	61.83	195.40	



ELEVEN YEAR CHURCH PROFILE BASED ON DATA REPORTED IN UCC YEARBOOKS

Church#: 860700

2021

\$75,065

\$0

\$2,000

Assoc:	824	Schedule: 0	Bethel UCC			Elkhart Lake	• V	/I 53020	
YEAR	MEMBERS	AVG WEEKLY ATTENDANCE	CHR ED/ FAITH FORM	CONFIRMATION	CONFESSION	TRANSFER OR REAFFIRM	DEATHS OR TRANS OUT	OTHER LOSSES	NET MEMBS ADDS-REMOVED
2012	156	65	15	0	0	0	0	0	0
2013	156	65	15	0	0	0	0	0	0
2014	157	62	30	C	0	1	0	0	1
2015	154	62	29	2	2 0	0	5	0	-3
2016	134	48	24	C	0	0	8	15	-23
2017	118	44	21	C	0	1	4	13	-16
2018	117	43	21	1	0	0	2	0	-1
2019	114	44	17	C	0	0	3	0	-3
2020	107	52	0	C	0	0	4	3	-7
2021	105	42	15	1	0	0	3	0	-2
2022	104	30	18	1	0	0	2	0	-1
YEAR	CURRENT EXPENSES	CAPITAL PAYMENTS	BASIC SUPPORT		TOTAL OTHE OCWM GIFT		BASIC SUPP% CURR LOCAL	TOTAL EXPEND	PLEDGES AND OFFERINGS
2012	\$91,430	\$0	\$4,080	\$954	\$5,034 \$	0 \$5,034	4.46	\$96,464	\$0
2013	\$91,430	\$0	\$3,000	\$916	\$3,916 \$	0 \$3,916	3.28	\$95,346	\$0
2014	\$91,430	\$0	\$4,000	\$870	\$4,870 \$	0 \$4,870	4.37	\$96,300	\$73,324
2015	\$92,757	\$0	\$4,774	\$2,472	\$7,246 \$19	7 \$7,443	5.15	\$100,200	\$83,850
2016	\$98,222	\$0	\$4,050	\$2,979	\$7,029 \$23	1 \$7,260	4.12	\$105,482	\$0
2017	\$90,011	\$0	\$2,000	\$1,439	\$3,439 \$1,07	0 \$4,509	2.22	\$94,520	\$75,181
2018	\$62,980	\$0	\$2,000	\$855	\$2,855 \$1,15	3 \$4,008	3.18	\$66,988	\$71,069
2019	\$61,625	\$0	\$2,000	\$2,020	\$4,020 \$17		3.25	\$65,824	\$73,727
2020	\$61,659	\$65,650	\$2,000	\$2,505	\$4,505 \$50	5 \$5,010	3.24	\$66,669	\$59,682

2022	\$95,347	\$0	\$2,300	\$351	\$2,651	\$609	\$3,260		2.41	\$98,607
% CHANGE	MEMBERS	AVG WEEKLY ATTENDANCE	CHR ED/ FAITH FORM	TOTAL ADDITIONS	TOTA REMOVAL	-	RR LOCAL	TOTAL OCWM	TOTA EXPENDITUR	
2017-2022	-11.86	-31.82	-14.29	0.00	-88.2	4	5.93	-22.91	4.3	32
2012-2022	-33.33	-53.85	20.00	0.00	0.0	0	4.28	-47.34	2.2	22

\$1,555

Please note: Zero values (\"0\" or \"\$0\") may reflect missing information in some years. Christian Education/Faith Formation refers to Church School Enrollment for all figures before 2007.

\$3,555

\$250

\$3,805

2.66

\$78,870

\$75,915

\$77,294





Church#: 860720

Assoc:	824	Schedule: 0	Community Ch	urch			Elkhart Lake	V	/I 53020	
YEAR	MEMBERS	AVG WEEKLY ATTENDANCE	CHR ED/ FAITH FORM	CONFIRMATION		NFESSION	TRANSFER OR REAFFIRM	DEATHS OR TRANS OUT	OTHER LOSSES	NET MEMBS ADDS-REMOVED
2012	232	59	17	:	5	1	0	9	0	-3
2013	230	55	23	4	4	0	0	6	0	-2
2014	179	52	25	(C	0	0	3	48	-51
2015	180	53	29	:	5	0	2	5	1	1
2016	168	42	31	(C	0	1	2	11	-12
2017	162	46	25	:	5	0	2	9	4	-6
2018	160	46	29	:	2	0	0	2	2	-2
2019	160	33	35		4	0	0	4	0	0
2020	138	34	16	(C	0	2	24	0	-22
2021	131	24	23	(C	0	0	7	0	-7
2022	132	24	29	8	8	0	0	2	1	5
YEAR	CURRENT EXPENSES	CAPITAL PAYMENTS	-	TOT OTHER JCC GIVING	TOTAL OCWM	OTHER GIFTS		BASIC SUPP% CURR LOCAL	TOTAL EXPEND	PLEDGES AND OFFERINGS
2012	\$134,340	\$0	\$1,880	\$403	\$2,283	\$2,427		1.40	\$139,050	
2013	\$134,933	\$0	\$1,760	\$445	\$2,205	\$2,026		1.30	\$139,164	\$99,943
2014	\$108,531	\$2,471	\$1,700	\$2,348	\$4,048	\$1,994	\$6,042	1.57	\$117,044	\$104,087
2015	\$113,794	\$1,040	\$1,598	\$596	\$2,194	\$2,016	\$4,210	1.40	\$119,044	\$124,651
2016	\$116,037	\$18,434	\$1,880	\$2,384	\$4,264	\$1,931	\$6,195	1.62	\$140,666	\$106,058
2017	\$132,631	\$319,114	\$2,000	\$633	\$2,633	\$2,071	\$4,704	1.51	\$137,335	\$103,769
2018	\$132,631	\$0	\$2,420	\$1,380	\$3,800	\$0	\$3,800	1.82	\$136,431	\$0
2019	\$112,799	\$12,796	\$500	\$500	\$1,000	\$9,607	\$10,607	0.44	\$123,406	\$131,462
2020	\$118,857	\$0	\$10	\$2,042	\$2,052	\$232	. ,	0.01	\$121,141	\$0
2021	\$118,857	\$0	\$0	\$0	\$0	\$0		0.00	\$118,857	\$0
2022	\$112,868	\$13,450	\$190	\$1,729	\$1,919	\$0	\$1,919	0.17	\$114,787	\$94,523
% CHANGE	E MEMBERS	AVG WEEKLY ATTENDANCE	CHR ED FAITH FORM			TOTAL OVALS	CURR LOCAL EXPENSES	TOTAL OCWM EX	TOTAL PENDITURE	
2017-2022	-18.52		16.0			-76.92	-14.90	-27.12	-16.42	
2012-2022	-43.10	-59.32	70.5	9 33.33		-66.67	-15.98	-15.94	-17.45	



ELEVEN YEAR CHURCH PROFILE BASED ON DATA REPORTED IN UCC YEARBOOKS

Church#: 860730

2020

2021

2022

% CHANGE

2017-2022

2012-2022

\$133,426

\$110,439

\$129,135

MEMBERS

-24.41

-28.76

\$0

\$0

\$0

-31.71

-30.00

AVG WEEKLY

ATTENDANCE

\$2,914

\$1,940

\$4,095

CHR ED/

-17.24

-36.84

FAITH FORM

\$825

\$4,935

\$5,859

TOTAL

-85.71

-71.43

ADDITIONS

Assoc:	824	Schedule: 0	St. John's UC	C			Elkhart Lake	W	/I 53020	
YEAR	MEMBERS	AVG WEEKLY ATTENDANCE	CHR ED/ FAITH FORM	CONFIRMATIC	ON CON	FESSION	TRANSFER OR REAFFIRM	DEATHS OR TRANS OUT	OTHER LOSSES	NET MEMBS ADDS-REMOVED
2012	226	80	38		2	0	5	14	22	-29
2013	221	61	38		2	0	1	7	1	-5
2014	215	79	39		2	0	8	7	9	-6
2015	214	94	30		4	0	12	9	8	-1
2016	204	87	29		1	0	2	4	9	-10
2017	213	82	29		7	0	7	4	1	9
2018	210	71	29		0	0	4	3	4	-3
2019	199	69	24		0	0	2	4	9	-11
2020	199	69	24		0	0	0	0	0	0
2021	199	38	27		0	0	0	0	0	0
2022	161	56	24		2	0	0	3	17	-18
YEAR	CURRENT EXPENSES	CAPITAL PAYMENTS	BASIC SUPPORT	TOT OTHER UCC GIVING	TOTAL OCWM	OTHER GIFTS		BASIC SUPP% CURR LOCAL	TOTAL EXPEND	PLEDGES AND OFFERINGS
2012	\$122,921	\$14,786	\$3,671	\$1,113	\$4,784	\$0	\$4,784	2.99	\$142,491	\$0
2013	\$113,020	\$20,367	\$4,190	\$3,260	\$7,450	\$0	\$7,450	3.71	\$140,837	\$0
2014	\$163,085	\$35,562	\$2,421	\$1,561	\$3,982	\$856	\$4,838	1.48	\$203,485	\$137,823
2015	\$137,478	\$30,034	\$3,946	\$2,717	\$6,663	\$1,236	\$7,899	2.87	\$175,411	\$120,798
2016	\$141,162	\$0	\$3,435	\$5,399	\$8,834	\$281	\$9,115	2.43	\$150,277	\$111,207
2017	\$143,705	\$0	\$3,503	\$2,879	\$6,382	\$4,450		2.44	\$154,537	\$117,248
2018	\$153,165	\$0	\$2,256	\$11,150	\$13,406	\$4,585		1.47	\$171,156	\$151,449
2019	\$133,426	\$0	\$3,175	\$3,819	\$6,994	\$2,549	\$9,543	2.38	\$142,969	\$125,575

Please note: Zero values (\"0\" or \"\$0\") may reflect missing information in some years. Christian Education/Faith Formation refers to Church School Enrollment for all figures before 2007.

\$3,739

\$6,875

\$9,954

\$0

\$0

\$0

TOTAL

300.00

-44.44

REMOVALS

\$3,739

\$6,875

\$9,954

CURR LOCAL

EXPENSES

-10.14

5.06

2.18

1.76

3.17

TOTAL

OCWM

55.97

108.07

\$137,165

\$117,314

\$139,089

TOTAL

-10.00

-2.39

EXPENDITURE

\$0

\$184,246

\$103,410

ELEVEN YEAR CHURCH PROFILE BASED ON DATA REPORTED IN UCC YEARBOOKS



Church#: 860760

Assoc:	832	Schedule: 0	First Congrega	ational UCC			Elkhorn	V	/I 53121	
YEAR	MEMBERS	AVG WEEKLY ATTENDANCE	CHR ED/ FAITH FORM	CONFIRMATIO	N COI	NFESSION	TRANSFER OR REAFFIRM	DEATHS OR TRANS OUT	OTHER LOSSES	NET MEMBS ADDS-REMOVED
2012	142	85	40		0	0	0	0	0	0
2013	142	85	40		0	0	0	0	0	0
2014	158	68	49	:	5	0	6	1	2	8
2015	158	55	50		0	0	7	3	4	0
2016	158	55	50		0	0	0	0	0	0
2017	141	60	39		0	0	0	4	8	-12
2018	147	52	22	:	5	3	0	2	0	6
2019	159	52	32		4	1	8	1	0	12
2020	147	42	46	:	2	0	0	5	9	-12
2021	140	25	30		0	0	0	2	5	-7
2022	152	33	1		5	0	3	2	4	2
YEAR	CURRENT EXPENSES	CAPITAL PAYMENTS		TOT OTHER UCC GIVING	TOTAL OCWM	OTHER GIFTS		BASIC SUPP% CURR LOCAL	TOTAL EXPEND	PLEDGES AND OFFERINGS
2012	\$124,000	\$0	\$2,262	\$322	\$2,584	\$C	\$2,584	1.82	\$126,584	\$0
2013	\$124,000	\$0	\$2,372	\$777	\$3,149	\$C	\$3,149	1.91	\$127,149	\$0
2014	\$140,200	\$0	\$2,537	\$840	\$3,377	\$2,000	\$5,377	1.81	\$145,577	\$110,000
2015	\$135,200	\$13,000	\$0	\$0	\$0	\$2,500	\$2,500	0.00	\$150,700	\$110,015
2016	\$135,200	\$0	\$4,753	\$1,387	\$6,140	\$C	\$6,140	3.52	\$141,340	\$0
2017	\$140,211	\$0	\$1,861	\$3,256	\$5,117	\$1,000		1.33		\$112,000
2018	\$134,000	\$0	\$0	\$1,500	\$1,500	\$1,450		0.00		\$105,500
2019	\$139,648	\$0	\$4,909	\$799	\$5,708	\$500		3.52		\$117,328
2020	\$144,148	\$0	\$1,148	\$0	\$1,148	\$0		0.80		\$113,503
2021	\$144,148	\$0	\$1,272	\$240	\$1,512	\$0		0.88		\$87,570
2022	\$133,287	\$0	\$2,011	\$2,321	\$4,332	\$C	\$4,332	1.51	\$137,619	\$111,203
% CHANGE		AVG WEEKLY ATTENDANCE	CHR EI FAITH FOR	M ADDITIONS		OVALS	CURR LOCAL EXPENSES		TOTAL PENDITURE	
2017-2022	7.80		-97.4			-50.00	-4.94	-15.34	-5.95	
2012-2022	7.04	-61.18	-97.5	0.00		0.00	7.49	67.65	8.72	

ELEVEN YEAR CHURCH PROFILE BASED ON DATA REPORTED IN UCC YEARBOOKS



Church#: 860770

Assoc:	828	Schedule: 0	Saint Paul's UC	C			Ellsworth	V	VI 54011	
YEAR	MEMBERS	AVG WEEKLY ATTENDANCE	CHR ED/ FAITH FORM	CONFIRMATIO	N COI	NFESSION	TRANSFER OR REAFFIRM	DEATHS OR TRANS OUT	OTHER LOSSES	NET MEMBS ADDS-REMOVED
2012	155	65	42		5	7	0	2	8	2
2013	148	50	31		3	3	0	8	5	-7
2014	151	47	23		6	6	0	4	5	3
2015	129	45	21		3	0	0	9	16	-22
2016	130	47	30		2	0	5	6	0	1
2017	121	50	28		4	0	0	3	10	-9
2018	124	45	24		3	4	0	4	0	3
2019	108	42	20		0	0	0	1	15	-16
2020	97	42	20		0	0	0	3	8	-11
2021	109	30	15		7	5	0	1	0	11
2022	87	35	24		1	0	0	5	18	-22
	CURRENT	CAPITAL	-	TOT OTHER	TOTAL	OTHER		BASIC SUPP%		PLEDGES AND
YEAR	EXPENSES	PAYMENTS		ICC GIVING	OCWM	GIFTS			TOTAL EXPEND	OFFERINGS
2012	\$103,816	\$0	\$5,961	\$657	\$6,618	\$349		5.74		\$96,119
2013	\$104,847	\$128,951	\$5,176	\$531	\$5,707	\$870		4.94		
2014	\$124,646	\$55,097	\$6,748	\$892	\$7,640	\$3,719		5.41	. ,	\$180,800
2015	\$107,951	\$61,092	\$7,240	\$74,507	\$81,747	\$(6.71		\$0
2016	\$108,746	\$57,701	\$7,506	\$1,931	\$9,437	\$4,236		6.90		\$184,889
2017	\$148,759	\$33,680	\$7,503	\$7,950	\$15,453	\$2,538		5.04		\$116,495
2018	\$115,371	\$26,671	\$7,500	\$8,382	\$15,882	\$2,437		6.50		\$110,633
2019	\$118,953	\$0	\$7,500	\$552	\$8,052	\$2,235		6.31		\$105,395
2020	\$40,474	\$18,060	\$5,529	\$50	\$5,579	\$(13.66		\$109,351
2021	\$40,474	\$9,824	\$6,907	\$935	\$7,842	\$(17.07		\$105,223
2022	\$67,775	\$0	\$6,490	\$245	\$6,735	\$700) \$7,435	9.58	\$75,210	\$91,100
% CHANGE	E MEMBERS	AVG WEEKLY ATTENDANCE	CHR ED FAITH FORM			TOTAL OVALS	CURR LOCAL EXPENSES	TOTAL OCWM EX	TOTAL PENDITURE	
2017-2022	-28.10	-30.00	-14.29	9 -75.00		76.92	-54.44	-56.42	-54.90	
2012-2022	-43.87	-46.15	-42.86	6 -91.67		130.00	-34.72	1.77	-32.11	



ELEVEN YEAR CHURCH PROFILE BASED ON DATA REPORTED IN UCC YEARBOOKS

Assoc:	836	Schedule: 0	Emerald Grove	e UCC			Emerald Gro	ove V	VI 53546	
YEAR	MEMBERS	AVG WEEKLY ATTENDANCE	CHR ED/ FAITH FORM	CONFIRMATION		ESSION	TRANSFER OR REAFFIRM	DEATHS OR TRANS OUT	OTHER LOSSES	NET MEMBS ADDS-REMOVED
2012	75	54	20		1	0	0	2	0	-1
2013	86	54	27	2	1	2	6	1	0	11
2014	86	54	27	()	0	0	0	0	0
2015	87	66	27		2	0	0	1	0	1
2016	88	80	25	2	1	0	3	6	0	1
2017	87	80	23		2	0	0	3	0	-1
2018	73	58	32	()	0	0	6	8	-14
2019	74	59	24	3	3	0	0	2	0	1
2020	74	27	30	()	0	0	0	0	0
2021	74	40	21	()	0	3	3	0	0
2022	45	45	14	()	0	5	11	23	-29
VEAD	CURRENT	CAPITAL			TOTAL	OTHER		BASIC SUPP%		
YEAR 2012	EXPENSES \$40,647	PAYMENTS \$0	SUPPORT l \$2,700	JCC GIVING \$20	OCWM \$2,720	GIFTS \$(6.64	. TOTAL EXPEND \$43,367	
2012	\$40,647 \$40,647	\$0 \$0	\$2,700 \$2,700	\$20 \$0	\$2,720 \$2,700	\$C \$C		6.64	. ,	\$0 \$0
2013	\$40,647 \$40,647	\$0 \$0	\$2,700 \$2,700	\$0 \$0	\$2,700 \$2,700	\$0		6.64		\$0 \$0
2014	\$40,647	\$0 \$0	\$2,700	\$70	\$2,770 \$2,770	\$0		6.64		\$0 \$0
2016	\$40,647	\$0	\$2,700	\$965	\$3,665	\$0		6.64		
2017	\$40,647	\$0	\$2,700	\$0	\$2,700	\$0		6.64	. ,	
2018	\$40,647	\$0	\$2,700	\$0	\$2,700	\$0		6.64		\$0
2019	\$40,647	\$0	\$675	\$0	\$675	\$0	\$675	1.66	\$41,322	\$0
2020	\$40,647	\$0	\$0	\$0	\$0	\$0	\$0	0.00	\$40,647	\$0
2021	\$40,647	\$0	\$0	\$0	\$0	\$0	\$0	0.00	\$40,647	\$0
2022	\$40,647	\$0	\$0	\$0	\$0	\$0	\$0	0.00	\$40,647	\$0
% CHANGE	E MEMBERS	AVG WEEKLY ATTENDANCE	CHR ED FAITH FORM		TC REMO\		CURR LOCAL EXPENSES	TOTAL OCWM EX	TOTAL PENDITURE	
2017-2022	-48.28	-43.75	-39.1	3 150.00	103	33.33	0.00	-100.00	-6.23	
2012-2022	-40.00	-16.67	-30.0	0 400.00	160	00.00	0.00	-100.00	-6.27	



ELEVEN YEAR CHURCH PROFILE BASED ON DATA REPORTED IN UCC YEARBOOKS

Church#: 860810

2017

2018

2019

2020

2021

2022

% CHANGE

2017-2022

2012-2022

\$45,208

\$36,907

\$23,004

\$18,361

\$19,846

\$24,539

MEMBERS

-64.29

-65.52

\$0

\$0

\$0

\$0

\$0

\$0

-45.45

-57.14

AVG WEEKLY

ATTENDANCE

\$2,040

\$1,575

\$1,000

\$0

\$0

\$0

FAITH FORM

CHR ED/

-96.00

-42.86

\$2,301

\$0

\$0

\$222

\$279

\$825

ADDITIONS

TOTAL

-100.00

0.00

Assoc:	836	Schedule: 0	Trinity UCC				Endeavor	V	/I 53930	
YEAR	MEMBERS	AVG WEEKLY ATTENDANCE	CHR ED/ FAITH FORM	CONFIRMATIC	ON CON	IFESSION	TRANSFER OR REAFFIRM	DEATHS OR TRANS OUT	OTHER LOSSES	NET MEMBS ADDS-REMOVED
2012	58	28	7		4	0	0	2	0	2
2013	58	25	7		0	0	1	1	0	0
2014	57	26	12		0	0	2	3	0	-1
2015	55	26	20		0	0	2	4	0	-2
2016	56	22	100		0	2	0	1	0	1
2017	56	22	100		0	0	0	0	0	0
2018	37	12	0		0	0	0	1	18	-19
2019	35	16	6		1	0	0	3	0	-2
2020	29	12	0		0	0	0	0	6	-6
2021	26	12	6		0	0	0	0	3	-3
2022	20	12	4		0	0	0	1	5	-6
YEAR	CURRENT EXPENSES	CAPITAL PAYMENTS	BASIC SUPPORT	TOT OTHER UCC GIVING	TOTAL OCWM	OTHER GIFTS		BASIC SUPP% CURR LOCAL	TOTAL EXPEND	PLEDGES AND OFFERINGS
2012	\$33,880	\$0	\$1,824	\$120	\$1,944	\$188		5.38		
2013	\$31,208	\$0	\$2,040	\$30	\$2,070	\$248		6.54		
2014	\$32,547	\$0	\$2,040	\$2,040	\$4,080	\$410	\$4,490	6.27	\$37,037	\$24,952
2015	\$31,648	\$0	\$2,040	\$2,040	\$4,080	\$0	\$4,080	6.45	\$35,728	\$27,132
2016	\$36,298	\$0	\$2,005	\$352	\$2,357	\$290	\$2,647	5.52	\$38,945	\$30,964

\$4,341

\$1,575

\$1,222

\$279

\$825

\$0

\$239

\$151

\$121

\$500

\$225

TOTAL

0.00

200.00

REMOVALS

\$0

\$4,580

\$1,726

\$1,343

\$1,050

CURR LOCAL

EXPENSES

-45.72

-27.57

\$779

\$0

4.51

4.27

0.00

5.45

0.00

0.00

TOTAL

OCWM

-81.00

-57.56

\$49,788

\$38,633

\$23,004

\$19,704

\$20,625

\$25,589

TOTAL

-48.60

-28.94

EXPENDITURE

\$0

\$0

\$0

\$0

\$27,213

\$17,846

ELEVEN YEAR CHURCH PROFILE BASED ON DATA REPORTED IN UCC YEARBOOKS



Church#: 860820


Assoc:	832	Schedule: 0	Saint Paul's (E	rin) UCC			Colgate	V	VI 53017	
YEAR	MEMBERS	AVG WEEKLY ATTENDANCE	CHR ED/ FAITH FORM	CONFIRMATION		NFESSION	TRANSFER OR REAFFIRM	DEATHS OR TRANS OUT	OTHER LOSSES	NET MEMBS ADDS-REMOVED
2012	173	83	27		4	0	13	3	1	13
2013	177	70	24	:	5	1	0	2	0	4
2014	177	70	24		0	0	0	0	0	0
2015	185	66	19		4	0	6	2	0	8
2016	188	57	28		1	0	11	5	4	3
2017	188	64	16	:	2	0	2	0	4	0
2018	180	68	16		0	0	7	3	12	-8
2019	186	68	16	:	3	0	4	1	0	6
2020	186	53	7		1	0	4	3	2	0
2021	130	39	6		0	0	0	14	6	-20
2022	130	50	8		D	0	5	5	0	0
YEAR	CURRENT EXPENSES	CAPITAL PAYMENTS	-	TOT OTHER JCC GIVING	TOTAL OCWM	OTHER GIFTS		BASIC SUPP% CURR LOCAL	TOTAL EXPEND	PLEDGES AND OFFERINGS
2012	\$83,386	\$0	\$3,000	\$1,933	\$4,933	\$2,100		3.60		\$87,258
2013	\$97,796	\$0	\$3,000	\$1,178	\$4,178	\$2,000	\$6,178	3.07	\$103,974	\$87,780
2014	\$97,796	\$0	\$3,000	\$750	\$3,750	\$0	\$3,750	3.07	\$101,546	\$0
2015	\$63,061	\$0	\$3,000	\$4,584	\$7,584	\$1,007	\$8,591	4.76	\$71,652	\$99,219
2016	\$93,735	\$982	\$3,000	\$2,371	\$5,371	\$1,441	\$6,812	3.20	\$101,529	\$102,345
2017	\$93,784	\$982	\$3,500	\$1,709	\$5,209	\$2,685	\$7,894	3.73	\$\$101,678	\$107,757
2018	\$102,327	\$982	\$4,000	\$2,009	\$6,009	\$2,368		3.91		\$113,037
2019	\$111,128	\$982	\$4,100	\$2,544	\$6,644	\$3,985		3.69		\$114,160
2020	\$111,730	\$982	\$4,223	\$1,193	\$5,416	\$7,305		3.78	. ,	\$103,890
2021	\$86,572	\$982	\$4,311	\$1,023	\$5,334	\$4,617		4.98		\$108,149
2022	\$58,942	\$0	\$4,311	\$1,280	\$5,591	\$1,329	\$6,920	7.31	\$65,862	\$112,198
% CHANGE	MEMBERS	AVG WEEKLY ATTENDANCE	CHR ED FAITH FORM			OVALS	CURR LOCAL EXPENSES		TOTAL PENDITURE	
2017-2022	-30.85	-21.88	-50.0			25.00	-37.15	7.33	-35.22	
2012-2022	-24.86	-39.76	-70.3	7 -70.59		25.00	-29.31	13.34	-27.16	






Church#: 860830

Assoc:	836	Schedule: 0	Congregational	UCC			Evansville	١	VI 53536	
YEAR	MEMBERS	AVG WEEKLY ATTENDANCE	CHR ED/ FAITH FORM	CONFIRMATIO	N CO	NFESSION	TRANSFER OR REAFFIRM	DEATHS OR TRANS OUT	OTHER LOSSES	NET MEMBS ADDS-REMOVED
2012	208	85	39		0	0	0	5	8	-13
2013	189	75	25		0	6	0	5	20	-19
2014	185	64	17		0	0	0	4	0	-4
2015	164	59	20		2	0	3	6	20	-21
2016	136	51	20		0	0	1	9	20	-28
2017	135	47	20		3	2	0	6	0	-1
2018	134	43	11		0	0	1	1	1	-1
2019	106	37	6		0	0	0	6	24	-30
2020	114	30	2		3	0	0	5	0	-2
2021	110	29	3		0	0	0	4	0	-4
2022	110	30	3		0	0	0	0	0	0
YEAR	CURRENT EXPENSES	CAPITAL PAYMENTS	-	TOT OTHER ICC GIVING	TOTAL OCWM	OTHER GIFTS		BASIC SUPP%	, TOTAL EXPEND	PLEDGES AND OFFERINGS
2012	\$132,942	\$0	\$10,500	\$2,067	\$12,567	\$415		7.90		
2013	\$143,442	\$0	\$10,710	\$2,019	\$12,729	\$380		7.47		\$139,299
2014	\$138,802	\$0	\$7,692	\$2,514	\$10,206	\$531		5.54	\$149,539	\$113,877
2015	\$131,408	\$0	\$6,000	\$3,560	\$9,560	\$517	\$10,077	4.57	7 \$141,485	\$124,171
2016	\$136,560	\$3,102	\$5,000	\$3,198	\$8,198	\$300	\$8,498	3.66	\$\$148,160	\$133,025
2017	\$129,893	\$36,165	\$5,000	\$1,444	\$6,444	\$C	\$6,444	3.85	5 \$136,337	\$114,110
2018	\$121,078	\$26,133	\$5,412	\$11,131	\$16,543	\$1,213	\$\$17,756	4.47	7 \$138,834	\$117,085
2019	\$108,367	\$1,380	\$5,500	\$13,223	\$18,723	\$713	\$\$19,436	5.08	\$127,803	\$118,253
2020	\$110,961	\$8,617	\$5,500	\$9,363	\$14,863	\$25		4.96		
2021	\$97,986	\$0	\$5,500	\$651	\$6,151	\$C		5.61		\$111,474
2022	\$108,577	\$0	\$5,500	\$427	\$5,927	\$100	\$6,027	5.07	7 \$114,604	\$105,498
% CHANGE	E MEMBERS	AVG WEEKLY ATTENDANCE	CHR ED FAITH FORM		REM	TOTAL IOVALS	CURR LOCAL EXPENSES	TOTAL OCWM EX	TOTAL PENDITURE	
2017-2022	-18.52		-85.00			-100.00	-16.41	-8.02	-15.94	
2012-2022	-47.12	-64.71	-92.31	1 0.00		-100.00	-18.33	-52.84	-21.46	





Assoc:	832	Schedule: 0	Saint Martin's U	JCC			Fredonia	V	/I 53021	
YEAR	MEMBERS	AVG WEEKLY ATTENDANCE	CHR ED/ FAITH FORM	CONFIRMATION	N CONFES		TRANSFER OR REAFFIRM	DEATHS OR TRANS OUT	OTHER LOSSES	NET MEMBS ADDS-REMOVED
2012	53	25	0	(C	0	0	0	0	0
2013	53	25	0	(C	0	0	0	0	0
2014	53	25	0	(C	0	0	0	0	0
2015	53	25	0	(C	0	0	0	0	0
2016	53	25	0	(C	0	0	0	0	0
2017	53	25	0	(D	0	0	0	0	0
2018	53	25	0	(C	0	0	0	0	0
2019	53	25	0	(C	0	0	0	0	0
2020	53	25	0	(C	0	0	0	0	0
2021	53	25	0	(C	0	0	0	0	0
2022	53	25	0	(C	0	0	0	0	0
YEAR	CURRENT EXPENSES	CAPITAL PAYMENTS		TOT OTHER ICC GIVING	TOTAL OCWM	OTHER GIFTS	WIDER MISSION	BASIC SUPP%	TOTAL EXPEND	PLEDGES AND OFFERINGS
2012	\$32,800	\$0	\$1,500	\$750	\$2,250	\$0	\$2,250	4.57	\$35,050	\$0
2013	\$32,800	\$0	\$1,500	\$617	\$2,117	\$0	\$2,117	4.57	\$34,917	\$0
2014	\$32,800	\$0	\$1,500	\$660	\$2,160	\$0	\$2,160	4.57	\$34,960	\$0
2015	\$32,800	\$0	\$1,500	\$584	\$2,084	\$0	\$2,084	4.57	\$34,884	\$0
2016	\$32,800	\$0	\$1,500	\$846	\$2,346	\$0	\$2,346	4.57	\$35,146	\$0
2017	\$32,800	\$0	\$1,500	\$519	\$2,019	\$0	\$2,019	4.57	\$34,819	\$0
2018	\$32,800	\$0	\$1,500	\$446	\$1,946	\$0	\$1,946	4.57	\$34,746	\$0
2019	\$32,800	\$0	\$1,500	\$600	\$2,100	\$0	\$2,100	4.57	\$34,900	\$0
2020	\$32,800	\$0	\$1,500	\$476	\$1,976	\$0	\$1,976	4.57	\$34,776	\$0
2021	\$32,800	\$0	\$2,400	\$497	\$2,897	\$0	\$2,897	7.32	\$35,697	\$0
2022	\$32,800	\$0	\$2,400	\$0	\$2,400	\$0	\$2,400	7.32	\$35,200	\$0
% CHANGE			CHR ED FAITH FORM	ADDITIONS	TOT/ REMOVAI	LS	URR LOCAL EXPENSES		TOTAL PENDITURE	
2017-2022	0.00		0.00			00	0.00	18.87	1.09	
2012-2022	0.00	0.00	0.00	0.00	0.	00	0.00	6.67	0.43	





Assoc:	836	Schedule: 0	Memorial Unite	ed Church of Christ	:		Fitchburg	V	VI 53711	
YEAR	MEMBERS	AVG WEEKLY ATTENDANCE	CHR ED/ FAITH FORM	CONFIRMATIO	N COI	NFESSION	TRANSFER OR REAFFIRM	DEATHS OR TRANS OUT	OTHER LOSSES	NET MEMBS ADDS-REMOVED
2012	232	128	101		8	2	9	3	5	11
2013	225	130	107		0	0	15	5	17	-7
2014	198	118	110		4	1	14	1	45	-27
2015	199	125	133		0	0	13	12	0	1
2016	207	133	138		3	0	19	2	12	8
2017	187	119	125		0	1	0	6	15	-20
2018	183	114	97		5	0	11	9	11	-4
2019	175	104	109		0	0	12	8	12	-8
2020	173	108	96		2	4	3	11	0	-2
2021	161	40	37		0	0	0	2	10	-12
2022	160	45	28		0	8	0	9	0	-1
	CURRENT	CAPITAL		TOT OTHER	TOTAL	OTHER		BASIC SUPP%		PLEDGES AND
YEAR	EXPENSES	PAYMENTS			OCWM	GIFTS			TOTAL EXPEND	OFFERINGS
2012	\$244,246	\$17,537	\$7,653		\$11,741	\$22,973		3.13		\$247,594
2013	\$249,358	\$17,435	\$7,587		\$11,454	\$16,653		3.04		\$250,133
2014	\$238,045	\$17,537	\$7,852		\$13,898	\$26,163		3.30		\$245,553
2015	\$241,254	\$17,537	\$7,894		\$31,371	\$38,084		3.27		\$244,763
2016	\$260,409	\$17,537	\$8,052		\$17,348	\$11,393		3.09		\$256,681
2017	\$251,481	\$17,186	\$8,213		\$16,804	\$36,214		3.27		\$250,105
2018	\$217,557	\$91,788	\$8,377 \$8,545		\$17,069	\$21,793		3.85		\$322,692
2019	\$227,640	\$21,850	\$8,545		\$18,045	\$25,009	. ,	3.75		\$263,650
2020 2021	\$234,616 \$247,287	\$62,829	\$8,716 \$0,152		\$11,409	\$30,112 \$46,816		3.72 3.70		\$249,609 \$253,020
2021	\$247,287 \$265,887	\$1,600 \$137,872	\$9,152 \$9,152	\$3,040 \$730	\$12,192 \$9,882	\$46,816 \$27,942		3.44	. ,	\$253,929 \$235,004
2022	\$203,007	φ137,07Z	φ9,10Z	\$730	φ9,00Z	φz1,942	φ37,024	5.44	\$303,711	ąz35,004
% CHANGE	E MEMBERS	AVG WEEKLY ATTENDANCE	CHR ED FAITH FOR			TOTAL OVALS	CURR LOCAL EXPENSES	TOTAL OCWM EX	TOTAL PENDITURE	
2017-2022	-14.44	-62.18	-77.6	0 700.00		-57.14	5.73	-41.19	-0.26	
2012-2022	-31.03	-64.84	-72.2	8 -57.89		12.50	8.86	-15.83	2.43	



ELEVEN YEAR CHURCH PROFILE BASED ON DATA REPORTED IN UCC YEARBOOKS

Church#: 860870

Assoc:	824	Schedule: 0	Bethel UCC			Fond Du La	с V	/I 54935	
YEAR	MEMBERS	AVG WEEKLY ATTENDANCE	CHR ED/ FAITH FORM	CONFIRMATION	CONFESSION	TRANSFER OR REAFFIRM	DEATHS OR TRANS OUT	OTHER LOSSES	NET MEMBS ADDS-REMOVED
2012	47	35	31	2	0	2	0	0	4
2013	49	30	26	0	0	2	0	0	2
2014	49	35	23	2	0	0	2	0	0
2015	52	35	15	3	0	0	0	0	3
2016	51	35	18	0	0	0	1	0	-1
2017	45	25	10	0	0	1	7	0	-6
2018	45	27	11	0	0	0	0	0	0
2019	45	25	11	0	0	0	0	0	0
2020	45	25	11	0	0	0	0	0	0
2021	45	21	2	0	0	0	0	0	0
2022	45	21	2	0	0	0	0	0	0
	CURRENT	CAPITAL	BASIC		TOTAL OTHE		BASIC SUPP%		PLEDGES AND
YEAR	EXPENSES	PAYMENTS	SUPPORT		OCWM GIF	TS MISSION		TOTAL EXPEND	
2012	\$30,005	\$28,029	\$1,600	\$136	\$1,736 \$4	00 \$2,136	5.33	\$60,170	\$17,488
2012	¢00 700	¢0	¢1 200	\$240	¢1 440	¢0 ¢1 440	1 10	¢20 172	¢6 152

EXPENSES	FAIWENTS	JUFFORI			GIFTS	MISSION	CORK LOCAL	. TOTAL EXPEND	OFFERINGS
\$30,005	\$28,029	\$1,600	\$136	\$1,736	\$400	\$2,136	5.33	\$60,170	\$17,488
\$28,733	\$0	\$1,200	\$240	\$1,440	\$0	\$1,440	4.18	\$\$30,173	\$6,153
\$20,618	\$0	\$1,000	\$1,060	\$2,060	\$0	\$2,060	4.85	\$22,678	\$27,932
\$21,218	\$0	\$500	\$125	\$625	\$400	\$1,025	2.36	\$22,243	\$21,974
\$26,607	\$0	\$500	\$609	\$1,109	\$0	\$1,109	1.88	\$\$27,716	\$21,673
\$18,233	\$0	\$500	\$280	\$780	\$0	\$780	2.74	\$19,013	\$20,307
\$19,020	\$0	\$500	\$45	\$545	\$100	\$645	2.63	\$\$19,665	\$20,507
\$30,612	\$0	\$500	\$127	\$627	\$300	\$927	1.63	\$\$31,539	\$19,930
\$30,612	\$0	\$0	\$53	\$53	\$0	\$53	0.00	\$30,665	\$0
\$17,186	\$0	\$500	\$153	\$653	\$950	\$1,603	2.91	\$18,789	\$18,353
\$17,186	\$0	\$500	\$70	\$570	\$0	\$570	2.91	\$17,756	\$0
	AVG WEEKLY	CHR E	D/ TOTAL	то	TAL CU	IRR LOCAL	TOTAL	TOTAL	
MEMBERS	ATTENDANCE	FAITH FOR	M ADDITIONS	REMOV	ALS I	EXPENSES	OCWM EX	PENDITURE	
0.00	-16.00	-80.0	-100.00	-10	0.00	-5.74	-26.92	-6.61	
-4.26	-40.00	-93.5	-100.00	(0.00	-42.72	-67.17	-70.49	
	\$28,733 \$20,618 \$21,218 \$26,607 \$18,233 \$19,020 \$30,612 \$30,612 \$17,186 \$17,186 \$17,186 \$17,186	\$30,005 \$28,029 \$28,733 \$0 \$20,618 \$0 \$21,218 \$0 \$26,607 \$0 \$18,233 \$0 \$19,020 \$0 \$30,612 \$0 \$30,612 \$0 \$17,186 \$0 \$17,186 \$0 \$0,000 -16.00	\$30,005 \$28,029 \$1,600 \$28,733 \$0 \$1,200 \$20,618 \$0 \$1,000 \$21,218 \$0 \$500 \$26,607 \$0 \$500 \$18,233 \$0 \$500 \$19,020 \$0 \$500 \$30,612 \$0 \$500 \$30,612 \$0 \$500 \$17,186 \$0 \$500 \$17,186 \$0 \$500 \$17,186 \$0 \$500 \$17,186 \$0 \$500 \$17,186 \$0 \$500 \$17,186 \$0 \$500 \$17,186 \$0 \$500 \$0,00 -16.00 -80.00	\$30,005 \$28,029 \$1,600 \$136 \$28,733 \$0 \$1,200 \$240 \$20,618 \$0 \$1,000 \$1,060 \$21,218 \$0 \$500 \$125 \$26,607 \$0 \$500 \$609 \$18,233 \$0 \$500 \$280 \$19,020 \$0 \$500 \$45 \$30,612 \$0 \$500 \$127 \$30,612 \$0 \$500 \$127 \$30,612 \$0 \$500 \$127 \$30,612 \$0 \$500 \$127 \$30,612 \$0 \$500 \$127 \$30,612 \$0 \$500 \$153 \$17,186 \$0 \$500 \$153 \$17,186 \$0 \$500 \$70 MEMBERS AVG WEEKLY CHR ED/ TOTAL \$0.00 -16.00 -80.00 -100.00	\$30,005 \$28,029 \$1,600 \$136 \$1,736 \$28,733 \$0 \$1,200 \$240 \$1,440 \$20,618 \$0 \$1,000 \$1,060 \$2,060 \$21,218 \$0 \$500 \$125 \$625 \$26,607 \$0 \$500 \$609 \$1,109 \$18,233 \$0 \$500 \$280 \$780 \$19,020 \$0 \$500 \$45 \$545 \$30,612 \$0 \$500 \$127 \$627 \$30,612 \$0 \$500 \$127 \$627 \$30,612 \$0 \$500 \$127 \$627 \$30,612 \$0 \$500 \$153 \$53 \$17,186 \$0 \$500 \$153 \$653 \$17,186 \$0 \$500 \$70 \$570 MEMBERS AVG WEEKLY CHR ED/ TOTAL TOAL TOAL 0.00 -16.00 -80.00 -100.00 -10 -10	\$30,005 \$28,029 \$1,600 \$136 \$1,736 \$400 \$28,733 \$0 \$1,200 \$240 \$1,440 \$0 \$20,618 \$0 \$1,000 \$1,060 \$2,060 \$0 \$21,218 \$0 \$500 \$125 \$625 \$400 \$26,607 \$0 \$500 \$609 \$1,109 \$0 \$18,233 \$0 \$500 \$280 \$780 \$0 \$19,020 \$0 \$500 \$45 \$545 \$100 \$30,612 \$0 \$500 \$127 \$627 \$300 \$30,612 \$0 \$500 \$127 \$627 \$300 \$30,612 \$0 \$500 \$153 \$653 \$950 \$17,186 \$0 \$500 \$153 \$653 \$950 \$17,186 \$0 \$500 \$70 \$570 \$0 MEMBERS AVG WEEKLY CHR ED/ TOTAL TOTAL REMOVALS removals 0.00 -16.00 -80.00 -100.00 -100.00 -100.00 -100.00	\$30,005 \$28,029 \$1,600 \$136 \$1,736 \$400 \$2,136 \$28,733 \$00 \$1,200 \$240 \$1,440 \$0 \$1,440 \$20,618 \$00 \$1,000 \$1,060 \$2,060 \$0 \$2,060 \$21,218 \$00 \$500 \$125 \$625 \$400 \$1,025 \$26,607 \$00 \$500 \$609 \$1,109 \$0 \$1,025 \$26,607 \$00 \$500 \$609 \$1,109 \$0 \$1,025 \$26,607 \$00 \$500 \$280 \$780 \$0 \$1,025 \$18,233 \$00 \$500 \$280 \$780 \$0 \$780 \$19,020 \$0 \$500 \$455 \$100 \$645 \$30,612 \$0 \$500 \$127 \$627 \$300 \$927 \$30,612 \$0 \$500 \$153 \$653 \$950 \$1,603 \$17,186 \$0 \$500 \$153 \$653 \$950 \$1,603 \$17,186 \$0 \$500 \$70 <td< td=""><td>\$30,005 \$28,029 \$1,600 \$136 \$1,736 \$400 \$2,136 5.33 \$28,733 \$0 \$1,200 \$240 \$1,440 \$0 \$1,440 4.18 \$20,618 \$0 \$1,000 \$1,060 \$2,060 \$0 \$2,060 4.85 \$21,218 \$0 \$500 \$125 \$625 \$400 \$1,025 2.36 \$26,607 \$0 \$500 \$609 \$1,109 \$0 \$1,109 1.88 \$18,233 \$0 \$500 \$280 \$780 \$0 \$780 2.74 \$19,020 \$0 \$500 \$455 \$545 \$100 \$645 2.63 \$30,612 \$0 \$500 \$127 \$627 \$300 \$927 1.63 \$30,612 \$0 \$500 \$127 \$627 \$300 \$927 1.63 \$30,612 \$0 \$500 \$127 \$627 \$300 \$927 1.63 \$17,186 \$0 \$500 \$127 \$627 \$300 \$53 0.00 \$17,186</td><td>\$30,005 \$28,029 \$1,600 \$136 \$1,736 \$400 \$2,136 5.33 \$60,170 \$28,733 \$0 \$1,200 \$240 \$1,440 \$0 \$1,440</td></td<>	\$30,005 \$28,029 \$1,600 \$136 \$1,736 \$400 \$2,136 5.33 \$28,733 \$0 \$1,200 \$240 \$1,440 \$0 \$1,440 4.18 \$20,618 \$0 \$1,000 \$1,060 \$2,060 \$0 \$2,060 4.85 \$21,218 \$0 \$500 \$125 \$625 \$400 \$1,025 2.36 \$26,607 \$0 \$500 \$609 \$1,109 \$0 \$1,109 1.88 \$18,233 \$0 \$500 \$280 \$780 \$0 \$780 2.74 \$19,020 \$0 \$500 \$455 \$545 \$100 \$645 2.63 \$30,612 \$0 \$500 \$127 \$627 \$300 \$927 1.63 \$30,612 \$0 \$500 \$127 \$627 \$300 \$927 1.63 \$30,612 \$0 \$500 \$127 \$627 \$300 \$927 1.63 \$17,186 \$0 \$500 \$127 \$627 \$300 \$53 0.00 \$17,186	\$30,005 \$28,029 \$1,600 \$136 \$1,736 \$400 \$2,136 5.33 \$60,170 \$28,733 \$0 \$1,200 \$240 \$1,440 \$0 \$1,440



ELEVEN YEAR CHURCH PROFILE BASED ON DATA REPORTED IN UCC YEARBOOKS

Assoc:	824	Schedule: 0	Church of Peac	ce UCC			Fond Du Lac	V	VI 54935	
YEAR	MEMBERS	AVG WEEKLY ATTENDANCE	CHR ED/ FAITH FORM	CONFIRMATIO	N CON	NFESSION	TRANSFER OR REAFFIRM	DEATHS OR TRANS OUT	OTHER LOSSES	NET MEMBS ADDS-REMOVED
2012	809	187	77		8	11	1	30	51	-61
2013	623	237	92		9	4	0	38	161	-186
2014	645	220	99		7	11	22	14	165	-139
2015	612	211	73		3	8	0	14	30	-33
2016	568	188	95		8	11	0	10	53	-44
2017	554	165	85		8	0	3	25	0	-14
2018	510	125	80		3	0	0	18	29	-44
2019	499	141	38		4	4	0	17	4	-13
2020	501	70	30		3	3	8	8	4	2
2021	491	63	31		3	9	1	16	7	-10
2022	478	77	27		0	1	1	15	0	-13
YEAR	CURRENT EXPENSES	CAPITAL PAYMENTS		TOT OTHER JCC GIVING	TOTAL OCWM	OTHER GIFTS		BASIC SUPP%	TOTAL EXPEND	PLEDGES AND OFFERINGS
2012	\$271,668	S0	\$17,179	\$1,960	\$19,139	\$19,448		6.32		
2012	\$275,890	\$0 \$0	\$16,383	\$2,809	\$19,139 \$19,192	\$18,740		5.94		
2010	\$258,259	\$0 \$0	\$18,345	\$2,109	\$20,454	¢10,740 \$0		7.10		\$402,083
2015	\$249,767	\$0 \$0	\$19,874	\$22,770	\$42,644	\$0 \$0		7.96		\$254,500
2016	\$261,770	\$288,500	\$11,618	\$4,964	\$16,582	\$0		4.44		
2017	\$263,536	\$279,296	\$11,204	\$4,187	\$15,391	\$0		4.25		\$328,582
2018	\$249,000	\$279,296	\$11,095	\$1,649	\$12,744	\$0		4.46		\$450,572
2019	\$219,592	\$123,804	\$8,901	\$1,400	\$10,301	\$0	\$10,301	4.05	\$229,893	\$230,440
2020	\$219,592	\$81,512	\$13,321	\$365	\$13,686	\$0	\$13,686	6.07	\$233,278	\$244,850
2021	\$231,494	\$87,600	\$10,344	\$2,148	\$12,492	\$0	\$12,492	4.47	\$243,986	\$215,412
2022	\$231,494	\$0	\$9,843	\$1,034	\$10,877	\$0	\$10,877	4.25	\$242,371	\$116,395
% CHANGE	E MEMBERS	AVG WEEKLY ATTENDANCE	CHR ED FAITH FORM			TOTAL OVALS	CURR LOCAL EXPENSES	TOTAL OCWM EX	TOTAL PENDITURE	
2017-2022	-13.72		-68.24			-40.00	-12.16	-29.33	-13.11	
2012-2022	-40.91	-58.82	-64.94	4 -90.00		-81.48	-14.79	-43.17	-21.88	



ELEVEN YEAR CHURCH PROFILE BASED ON DATA REPORTED IN UCC YEARBOOKS

Church#: 860890

Assoc:	824	Schedule: 0	Pilgrim UCC				Fond Du Lac	V	/I 54935	
YEAR	MEMBERS	AVG WEEKLY ATTENDANCE	CHR ED/ FAITH FORM	CONFIRMATIO	N CON	FESSION	TRANSFER OR REAFFIRM	DEATHS OR TRANS OUT	OTHER LOSSES	NET MEMBS ADDS-REMOVED
2012	300	109	0		0	0	7	3	7	-3
2013	300	101	96		5	11	0	4	12	0
2014	218	93	91		8	0	2	8	84	-82
2015	196	89	90		7	6	0	5	30	-22
2016	183	82	94		0	0	8	7	14	-13
2017	196	78	35		8	10	0	3	2	13
2018	186	85	45		4	0	0	7	7	-10
2019	183	79	33		0	0	3	2	4	-3
2020	183	79	33		0	0	0	0	0	0
2021	179	44	0		0	0	4	8	0	-4
2022	223	72	47		3	6	3	8	1	3
YEAR	CURRENT EXPENSES	CAPITAL PAYMENTS	BASIC SUPPORT	TOT OTHER UCC GIVING	TOTAL OCWM	OTHER GIFTS		BASIC SUPP% CURR LOCAL	TOTAL EXPEND	PLEDGES AND OFFERINGS
2012	\$177,681	\$0	\$11,900	\$6,011	\$17,911	\$5,620		6.70		
2013	\$86,251	\$0	\$12,000	\$5,330	\$17,330	\$0	\$17,330	13.91	\$103,581	\$209,311
2014	\$229,708	\$0	\$12,000	\$4,180	\$16,180	\$0	\$16,180	5.22	\$245,888	\$214,903

2012	ψ177,001	ΨΟ	ψ11,500	ψ0,011	ψ 17,011	ψ0,020	φ20,001		0.70	ΨΖΟΤ,ΖΤΖ	φ210,000
2013	\$86,251	\$0	\$12,000	\$5,330	\$17,330	\$C	\$17,330		13.91	\$103,581	\$209,311
2014	\$229,708	\$0	\$12,000	\$4,180	\$16,180	\$C	\$16,180		5.22	\$245,888	\$214,903
2015	\$226,167	\$0	\$14,000	\$17,671	\$31,671	\$C	\$31,671		6.19	\$257,838	\$217,497
2016	\$212,358	\$0	\$13,000	\$23,761	\$36,761	\$C	\$36,761		6.12	\$249,119	\$211,622
2017	\$212,358	\$0	\$15,000	\$4,230	\$19,230	\$0	\$19,230		7.06	\$231,588	\$0
2018	\$220,635	\$0	\$15,000	\$4,515	\$19,515	\$C	\$19,515		6.80	\$240,150	\$198,415
2019	\$223,418	\$0	\$10,500	\$5,745	\$16,245	\$10,735	\$\$26,980		4.70	\$250,398	\$194,924
2020	\$223,418	\$0	\$10,000	\$3,420	\$13,420	\$0	\$13,420		4.48	\$236,838	\$0
2021	\$198,637	\$0	\$10,500	\$500	\$11,000	\$C	\$11,000		5.29	\$209,637	\$190,830
2022	\$217,008	\$0	\$10,500	\$13,956	\$24,456	\$13,922	\$38,378		4.84	\$255,386	\$181,750
		AVG WEEKLY	CHR ED/	TOTAL	т	OTAL	CURR LOCAL	TOTAL		TOTAL	
% CHANGE	MEMBERS	ATTENDANCE	FAITH FORM	ADDITIONS	REMO	VALS	EXPENSES	OCWM	EXPE	NDITURE	
2017-2022	13.78	-7.69	34.29	-33.33		80.00	2.19	27.18		10.28	
2012-2022	-25.67	-33.94	0.00	71.43	-	-10.00	22.13	36.54		26.92	

ELEVEN YEAR CHURCH PROFILE BASED ON DATA REPORTED IN UCC YEARBOOKS



Assoc:	832	Schedule: 0	Community Ch	urch of Fontana U	СС		Fontana	V	/I 53125	
YEAR	MEMBERS	AVG WEEKLY ATTENDANCE	CHR ED/ FAITH FORM	CONFIRMATION		NFESSION	TRANSFER OR REAFFIRM	DEATHS OR TRANS OUT	OTHER LOSSES	NET MEMBS ADDS-REMOVED
2012	173	67	23		0	0	7	8	4	-5
2013	167	65	23		0	0	0	2	4	-6
2014	172	66	18		0	0	6	1	0	5
2015	142	68	40		0	0	7	2	35	-30
2016	146	63	43		6	0	2	4	0	4
2017	147	61	27		0	0	3	2	0	1
2018	145	62	27		4	0	0	5	1	-2
2019	144	51	24		0	0	0	1	0	-1
2020	140	30	24		0	0	0	4	0	-4
2021	132	29	9		0	0	1	9	0	-8
2022	135	28	7		4	0	0	1	0	3
YEAR	CURRENT EXPENSES	CAPITAL PAYMENTS		TOT OTHER JCC GIVING	TOTAL OCWM			BASIC SUPP%	TOTAL EXPEND	PLEDGES AND OFFERINGS
2012	\$148,552	\$7,380	\$0	\$808	\$808	\$4,170		0.00		
2013	\$150,532	\$38,000	\$2,250	\$1,725	\$3,975	\$2,125		1.49		
2014	\$147,753	\$0	\$3,000	\$6,782	\$9,782	\$1,000	\$10,782	2.03	\$158,535	\$88,867
2015	\$187,732	\$0	\$3,000	\$13,139	\$16,139	\$0	\$16,139	1.60	\$203,871	\$131,597
2016	\$177,574	\$0	\$3,000	\$4,548	\$7,548	\$2,461	\$10,009	1.69	\$187,583	\$126,247
2017	\$182,691	\$0	\$3,000	\$801	\$3,801	\$608	\$4,409	1.64	\$187,100	\$114,897
2018	\$190,392	\$0	\$3,060	\$521	\$3,581	\$0) \$3,581	1.61	\$193,973	\$138,573
2019	\$188,512	\$0	\$3,210	\$185	\$3,395	\$0) \$3,395	1.70	\$191,907	\$108,973
2020	\$151,072	\$0	\$3,302	\$120	\$3,422	\$0		2.19		\$92,366
2021	\$141,408	\$0	\$3,250	\$1,910	\$5,160	\$0		2.30	\$146,568	\$92,707
2022	\$102,055	\$12,421	\$3,575	\$125	\$3,700	\$172	\$3,872	3.50	\$105,927	\$111,287
% CHANGE	E MEMBERS	AVG WEEKLY ATTENDANCE	CHR ED FAITH FORM			TOTAL OVALS	CURR LOCAL EXPENSES	TOTAL OCWM EX	TOTAL PENDITURE	
2017-2022	-8.16	-54.10	-74.0			-50.00	-44.14	-2.66	-43.38	
2012-2022	-21.97	-58.21	-69.5	7 -42.86		-91.67	-31.30	357.92	-34.17	



ELEVEN YEAR CHURCH PROFILE BASED ON DATA REPORTED IN UCC YEARBOOKS

Church#: 860920

Assoc:	836	Schedule: 0	First Congrega	ational UCC			Fort Atkinson	V	/I 53538	
YEAR	MEMBERS	AVG WEEKLY ATTENDANCE	CHR ED/ FAITH FORM	CONFIRMATIO	N CO	NFESSION	TRANSFER OR REAFFIRM	DEATHS OR TRANS OUT	OTHER LOSSES	NET MEMBS ADDS-REMOVED
2012	426	121	49		0	0	10	6	4	0
2013	389	115	69		5	1	6	4	45	-37
2014	395	118	66		9	0	8	11	0	6
2015	389	110	56		0	0	11	14	3	-6
2016	384	111	68		4	0	6	10	5	-5
2017	381	106	65		0	0	2	5	0	-3
2018	339	100	63		6	0	3	11	40	-42
2019	337	88	75		0	0	7	7	2	-2
2020	337	88	75		0	0	0	0	0	0
2021	334	45	27		0	0	2	5	0	-3
2022	327	57	3		3	0	1	5	0	-1
YEAR	CURRENT EXPENSES	CAPITAL PAYMENTS	-	TOT OTHER UCC GIVING	TOTAL OCWM	OTHER GIFTS		BASIC SUPP%	TOTAL EXPEND	PLEDGES AND OFFERINGS
2012	\$232,590	\$0	\$6,800	\$2,443	\$9,243	\$16,676		2.92		\$226,851
2013	\$240,318	\$0	\$5,200	\$1,644	\$6,844	\$16,121		2.16		\$212,945
2014	\$254,211	\$0	\$5,200	\$2,619	\$7,819	\$9,127		2.05		\$214,878
2015	\$253,949	\$0	\$5,350	\$3,223	\$8,573	\$2,485	\$11,058	2.11	\$265,007	\$211,438
2016	\$243,818	\$0	\$5,000	\$4,560	\$9,560	\$862	\$10,422	2.05	\$254,240	\$221,120
2017	\$264,363	\$0	\$5,400	\$4,050	\$9,450	\$5,355	\$14,805	2.04	\$279,168	\$235,150
2018	\$283,170	\$0	\$5,200	\$3,531	\$8,731	\$4,668	\$13,399	1.84	\$296,569	\$210,853
2019	\$265,283	\$0	\$5,000	\$2,148	\$7,148	\$3,945	\$11,093	1.88	\$276,376	\$237,604
2020	\$265,283	\$0	\$5,000	\$3,850	\$8,850	\$0	\$8,850	1.88	\$274,133	\$0
2021	\$261,253	\$0	\$5,045	\$2,665	\$7,710	\$7,312	\$15,022	1.93	\$276,275	\$223,005
2022	\$259,688	\$0	\$5,150	\$8,353	\$13,503	\$3,908	\$17,411	1.98	\$277,099	\$219,280
% CHANGE	MEMBERS	AVG WEEKLY ATTENDANCE	CHR EI FAITH FORI		REM	TOTAL IOVALS	CURR LOCAL EXPENSES	TOTAL OCWM EX	TOTAL PENDITURE	
2017-2022	-14.17	-46.23	-95.3	8 100.00		0.00	-1.77	42.89	-0.74	
2012-2022	-23.24	-52.89	-93.8	-60.00		-50.00	11.65	46.09	7.19	



ELEVEN YEAR CHURCH PROFILE BASED ON DATA REPORTED IN UCC YEARBOOKS

Church#: 860925

Assoc:	836	Schedule: 0	Grace United C	Church			Fort Atkinson	V	VI 53538	
YEAR	MEMBERS	AVG WEEKLY ATTENDANCE	CHR ED/ FAITH FORM	CONFIRMATION		NFESSION	TRANSFER OR REAFFIRM	DEATHS OR TRANS OUT	OTHER LOSSES	NET MEMBS ADDS-REMOVED
2012	30	35	0		0	0	2	5	0	-3
2013	34	35	10		0	4	0	0	0	4
2014	38	35	12		1	0	4	1	0	4
2015	33	30	12		0	0	0	0	5	-5
2016	35	30	13	:	3	0	1	2	0	2
2017	34	30	13		0	0	1	2	0	-1
2018	31	30	7		0	1	0	4	0	-3
2019	32	32	10	:	2	0	6	1	6	1
2020	31	32	10		0	0	0	0	0	0
2021	32	24	0		0	0	2	2	0	0
2022	31	25	0		0	0	0	1	0	-1
	CURRENT	CAPITAL		TOT OTHER	TOTAL	OTHER	WIDER	BASIC SUPP%		PLEDGES AND
YEAR	EXPENSES	PAYMENTS		JCC GIVING	OCWM	GIFTS			TOTAL EXPEND	OFFERINGS
2012	\$51,797	\$0	\$0	\$0	\$0	\$0		0.00		\$65,885
2013	\$51,797	\$0	\$0	\$192	\$192	\$24,602		0.00		\$69,200
2014	\$52,598	\$0	\$750	\$0	\$750	\$19,585		1.43		\$50,273
2015	\$52,222	\$13,008	\$750	\$93	\$843	\$0		1.44		\$77,401
2016	\$58,404	\$0	\$0	\$0	\$0	\$12,712		0.00		\$65,050
2017	\$54,630	\$0	\$400	\$0 \$0	\$400	\$22,520	. ,	0.73	. ,	\$58,718
2018	\$47,594	\$0	\$600	\$0 \$0	\$600	\$18,128		1.26		
2019	\$61,663	\$0	\$600	\$0	\$600	\$0		0.97		\$62,218
2020	\$65,305	\$7,572	\$600	\$600	\$1,200	\$14,415		0.92		\$55,811
2021	\$60,052	\$0 \$0	\$0	\$0 #750	\$0	\$0		0.00		\$63,495
2022	\$60,498	\$0	\$750	\$750	\$1,500	\$0	\$1,500	1.24	\$61,998	\$81,144
% CHANGE	E MEMBERS	AVG WEEKLY ATTENDANCE	CHR ED FAITH FORM			TOTAL OVALS	CURR LOCAL EXPENSES	TOTAL OCWM EX	TOTAL PENDITURE	
2017-2022	-8.82	-16.67	-100.00	0 -100.00		-50.00	10.74	275.00	-20.05	
2012-2022	3.33	-28.57	0.00	0 -100.00		-80.00	16.80	0.00	19.69	



ELEVEN YEAR CHURCH PROFILE BASED ON DATA REPORTED IN UCC YEARBOOKS

Assoc:	828	Schedule: 0	Saint John's U	сс			Fountain City	V	VI 54629	
YEAR	MEMBERS	AVG WEEKLY ATTENDANCE	CHR ED/ FAITH FORM	CONFIRMATION		FESSION	TRANSFER OR REAFFIRM	DEATHS OR TRANS OUT	OTHER LOSSES	NET MEMBS ADDS-REMOVED
2012	224	72	72		1	6	0	3	0	4
2013	174	75	30	4	4	0	7	5	56	-50
2014	185	75	30	(D	0	0	0	0	0
2015	195	80	0		1	10	0	1	0	10
2016	199	71	0	(3	2	0	2	2	4
2017	207	75	0	Į	5	6	0	3	0	8
2018	208	76	0	4	1	5	0	6	2	1
2019	208	76	0	()	0	0	0	0	0
2020	208	76	0	(C	0	0	0	0	0
2021	173	30	6	÷	3	0	0	1	37	-35
2022	175	40	19	2	2	0	2	2	0	2
	CURRENT	CAPITAL			TOTAL	OTHER		BASIC SUPP%		PLEDGES AND
YEAR 2012	EXPENSES \$74,726	PAYMENTS \$0	SUPPORT l \$2,685	JCC GIVING \$554	OCWM \$3,239	GIFTS \$349		3.59	TOTAL EXPEND \$78,314	OFFERINGS \$81,525
2012	\$74,720 \$77,923	\$0 \$5,948	\$2,005 \$3,161	\$554 \$652	\$3,239 \$3,813	\$349 \$211		4.06		\$61,525 \$76,808
2013	\$77,923	\$0,940 \$0	\$3,101 \$2,447	\$165	\$2,612	¢211 \$0		3.14		\$0
2014	\$84,605	\$0 \$0	ψ <u>2</u> ,447 \$0	\$92	\$92	\$0 \$0		0.00		\$0 \$0
2016	\$95,298	\$0	\$2,195	\$0	\$2,195	\$0 \$0		2.30		\$0
2017	\$86,135	\$0	\$3,485	\$400	\$3,885	\$0		4.05		\$0
2018	\$94,351	\$7,547	\$0	\$1,688	\$1,688	\$0		0.00		\$0
2019	\$94,351	\$0	\$1,187	\$174	\$1,361	\$0	\$1,361	1.26		\$0
2020	\$94,351	\$0	\$1,660	\$0	\$1,660	\$0	\$1,660	1.76	\$96,011	\$0
2021	\$38,645	\$0	\$200	\$2,690	\$2,890	\$2,892	\$5,782	0.52	\$44,427	\$66,956
2022	\$82,640	\$39,448	\$1,714	\$2,394	\$4,108	\$0	\$4,108	2.07	\$86,748	\$73,712
% CHANGE	E MEMBERS	AVG WEEKLY ATTENDANCE	CHR ED FAITH FORM			TOTAL OVALS	CURR LOCAL EXPENSES	TOTAL OCWM EX	TOTAL PENDITURE	
2017-2022	-15.46		0.0			-33.33	-4.06	5.74	-3.63	
2012-2022	-21.88	-44.44	-73.6	1 -42.86		-33.33	10.59	26.83	10.77	

ELEVEN YEAR CHURCH PROFILE BASED ON DATA REPORTED IN UCC YEARBOOKS



Assoc:	824	Schedule: 0	Hope United C	Church of Christ			Fremont	V	/I 54940	
YEAR	MEMBERS	AVG WEEKLY ATTENDANCE	CHR ED/ FAITH FORM	CONFIRMATIO	N COI	NFESSION	TRANSFER OR REAFFIRM	DEATHS OR TRANS OUT	OTHER LOSSES	NET MEMBS ADDS-REMOVED
2012	222	104	30		4	0	18	5	0	17
2013	228	105	28		7	0	4	5	0	6
2014	235	100	21		5	9	0	3	4	7
2015	225	100	22		0	3	1	6	8	-10
2016	223	100	22		2	8	0	2	10	-2
2017	231	96	20		2	6	2	2	0	8
2018	224	76	21		4	5	0	2	14	-7
2019	218	81	25		0	0	6	8	4	-6
2020	199	68	16		4	2	0	3	22	-19
2021	196	49	18		0	0	2	5	0	-3
2022	188	56	21		3	4	0	10	5	-8
YEAR	CURRENT EXPENSES	CAPITAL PAYMENTS		TOT OTHER UCC GIVING	TOTAL OCWM	OTHER GIFTS			TOTAL EXPEND	PLEDGES AND OFFERINGS
2012	\$121,408	\$0	\$8,780	\$3,227	\$12,007	\$8,386		7.23		\$124,510
2013	\$129,269	\$0	\$7,312	\$4,851	\$12,163	\$4,852		5.66	. ,	\$127,841
2014	\$135,132	\$0	\$8,303	\$1,712	\$10,015	\$6,307		6.14		\$128,566
2015	\$132,814	\$0	\$9,180	\$10,150	\$19,330	\$8,602		6.91	\$160,746	\$147,446
2016	\$153,435	\$0	\$9,095	\$15,237	\$24,332	\$9,560	\$33,892	5.93	\$187,327	\$152,647
2017	\$147,670	\$0	\$11,350	\$2,840	\$14,190	\$8,810	\$23,000	7.69	\$170,670	\$154,725
2018	\$157,501	\$0	\$12,790	\$3,135	\$15,925	\$7,832	\$23,757	8.12	\$181,258	\$149,805
2019	\$171,686	\$0	\$15,952	\$3,265	\$19,217	\$7,046	\$26,263	9.29	\$197,949	\$139,286
2020	\$152,659	\$0	\$12,620	\$2,975	\$15,595	\$4,200	\$19,795	8.27	\$172,454	\$142,691
2021	\$160,711	\$0	\$7,265	\$3,255	\$10,520	\$9,670	\$20,190	4.52	\$180,901	\$137,584
2022	\$116,652	\$0	\$5,215	\$6,355	\$11,570	\$5,145	\$16,715	4.47	\$133,367	\$133,550
% CHANGE	E MEMBERS	AVG WEEKLY ATTENDANCE	CHR EE FAITH FORI			TOTAL OVALS	CURR LOCAL EXPENSES	TOTAL OCWM EX	TOTAL PENDITURE	
2017-2022	-18.61	-41.67	5.0			650.00	-21.00	-18.46	-21.86	
2012-2022	-15.32	-46.15	-30.0	-68.18		200.00	-3.92	-3.64	-5.95	

ELEVEN YEAR CHURCH PROFILE BASED ON DATA REPORTED IN UCC YEARBOOKS



Assoc:	832	Schedule: 0	First Congrega	ational Church of Ge	enesee UC	C, Inc.	Genesee	N	VI 53149	
YEAR	MEMBERS	AVG WEEKLY ATTENDANCE	CHR ED/ FAITH FORM	CONFIRMATION		FESSION	TRANSFER OR REAFFIRM	DEATHS OR TRANS OUT	OTHER LOSSES	NET MEMBS ADDS-REMOVED
2012	76	40	17	()	5	0	0	0	5
2013	76	47	23		2	0	6	5	3	0
2014	72	45	17	2	4	0	2	10	0	-4
2015	72	42	17	(C	0	0	0	0	0
2016	74	30	7	(D	0	2	0	0	2
2017	74	35	8	(D	0	2	0	0	2
2018	71	35	5	(D	0	0	1	0	-1
2019	57	31	7	3	3	0	0	0	17	-14
2020	52	19	2	(D	0	0	2	3	-5
2021	48	16	2	()	0	0	2	2	-4
2022	36	17	2	()	0	0	1	11	-12
	CURRENT	CAPITAL	BASIC	TOT OTHER	TOTAL	OTHER	WIDER	BASIC SUPP%	, 0	PLEDGES AND
YEAR	EXPENSES	PAYMENTS	-		OCWM	GIFTS			TOTAL EXPEND	
2012	\$44,775	\$0	\$600	\$193	\$793	\$50	\$843	1.34	4 \$45,618	\$32,416
2013	\$49,088	\$0	\$600	\$265	\$865	\$1,006	\$1,871	1.2	2 \$50,959	\$25,960
2014	\$46,726	\$0	\$600	\$2,006	\$2,606	\$9,524	\$12,130	1.23	3 \$58,856	\$34,455
2015	\$46,341	\$0	\$600	\$1,519	\$2,119	\$600	\$2,719	1.2	9 \$49,060	\$25,476
2016	\$47,224	\$0	\$276	\$1,889	\$2,165	\$600		0.5		
2017	\$45,908	\$0	\$300	\$576	\$876	\$1,596		0.6		
2018	\$51,920	\$0	\$267	\$3,104	\$3,371	\$0		0.5		
2019	\$54,916	\$0	\$230	\$1,328	\$1,558	\$0		0.42		
2020	\$46,401	\$0	\$0	\$425	\$425	\$0		0.0		
2021	\$52,571	\$0	\$600	\$822	\$1,422	\$0		1.1		
2022	\$56,062	\$0	\$600	\$0	\$600	\$0	\$600	1.0	7 \$56,662	\$37,571
% CHANGE	E MEMBERS	AVG WEEKLY ATTENDANCE	CHR ED FAITH FORM			TOTAL DVALS	CURR LOCAL EXPENSES	TOTAL OCWM EX	TOTAL PENDITURE	
2017-2022	-51.35	-51.43	-75.0	0 -100.00		0.00	22.12	-31.51	17.12	
2012-2022	-52.63	-57.50	-88.2	-100.00		0.00	25.21	-24.34	24.21	





Church#: 861000

Assoc:	832	Schedule: 0	First Congrega	ational UCC			Genoa City	V	VI 53128	
YEAR	MEMBERS	AVG WEEKLY ATTENDANCE	CHR ED/ FAITH FORM	CONFIRMATION	N COI	NFESSION	TRANSFER OR REAFFIRM	DEATHS OR TRANS OUT	OTHER LOSSES	NET MEMBS ADDS-REMOVED
2012	86	51	27	4	4	0	0	5	0	-1
2013	95	51	25	(C	0	11	1	1	9
2014	91	60	27		1	0	0	1	4	-4
2015	92	43	22		1	0	2	2	0	1
2016	92	43	22	(C	0	0	0	0	0
2017	72	45	17		1	0	0	2	19	-20
2018	71	43	18	(C	0	5	1	5	-1
2019	67	37	14	(C	0	1	2	0	-1
2020	67	37	14	(C	0	0	0	0	0
2021	67	37	14	(C	0	0	0	0	0
2022	67	37	14	(D	0	0	0	0	0
	CURRENT	CAPITAL	BASIC	TOT OTHER	TOTAL	OTHER	WIDER	BASIC SUPP%)	PLEDGES AND
YEAR	EXPENSES	PAYMENTS	SUPPORT	UCC GIVING	OCWM	GIFTS	MISSION	CURR LOCAL	. TOTAL EXPEND	OFFERINGS
2012	\$67,113	\$0	\$436	\$388	\$824	\$C		0.65		\$68,681
2013	\$77,997	\$0	\$500	\$727	\$1,227	\$C		0.64		\$74,267
2014	\$73,200	\$0	\$750	\$2,609	\$3,359	\$5,000		1.02		\$72,000
2015	\$77,000	\$0	\$1,000	\$2,393	\$3,393	\$5,000		1.30		\$82,000
2016	\$77,000	\$0	\$1,000	\$1,426	\$2,426	\$C		1.30		\$0
2017	\$82,937	\$0	\$1,000	\$632	\$1,632	\$2,793		1.21		
2018	\$80,798	\$0	\$1,020	\$495	\$1,515	\$1,442		1.26		\$82,276
2019	\$82,519	\$0	\$1,200	\$3,283	\$4,483	\$0		1.45		
2020	\$82,519	\$0	\$900	\$0 \$0	\$900	\$0		1.09		\$0 \$0
2021	\$82,519	\$0 \$0	\$0 \$0	\$0 \$0	\$0 ¢0	\$C		0.00	. ,	\$0 ©
2022	\$82,519	\$0	\$0	\$0	\$0	\$C	\$0	0.00	\$82,519	\$0
% CHANGE	E MEMBERS	AVG WEEKLY ATTENDANCE	CHR EI FAITH FORI			TOTAL OVALS	CURR LOCAL EXPENSES	TOTAL OCWM EX	TOTAL PENDITURE	
2017-2022	-6.94	-17.78	-17.6	-100.00		-100.00	-0.50	-100.00	-5.54	
2012-2022	-22.09	-27.45	-48.1	5 -100.00		-100.00	22.96	-100.00	21.46	



ELEVEN YEAR CHURCH PROFILE BASED ON DATA REPORTED IN UCC YEARBOOKS

Assoc:	832	Schedule: 0	Our Saviour's L	JCC			Germantown	V	/I 53022	
YEAR	MEMBERS	AVG WEEKLY ATTENDANCE	CHR ED/ FAITH FORM	CONFIRMATION		ESSION	TRANSFER OR REAFFIRM	DEATHS OR TRANS OUT	OTHER LOSSES	NET MEMBS ADDS-REMOVED
2012	153	40	3	(C	0	0	0	0	0
2013	137	39	18	(C	0	5	3	0	2
2014	137	39	18	(C	0	0	0	0	0
2015	102	35	22	4	4	0	0	4	23	-23
2016	102	35	22	(C	0	0	0	0	0
2017	102	35	22	(C	0	0	0	0	0
2018	97	26	0	(C	0	4	5	2	-3
2019	91	40	3	(C	0	2	3	5	-6
2020	90	24	4	(C	0	0	1	0	-1
2021	94	33	0	(C	0	6	3	0	3
2022	90	30	0	(C	0	0	4	0	-4
	CURRENT	CAPITAL	-	OT OTHER	TOTAL	OTHER		BASIC SUPP%		PLEDGES AND
YEAR	EXPENSES	PAYMENTS			OCWM	GIFTS			TOTAL EXPEND	OFFERINGS
2012	\$80,086	\$0	\$2,158	\$230	\$2,388	\$C		2.69	. ,	\$0
2013	\$65,904	\$0 \$0	\$2,194	\$368	\$2,562	\$C		3.33		\$61,027
2014	\$65,904 \$60,275	\$0 \$0	\$2,633 \$2,035	\$755 \$062	\$3,388	\$C		4.00	\$69,292	\$0 ¢57.535
2015 2016	\$69,375 \$69,375	\$0 \$0	\$3,025 \$2,684	\$963 \$1,791	\$3,988 \$4,475	\$C \$C		4.36 3.87	\$73,363 \$73,850	\$57,535 \$0
2010	\$69,375 \$69,375	\$0 \$0	\$2,084 \$1,949	\$1,791	\$4,475 \$2,095	\$C \$C		2.81	\$73,830	\$0 \$0
2017	\$09,373 \$70,658	\$0 \$0	\$1,949 \$1,475	\$140 \$513	\$2,095 \$1,988	\$C \$C		2.01		\$53,554
2010	\$59,727	\$0	\$1,835	\$536	\$2,371	\$C		3.07	\$62,098	\$54,848
2020	\$58,944	\$0	\$1,597	\$35	\$1,632	\$C		2.71	\$60,576	\$51,983
2021	\$61,926	\$0	\$1,545	\$0	\$1,545	\$C		2.49		\$59,356
2022	\$62,061	\$0	\$1,840	\$155	\$1,995	\$C		2.96		\$67,817
% CHANGE	E MEMBERS	AVG WEEKLY ATTENDANCE	CHR ED FAITH FORM		T REMO		CURR LOCAL EXPENSES	TOTAL OCWM EX	TOTAL PENDITURE	
2017-2022	-11.76	-14.29	-100.00	0.00		0.00	-10.54	-4.77	-10.37	
2012-2022	-41.18	-25.00	-100.00	0.00		0.00	-22.51	-16.46	-22.33	



ELEVEN YEAR CHURCH PROFILE BASED ON DATA REPORTED IN UCC YEARBOOKS

Assoc:	832	Schedule: 0	Saint John UC	C			Germantown	V	/I 53022	
YEAR	MEMBERS	AVG WEEKLY ATTENDANCE	CHR ED/ FAITH FORM	CONFIRMATION		NFESSION	TRANSFER OR REAFFIRM	DEATHS OR TRANS OUT	OTHER LOSSES	NET MEMBS ADDS-REMOVED
2012	129	45	8	3	3	0	0	6	0	-3
2013	128	44	5	2	2	0	0	2	1	-1
2014	128	44	5	()	0	0	0	0	0
2015	107	44	14		1	0	0	6	3	-8
2016	106	44	14	(C	0	0	1	0	-1
2017	103	44	14	(C	2	0	2	3	-3
2018	102	40	9	(C	0	0	1	0	-1
2019	102	40	9	()	0	0	0	0	0
2020	101	20	13	(C	0	1	2	0	-1
2021	100	25	5	()	0	1	2	0	-1
2022	102	25	3	(D	0	4	2	0	2
	CURRENT	CAPITAL	-		TOTAL	OTHER		BASIC SUPP%		PLEDGES AND
YEAR	EXPENSES	PAYMENTS			OCWM	GIFTS			TOTAL EXPEND	OFFERINGS
2012	\$69,852	\$0	\$20	\$122	\$142	\$0		0.03		\$104,349
2013	\$60,927	\$0	\$530	\$470	\$1,000	\$300		0.87	\$62,227	\$72,450
2014	\$60,927	\$0	\$1,000	\$2,050	\$3,050	\$0		1.64	\$63,977	\$0
2015	\$70,211	\$0	\$1,100	\$698	\$1,798	\$1,085		1.57		\$70,587
2016	\$70,211	\$0	\$1,200	\$576	\$1,776	\$0		1.71	\$71,987	\$0 \$0
2017	\$70,211	\$0	\$1,500	\$0 \$0	\$1,500	\$C		2.14	\$71,711	\$0
2018	\$74,504 \$74,504	\$42,991	\$1,500 \$2,000	\$0 \$292	\$1,500	\$C		2.01	\$76,004	\$118,086
2019	\$74,504 \$75,303	\$0 \$0	\$2,000 \$2,000	\$382 \$30	\$2,382	\$C		2.68		\$0 \$01.443
2020 2021	\$75,303 \$71,805	\$0 \$0	\$2,000 \$2,000	\$30 \$55	\$2,030 \$2,055	\$C \$C		2.66 2.79		\$91,443 \$89,508
2021	\$78,434	\$0 \$0	\$2,000 \$2,000	\$33 \$135	\$2,035 \$2,135	\$C \$C		2.75		\$93,925
ZUZZ	ψ <i>1</i> 0,-0-									ψ00,020
% CHANGE	MEMBERS	AVG WEEKLY ATTENDANCE	CHR EI FAITH FOR			TOTAL OVALS	CURR LOCAL EXPENSES	TOTAL OCWM EX	TOTAL PENDITURE	
2017-2022	-0.97	-43.18	-78.5	57 100.00		-60.00	11.71	42.33	12.35	
2012-2022	-20.93	-44.44	-62.5	50 33.33		-66.67	12.29	1403.52	15.11	





Church#: 861030

Assoc:	832	Schedule: 0	Pilgrim UCC				Grafton	١	VI 53024	
YEAR	MEMBERS	AVG WEEKLY ATTENDANCE	CHR ED/ FAITH FORM	CONFIRMATIO	N CON	VFESSION	TRANSFER OR REAFFIRM	DEATHS OR TRANS OUT	OTHER LOSSES	NET MEMBS ADDS-REMOVED
2012	696	310	293	1	6	0	42	11	21	26
2013	723	300	302	1	2	46	2	13	20	27
2014	733	304	331	1	5	45	0	18	32	10
2015	724	228	321	1	3	17	0	15	24	-9
2016	701	211	305	1	7	6	0	23	23	-23
2017	683	194	281	1	4	11	0	10	33	-18
2018	721	188	169	1	9	0	24	5	0	38
2019	727	186	201		9	0	26	11	18	6
2020	681	110	189	1	3	13	0	43	34	-51
2021	642	84	136	1	4	2	4	15	47	-42
2022	631	90	126		8	2	0	16	5	-11
	CURRENT	CAPITAL	BASIC	TOT OTHER	TOTAL	OTHER	WIDER	BASIC SUPP%		PLEDGES AND
YEAR	EXPENSES	PAYMENTS		UCC GIVING	OCWM	GIFTS			TOTAL EXPEND	OFFERINGS
2012	\$226,335	\$92,400	\$15,600	\$8,303	\$23,903	\$13,292	\$37,195	6.8	\$355,930	\$343,099
2013	\$256,530	\$87,780	\$16,000	\$7,144	\$23,144	\$13,006	\$36,150	6.24	\$380,460	\$349,312
2014	\$267,347	\$87,286	\$17,000	\$6,883	\$23,883	\$5,030	\$28,913	6.30	\$383,546	\$345,243
2015	\$254,006	\$1,021,824	\$18,000	\$7,224	\$25,224	\$6,679	\$31,903	7.09	9 \$1,307,733	\$331,795
2016	\$298,960	\$191,132	\$18,500	\$11,947	\$30,447	\$2,690	\$33,137	6.19	\$523,229	\$303,210
2017	\$311,199	\$0	\$19,000	\$9,843	\$28,843	\$5,095	\$33,938	6.1	\$345,137	\$315,168
2018	\$264,328	\$0	\$19,000	\$6,787	\$25,787	\$23,735		7.19		\$292,665
2019	\$304,315	\$0	\$19,500	\$4,449	\$23,949	\$62,658	\$86,607	6.4	\$390,922	\$303,475
2020	\$272,060	\$0	\$19,500	\$3,088	\$22,588	\$19,198		7.1	\$313,846	\$296,203
2021	\$287,997	\$0	\$20,183	\$2,783	\$22,966	\$30,525	\$53,491	7.0	\$341,488	\$268,825
2022	\$303,355	\$0	\$20,869	\$3,761	\$24,630	\$35,688	\$60,318	6.88	\$363,673	\$281,598
% CHANGE	E MEMBERS	AVG WEEKLY ATTENDANCE	CHR E FAITH FOR			TOTAL OVALS	CURR LOCAL EXPENSES	TOTAL OCWM EX	TOTAL PENDITURE	
2017-2022	-7.61	-53.61	-55.1	-60.00		-51.16	-2.52	-14.61	5.37	
2012-2022	-9.34	-70.97	-57.0	-82.76		-34.38	34.03	3.04	2.18	



ELEVEN YEAR CHURCH PROFILE BASED ON DATA REPORTED IN UCC YEARBOOKS

Church#: 861040

Assoc:	836 Schedule: 0 First Congregational UCC					Grand Marsh	V	/I 53936		
YEAR	MEMBERS	AVG WEEKLY ATTENDANCE	CHR ED/ FAITH FORM	CONFIRMATIO	N COI	NFESSION	TRANSFER OR REAFFIRM	DEATHS OR TRANS OUT	OTHER LOSSES	NET MEMBS ADDS-REMOVED
2012	30	16	0		0	0	0	0	0	0
2013	30	16	0		0	0	0	0	0	0
2014	30	20	8		1	0	0	2	0	-1
2015	30	17	10		0	0	0	0	0	0
2016	30	17	10		0	0	0	0	0	0
2017	32	18	8		0	0	3	1	0	2
2018	29	18	3		0	0	0	0	3	-3
2019	27	12	3		0	0	2	0	4	-2
2020	26	12	7		0	0	0	1	0	-1
2021	25	10	3		0	0	0	1	0	-1
2022	25	10	3		0	0	0	0	0	0
	CURRENT	CAPITAL	-	TOT OTHER	TOTAL	OTHER		BASIC SUPP%		PLEDGES AND
YEAR	EXPENSES	PAYMENTS		JCC GIVING	OCWM	GIFTS			TOTAL EXPEND	OFFERINGS
2012	\$15,886	\$0	\$1,000	\$45	\$1,045	\$0		6.29	\$16,931	\$0
2013	\$15,886	\$0	\$1,000	\$100	\$1,100	\$0		6.29		\$0
2014	\$22,313	\$0	\$1,000	\$174	\$1,174	\$0		4.48	\$23,487	\$0
2015	\$22,343	\$0	\$1,200	\$1,722	\$2,922	\$0	\$2,922	5.37	\$25,265	\$23,000
2016	\$22,343	\$0	\$1,200	\$435	\$1,635	\$0	\$1,635	5.37	\$23,978	\$0
2017	\$24,434	\$0	\$1,200	\$964	\$2,164	\$1,800	\$3,964	4.91	\$28,398	\$26,351
2018	\$29,019	\$0	\$1,200	\$55	\$1,255	\$1,440	\$2,695	4.14	\$31,714	\$0
2019	\$19,700	\$0	\$1,200	\$427	\$1,627	\$125	\$1,752	6.09	\$21,452	\$23,800
2020	\$21,656	\$0	\$1,200	\$130	\$1,330	\$0	\$1,330	5.54	\$22,986	\$18,532
2021	\$2,884	\$0	\$1,000	\$95	\$1,095	\$195	\$1,290	34.67	\$4,174	\$24,720
2022	\$13,331	\$0	\$1,000	\$1,825	\$2,825	\$800	\$3,625	7.50	\$16,956	\$25,301
% CHANGE	E MEMBERS	AVG WEEKLY ATTENDANCE	CHR ED FAITH FORM	ADDITIONS		TOTAL OVALS	CURR LOCAL EXPENSES		TOTAL PENDITURE	
2017-2022	-21.88	-44.44	-62.5	0 -100.00		-100.00	-45.44	30.55	-40.29	
2012-2022	-16.67	-37.50	0.0	0 0.00		0.00	-16.08	170.33	0.15	

ELEVEN YEAR CHURCH PROFILE BASED ON DATA REPORTED IN UCC YEARBOOKS



Church#: 861060

Assoc:	824	Schedule: 0	First United Church of Christ				Green Bay	V	VI 54301	
YEAR	MEMBERS	AVG WEEKLY ATTENDANCE	CHR ED/ FAITH FORM	CONFIRMATIO	N CO	NFESSION	TRANSFER OR REAFFIRM	DEATHS OR TRANS OUT	OTHER LOSSES	NET MEMBS ADDS-REMOVED
2012	270	178	110		0	0	0	0	0	0
2013	270	178	110		0	0	0	0	0	0
2014	270	150	60	1	1	0	15	15	11	0
2015	270	150	60		0	0	0	0	0	0
2016	270	170	70		0	0	1	1	0	0
2017	270	160	35		0	0	8	6	2	0
2018	270	160	220		0	5	2	7	0	0
2019	270	170	120		0	0	5	5	0	0
2020	270	120	210		0	1	3	4	0	0
2021	270	85	0		0	0	0	0	0	0
2022	270	75	86		0	0	0	0	0	0
YEAR	CURRENT EXPENSES	CAPITAL PAYMENTS		TOT OTHER JCC GIVING	TOTAL OCWM	OTHER GIFTS		BASIC SUPP% CURR LOCAL	TOTAL EXPEND	PLEDGES AND OFFERINGS
2012	\$220,621	\$0	\$14,000	\$415	\$14,415	\$C	\$14,415	6.35	\$235,036	\$0
2013	\$220,621	\$0	\$10,000	\$0	\$10,000	\$C	\$10,000	4.53	\$230,621	\$0
2014	\$230,378	\$0	\$10,000	\$1,450	\$11,450	\$C	\$11,450	4.34	\$241,828	\$187,690
2015	\$230,378	\$0	\$10,000	\$935	\$10,935	\$C	\$10,935	4.34	\$241,313	\$0
2016	\$220,565	\$0	\$10,000	\$3,080	\$13,080	\$2,347	\$15,427	4.53	\$235,992	\$190,183
2017	\$238,582	\$28,513	\$10,000	\$2,616	\$12,616	\$2,645	\$15,261	4.19	\$253,843	\$211,929
2018	\$232,962	\$0	\$10,000	\$922	\$10,922	\$654		4.29		\$227,524
2019	\$233,359	\$0	\$9,667	\$1,762	\$11,429	\$3,934		4.14		
2020	\$246,075	\$0	\$10,000	\$108	\$10,108	\$3,124		4.06		\$208,692
2021	\$246,075	\$0	\$10,000	\$0	\$10,000	\$C		4.06		\$0
2022	\$208,416	\$0	\$7,200	\$1,000	\$8,200	\$2,380	\$10,580	3.45	\$218,996	\$205,313
% CHANGE			CHR EI FAITH FORI	M ADDITIONS		IOVALS	CURR LOCAL EXPENSES		TOTAL PENDITURE	
2017-2022	0.00		145.7			-100.00	-12.64	-35.00	-13.73	
2012-2022	0.00	-57.87	-21.8	2 0.00		0.00	-5.53	-43.11	-6.82	

ELEVEN YEAR CHURCH PROFILE BASED ON DATA REPORTED IN UCC YEARBOOKS



Church#: 861070

Assoc:	824	Schedule: 0	: 0 Union Congregational United Church of Christ of Green Bay			ay Green Bay		WI 5430	01		
YEAR	MEMBERS	AVG WEEKLY ATTENDANCE	CHR ED/ FAITH FORM	CONFIRMATIO	N CO	NFESSION	RANSFER OR REAFFIRM	DEATHS O TRANS OU	-	HER	NET MEMBS ADDS-REMOVED
2012	567	183	90		5	5	24		5	1	28
2013	549	149	50		2	1	24		9	36	-18
2014	555	139	50		5	8	5	1	0	2	6
2015	521	138	78		2	0	18	1	1	43	-34
2016	525	137	85		0	12	14	1	5	7	4
2017	530	136	108		4	2	13		1	13	5
2018	528	128	155		0	2	5		9	0	-2
2019	545	121	197		0	0	26		7	2	17
2020	534	131	203		0	0	9	1	0	10	-11
2021	529	61	189		0	0	8	1	0	3	-5
2022	529	76	203		0	17	0	1	6	1	0
	OURDENT	CADITAL	DAGIO	TOTOTUED	TOTAL	071150			N 0/		
YEAR	CURRENT EXPENSES	CAPITAL PAYMENTS	BASIC SUPPORT	TOT OTHER UCC GIVING	TOTAL OCWM	OTHER GIFTS	WIDER MISSION	BASIC SUPP	'% AL_TOTAL EX		PLEDGES AND OFFERINGS
2012	\$455,621	\$18,176	\$20,000	\$8,353	\$28,353	\$54,085	\$82,438			56,235	
2013	\$464,652	\$14,870	\$20,000	\$5,326	\$25,326	\$35,588	\$60,914			10,436	
2014	\$446,545	\$98,679	\$20,002	\$11,947	\$31,949	\$47,870	\$79,819			25,043	
2015	\$416,726	\$66,760	\$15,000	\$48,521	\$63,521	\$65,582	\$129,103	3.		12,589	
2016	\$402,464	\$25,000	\$15,000	\$55,991	\$70,991	\$38,346	\$109,337			36,801	
2017	\$407,227	\$0	\$15,000	\$32,145	\$47,145	\$74,432	\$121,577	3.	68 \$52	28,804	\$397,732
2018	\$411,863	\$0	\$15,000	\$14,874	\$29,874	\$44,753	\$74,627	3.	64 \$48	36,490	\$369,402
2019	\$493,448	\$0	\$15,000	\$15,514	\$30,514	\$31,852	\$62,366	3.	04 \$55	55,814	\$390,115
2020	\$482,475	\$0	\$15,020	\$8,222	\$23,242	\$29,384	\$52,626	3.	11 \$53	35,101	\$415,507
2021	\$469,133	\$0	\$13,750	\$8,843	\$22,593	\$46,498	\$69,091	2.	93 \$53	38,224	\$431,915
2022	\$428,391	\$0	\$12,000	\$7,115	\$19,115	\$41,754	\$60,869	2.	80 \$48	39,260	\$422,951
% CHANGE	E MEMBERS	AVG WEEKLY ATTENDANCE	CHR E FAITH FOR		REM	TOTAL CI IOVALS	URR LOCAL EXPENSES	TOTAL OCWM I	TOTAL EXPENDITURE		
2017-2022	-0.19	-44.12	87.	96 -10.53		21.43	5.20	-59.45	-7.48	3	
2012-2022	-6.70	-58.47	125.	-50.00		183.33	-5.98	-32.58	-12.04	1	



ELEVEN YEAR CHURCH PROFILE BASED ON DATA REPORTED IN UCC YEARBOOKS

Assoc:	832	Schedule: 0	: 0 Greendale Community United Church of Christ			Greendale	٧	VI 53129		
YEAR	MEMBERS	AVG WEEKLY ATTENDANCE	CHR ED/ FAITH FORM	CONFIRMATIO	N CO	NFESSION	TRANSFER OR REAFFIRM	DEATHS OR TRANS OUT	OTHER LOSSES	NET MEMBS ADDS-REMOVED
2012	546	170	156		0	0	0	0	0	0
2013	442	160	144		0	10	0	13	101	-104
2014	443	130	132	1	0	0	10	19	0	1
2015	423	130	132		0	0	22	3	39	-20
2016	429	130	70	1	3	0	7	9	4	7
2017	434	130	75		0	0	8	3	0	5
2018	444	130	120	1	1	15	0	16	0	10
2019	452	120	344		0	0	16	7	1	8
2020	352	120	344		9	0	0	4	105	-100
2021	350	120	344		0	0	6	8	0	-2
2022	350	90	45		0	10	0	6	4	0
YEAR	CURRENT EXPENSES	CAPITAL PAYMENTS	BASIC SUPPORT	TOT OTHER UCC GIVING	TOTAL OCWM	OTHER GIFTS		BASIC SUPP% CURR LOCAL	, TOTAL EXPEND	PLEDGES AND OFFERINGS
2012	\$340,839	\$0	\$22,000	\$3,092	\$25,092			6.45		\$0
2013	\$344,287	\$66,489	\$22,000	\$1,985	\$23,985	\$6,471	\$30,456	6.39	\$441,232	\$293,763
2014	\$344,287	\$0	\$22,000	\$508	\$22,508	\$0	\$22,508	6.39	\$366,795	\$0
2015	\$386,802	\$87,186	\$19,000	\$20,655	\$39,655	\$14,100	\$53,755	4.91	\$527,743	\$295,773
2016	\$399,276	\$104,784	\$16,000	\$1,994	\$17,994	\$32,500	\$50,494	4.01	\$554,554	\$287,505
2017	\$425,184	\$321,764	\$16,000	\$0	\$16,000	\$13,598	\$	3.76	\$454,782	\$275,395
2018	\$425,184	\$0	\$17,004	\$0	\$17,004	\$12,310		4.00		\$269,997
2019	\$320,341	\$0	\$17,364	\$0	\$17,364	\$18,240	\$35,604	5.42	\$355,945	\$29,904
2020	\$305,712	\$0	\$17,724	\$20,166	\$37,890	\$24,598	\$62,488	5.80	\$368,200	\$298,245
2021	\$305,712	\$0	\$17,724	\$0	\$17,724	\$0		5.80		\$0
2022	\$305,712	\$0	\$17,724	\$17,724	\$35,448	\$12,700	\$48,148	5.80	\$353,860	\$287,591
% CHANGE			CHR E FAITH FOR	ADDITIONS	REM	IOVALS	CURR LOCAL EXPENSES		TOTAL PENDITURE	
2017-2022	-19.35		-40.			233.33	-28.10	121.55	-22.19	
2012-2022	-35.90	-47.06	-71.	15 0.00		0.00	-10.31	41.27	-3.30	





Church#: 861090

Assoc:	824	Schedule: 0	Green Lake Fe	ederated Church UC	CC		Green Lake	V	VI 54941	
YEAR	MEMBERS	AVG WEEKLY ATTENDANCE	CHR ED/ FAITH FORM	CONFIRMATION		FESSION	TRANSFER OR REAFFIRM	DEATHS OR TRANS OUT	OTHER LOSSES	NET MEMBS ADDS-REMOVED
2012	114	145	62		1	0	0	3	1	-3
2013	77	150	65	(C	0	1	2	36	-37
2014	72	150	58	(C	0	0	5	0	-5
2015	67	140	57	(C	0	0	5	0	-5
2016	65	130	57	(C	0	0	2	0	-2
2017	81	116	0	12	2	10	0	6	0	16
2018	79	110	0	(C	8	0	2	8	-2
2019	85	83	0	(C	5	2	0	1	6
2020	49	59	0	(C	0	0	1	35	-36
2021	46	80	0	(C	3	2	2	6	-3
2022	44	89	0	(0	0	0	2	0	-2
YEAR	CURRENT EXPENSES	CAPITAL PAYMENTS		TOT OTHER JCC GIVING	TOTAL OCWM	OTHER GIFTS			TOTAL EXPEND	PLEDGES AND OFFERINGS
2012	\$226,718	\$0	\$6,077	\$1,902	\$7,979	\$6,533		2.68		\$207,499
2013	\$209,740	\$0	\$4,650	\$2,181	\$6,831	\$15,770		2.22		\$201,214
2014	\$223,526	\$0	\$3,789	\$1,687	\$5,476	\$0		1.70		\$215,105
2015	\$58,629	\$0	\$3,375	\$3,010	\$6,385	\$0	\$6,385	5.76	\$65,014	\$58,332
2016	\$65,301	\$0	\$2,677	\$5,621	\$8,298	\$0	\$8,298	4.10	\$73,599	\$65,301
2017	\$207,255	\$0	\$3,635	\$1,507	\$5,142	\$0	\$5,142	1.75	\$212,397	\$213,500
2018	\$219,322	\$0	\$2,324	\$1,784	\$4,108	\$6,530	\$10,638	1.06	\$229,960	\$203,305
2019	\$220,257	\$0	\$4,291	\$1,379	\$5,670	\$3,501	\$9,171	1.95	\$229,428	\$205,449
2020	\$241,128	\$0	\$4,955	\$1,489	\$6,444	\$6,418	\$\$12,862	2.05	\$253,990	\$224,773
2021	\$223,098	\$0	\$2,439	\$1,674	\$4,113	\$4,070	\$8,183	1.09	\$231,281	\$226,696
2022	\$234,213	\$0	\$2,266	\$4,690	\$6,956	\$3,499	\$10,455	0.97	\$244,668	\$244,132
% CHANGE	E MEMBERS	AVG WEEKLY ATTENDANCE	CHR ED FAITH FORM			TOTAL OVALS	CURR LOCAL EXPENSES	TOTAL OCWM EX	TOTAL PENDITURE	
2017-2022	-45.68	-23.28	0.0	0 -100.00		-66.67	13.01	35.28	15.19	
2012-2022	-61.40	-38.62	-100.0	0 -100.00		-50.00	3.31	-12.82	1.43	



ELEVEN YEAR CHURCH PROFILE BASED ON DATA REPORTED IN UCC YEARBOOKS


Church#: 861100

Assoc:	828	Schedule: 0	Immanuel UCC				Greenwood	١	VI 54437	
YEAR	MEMBERS	AVG WEEKLY ATTENDANCE	CHR ED/ FAITH FORM	CONFIRMATION	N CON	FESSION	TRANSFER OR REAFFIRM	DEATHS OR TRANS OUT	OTHER LOSSES	NET MEMBS ADDS-REMOVED
2012	94	45	0		0	0	5	4	0	1
2013	98	45	0		0	0	7	3	0	4
2014	105	45	7	:	2	0	7	2	0	7
2015	105	46	6		0	0	0	0	0	0
2016	101	45	0		0	0	0	2	2	-4
2017	99	45	8		0	0	1	3	0	-2
2018	99	40	15	:	2	0	0	2	0	0
2019	96	42	8		0	0	0	3	0	-3
2020	93	40	6		1	0	0	1	0	0
2021	91	20	8		0	0	0	0	2	-2
2022	88	25	9		1	0	0	2	1	-2
	CURRENT	CAPITAL	BASIC	TOT OTHER	TOTAL	OTHER	WIDER	BASIC SUPP%	, 0	PLEDGES AND
YEAR	EXPENSES	PAYMENTS	SUPPORT L	JCC GIVING	OCWM	GIFTS	MISSION	CURR LOCA	TOTAL EXPEND	OFFERINGS
2012	\$69,325	\$0	\$800	\$160	\$960	\$445	\$1,405	1.1	5 \$70,730	\$41,352
2013	\$60,466	\$0	\$800	\$213	\$1,013	\$0	\$1,013	1.32	2 \$61,479	\$46,628
2014	\$65,000	\$0	\$1,000	\$1,905	\$2,905	\$0		1.54		
2015	\$70,850	\$0	\$1,000	\$4,933	\$5,933	\$0		1.4		\$68,099
2016	\$90,000	\$0	\$1,000	\$2,283	\$3,283	\$0		1.1		\$47,000
2017	\$60,000	\$0	\$1,000	\$305	\$1,305	\$0		1.6		
2018	\$67,000	\$0	\$1,000	\$263	\$1,263	\$0		1.49		
2019	\$55,408	\$0	\$1,000	\$160	\$1,160	\$0		1.80		\$54,856
2020	\$48,000	\$0	\$1,000	\$1,000	\$2,000	\$0		2.08		
2021	\$44,000	\$0	\$1,000	\$1,285	\$2,285	\$0		2.2		
2022	\$59,000	\$0	\$1,000	\$700	\$1,700	\$500	\$2,200	1.69	9 \$61,200	\$42,000
% CHANGE	E MEMBERS	AVG WEEKLY ATTENDANCE	CHR ED FAITH FORM			TOTAL OVALS	CURR LOCAL EXPENSES	TOTAL OCWM EX	TOTAL PENDITURE	
2017-2022	-11.11	-44.44	12.50	0.00		0.00	-1.67	30.27	-0.17	
2012-2022	-6.38	-44.44	0.0	0 -80.00		-25.00	-14.89	77.08	-13.47	



ELEVEN YEAR CHURCH PROFILE BASED ON DATA REPORTED IN UCC YEARBOOKS

Assoc:	832	Schedule: 0	Emanuel Chure	ch			Hales Corners	s V	/I 53130	
YEAR	MEMBERS	AVG WEEKLY ATTENDANCE	CHR ED/ FAITH FORM	CONFIRMATIO	N CO	NFESSION	TRANSFER OR REAFFIRM	DEATHS OR TRANS OUT	OTHER LOSSES	NET MEMBS ADDS-REMOVED
2012	328	140	25		9	13	0	2	0	20
2013	323	150	25		0	0	1	6	0	-5
2014	337	116	55		0	0	17	3	0	14
2015	335	113	35		0	8	0	10	0	-2
2016	347	113	35		4	0	13	5	0	12
2017	346	112	35		6	0	3	10	0	-1
2018	341	115	35		6	0	8	7	0	7
2019	332	95	30		0	0	3	12	0	-9
2020	330	47	30		0	0	2	4	0	-2
2021	251	55	20		4	8	2	5	0	9
2022	160	68	26		0	0	0	6	0	-6
YEAR	CURRENT EXPENSES	CAPITAL PAYMENTS		TOT OTHER JCC GIVING	TOTAL OCWM	OTHER GIFTS		BASIC SUPP%	TOTAL EXPEND	PLEDGES AND OFFERINGS
2012	\$220,353	\$0	\$7,500	\$2,431	\$9,931	\$0		3.40		\$0
2013	\$79,820	\$6,622	\$10,337	\$2,000	\$12,337	\$24,300		12.95		\$208,050
2014	\$297,863	\$0	\$7,500	\$3,135	\$10,635	\$C		2.52		\$216,338
2015	\$261,142	\$0	\$7,500	\$2,187	\$9,687	\$C	\$9,687	2.87	\$270,829	\$225,055
2016	\$267,464	\$0	\$7,500	\$5,278	\$12,778	\$C	\$12,778	2.80	\$280,242	\$226,980
2017	\$274,437	\$0	\$7,500	\$3,230	\$10,730	\$C	\$10,730	2.73	\$285,167	\$226,583
2018	\$278,827	\$0	\$7,500	\$1,515	\$9,015	\$C	\$9,015	2.69	\$287,842	\$250,223
2019	\$262,841	\$0	\$7,500	\$5,492	\$12,992	\$C		2.85		\$215,800
2020	\$255,769	\$0	\$7,500	\$695	\$8,195	\$1,146		2.93		\$232,054
2021	\$273,308	\$0	\$7,500	\$2,116	\$9,616	\$1,040		2.74		\$184,484
2022	\$224,413	\$0	\$7,500	\$1,046	\$8,546	\$1,365	5 \$9,911	3.34	\$234,324	\$188,937
% CHANGE	E MEMBERS	AVG WEEKLY ATTENDANCE	CHR ED FAITH FORM			TOTAL OVALS	CURR LOCAL EXPENSES	TOTAL OCWM EX	TOTAL PENDITURE	
2017-2022	-53.76	-39.29	-25.7	1 -100.00		-40.00	-18.23	-20.35	-17.83	
2012-2022	-51.22	-51.43	4.0	0 -100.00		200.00	1.84	-13.95	1.75	





Church#: 861140

Assoc:	828	Schedule: 0	United Church	of Christ			Hancock	W	/I 54943	
YEAR	MEMBERS	AVG WEEKLY ATTENDANCE	CHR ED/ FAITH FORM	CONFIRMATION	N COI	NFESSION	TRANSFER OR REAFFIRM	DEATHS OR TRANS OUT	OTHER LOSSES	NET MEMBS ADDS-REMOVED
2012	48	20	3		0	0	2	1	1	0
2013	45	20	4		0	0	0	3	0	-3
2014	43	18	3		1	0	0	3	0	-2
2015	44	15	3		0	0	2	1	0	1
2016	45	15	0		0	0	1	0	0	1
2017	41	11	0		0	0	0	4	0	-4
2018	32	15	5		0	2	0	2	1	-1
2019	30	21	5		0	0	0	3	0	-3
2020	37	12	4		0	0	0	3	0	-3
2021	17	12	4		0	0	0	3	17	-20
2022	17	12	4		0	0	0	0	0	0
YEAR	CURRENT EXPENSES	CAPITAL PAYMENTS		TOT OTHER JCC GIVING	TOTAL OCWM	OTHER GIFTS		BASIC SUPP% CURR LOCAL	TOTAL EXPEND	PLEDGES AND OFFERINGS
2012	\$25,352	\$0	\$1,800	\$196	\$1,996	\$(7.10	\$27,348	\$20,319
2013	\$28,041	\$0	\$1,950	\$155	\$2,105	\$0	0 \$2,105	6.95	\$30,146	\$21,763
2014	\$28,455	\$0	\$1,800	\$110	\$1,910	\$0	0 \$1,910	6.33	\$30,365	\$20,178
2015	\$27,000	\$0	\$1,800	\$2,148	\$3,948	\$0	3,948	6.67	\$30,948	\$0
2016	\$28,000	\$0	\$1,800	\$2,132	\$3,932	\$0	3,932	6.43	\$31,932	\$20,100
2017	\$27,114	\$0	\$1,950	\$2,104	\$4,054	\$200	\$4,254	7.19	\$31,368	\$17,100
2018	\$28,500	\$0	\$1,800	\$2,114	\$3,914	\$200	0 \$4,114	6.32	\$32,614	\$11,900
2019	\$28,500	\$0	\$600	\$107	\$707	\$200	D \$907	2.11	\$29,407	\$11,900
2020	\$23,000	\$0	\$500	\$10	\$510	\$0		2.17	\$23,510	\$0
2021	\$23,300	\$0	\$550	\$0	\$550	\$0		2.36		\$0
2022	\$23,300	\$0	\$600	\$30	\$630	\$0	D \$630	2.58	\$23,930	\$0
% CHANGE	E MEMBERS	AVG WEEKLY ATTENDANCE	CHR ED FAITH FORM			TOTAL OVALS	CURR LOCAL EXPENSES	TOTAL OCWM EXI	TOTAL PENDITURE	
2017-2022	-58.54		0.0	0.00		-100.00	-14.07	-84.46	-23.71	
2012-2022	-64.58	-40.00	33.33	3 -100.00		-100.00	-8.09	-68.44	-12.50	

ELEVEN YEAR CHURCH PROFILE BASED ON DATA REPORTED IN UCC YEARBOOKS



Assoc:	832	Schedule: 0	0 First Congregational Church				Hartland	V	/I 53029	
YEAR	MEMBERS	AVG WEEKLY ATTENDANCE	CHR ED/ FAITH FORM	CONFIRMATIO	N CON	FESSION	TRANSFER OR REAFFIRM	DEATHS OR TRANS OUT	OTHER LOSSES	NET MEMBS ADDS-REMOVED
2012	103	37	11		3	0	8	0	4	7
2013	86	33	13		0	1	4	3	19	-17
2014	81	27	15		0	0	1	4	2	-5
2015	75	23	12		0	0	0	4	2	-6
2016	70	21	11		0	0	0	1	4	-5
2017	69	28	24		0	0	3	2	4	-3
2018	67	26	16		0	0	1	4	0	-3
2019	66	27	11		0	0	0	1	0	-1
2020	64	26	12		0	0	0	2	0	-2
2021	60	21	16		0	0	2	4	2	-4
2022	49	23	21		0	0	0	1	10	-11
YEAR	CURRENT EXPENSES	CAPITAL PAYMENTS	-	TOT OTHER JCC GIVING	TOTAL OCWM			BASIC SUPP% CURR LOCAL	TOTAL EXPEND	PLEDGES AND OFFERINGS
2012	\$89,366	\$0	\$660	\$3,107	\$3,767	\$1,152		0.74		
2013	\$93,304	\$0	\$550	\$1,247	\$1,797	\$1,121	\$2,918	0.59	\$96,222	\$84,774
2014	\$97,051	\$0	\$550	\$1,314	\$1,864	\$C	\$1,864	0.57	\$98,915	\$80,191
2015	\$73,889	\$0	\$550	\$2,463	\$3,013	\$C	\$3,013	0.74	\$76,902	\$75,560
2016	\$76,947	\$0	\$650	\$2,392	\$3,042	\$640	\$3,682	0.84	\$80,629	\$71,318
2017	\$80,380	\$0	\$700	\$2,571	\$3,271	\$C	\$3,271	0.87	. ,	\$77,728
2018	\$83,006	\$0	\$800	\$2,150	\$2,950	\$405	5 \$3,355	0.96	\$86,361	\$80,301
2019	\$99,099	\$0	\$1,000	\$2,475	\$3,475	\$573		1.01		\$69,198
2020	\$83,734	\$0	\$1,000	\$2,349	\$3,349	\$1,420		1.19		\$79,291
2021	\$92,438	\$0	\$1,000	\$2,845	\$3,845	\$795	. ,	1.08		\$82,008
2022	\$99,496	\$0	\$1,200	\$2,660	\$3,860	\$820) \$4,680	1.21	\$104,176	\$92,003
% CHANGE	E MEMBERS	AVG WEEKLY ATTENDANCE	CHR ED FAITH FORM			TOTAL OVALS	CURR LOCAL EXPENSES	TOTAL OCWM EX	TOTAL PENDITURE	
2017-2022	-28.99	-17.86	-12.5	0 -100.00		83.33	23.78	18.01	24.54	
2012-2022	-52.43	-37.84	90.9	1 -100.00		175.00	11.34	2.47	10.49	



ELEVEN YEAR CHURCH PROFILE BASED ON DATA REPORTED IN UCC YEARBOOKS

Church#: 861185

Assoc:	824	Schedule: 0	Our Shepher	d UCC			Howards Gr	ove V	/I 53083	
YEAR	MEMBERS	AVG WEEKLY ATTENDANCE	CHR ED/ FAITH FORM	CONFIRMATIO		FESSION	TRANSFER OR REAFFIRM	DEATHS OR TRANS OUT	OTHER LOSSES	NET MEMBS ADDS-REMOVED
2012	175	65	20	:	2	0	5	11	0	-4
2013	101	64	31		1	0	4	3	76	-74
2014	101	72	56		0	0	5	5	0	0
2015	110	71	49		1	0	11	3	0	9
2016	112	72	57		0	0	2	0	0	2
2017	112	72	57		0	0	0	0	0	0
2018	110	60	48		4	0	1	0	6	-1
2019	110	60	48		0	0	0	0	0	0
2020	116	25	28	:	5	0	4	3	0	6
2021	116	45	28		0	0	3	3	0	0
2022	123	45	41		1	0	10	4	0	7
	CURRENT	CAPITAL	BASIC	TOT OTHER	TOTAL	OTHER	WIDER	BASIC SUPP%		PLEDGES AND
YEAR	EXPENSES	PAYMENTS	SUPPORT	UCC GIVING	OCWM	GIFTS	MISSION	CURR LOCAL	TOTAL EXPEND	OFFERINGS
2012	\$70,033	\$0	\$0	\$343	\$343	\$0	\$343	0.00	\$70,376	\$64,962
2013	\$91,590	\$0	\$0	\$493	\$493	\$2,339	\$2,832	0.00	\$94,422	\$75,145
2014	\$85,324	\$0	\$0	\$1,219	\$1,219	\$850	\$2,069	0.00	. ,	\$72,951
2015	\$76,995	\$0	\$0	\$378	\$378	\$1,350	\$1,728	0.00	\$78,723	\$74,311
2016	\$73,490	\$0	\$0	\$658	\$658	\$3,800	\$4,458	0.00	\$77,948	\$76,099
2017	\$73,490	\$0	\$0	\$224	\$224	\$0	\$224	0.00	\$73,714	\$0
2018	\$89,683	\$0	\$0	\$957	\$957	\$0	\$957	0.00	\$90,640	\$71,119
2019	\$89,683	\$0	\$773	\$173	\$946	\$0	\$946	0.86	\$90,629	\$0
2020	\$85,350	\$9,534	\$1,000	\$1,000	\$2,000	\$0	\$2,000	1.17	\$87,350	\$78,814
2021	\$101,034	\$8,577	\$1,000	\$0	\$1,000	\$0	\$1,000	0.99	\$102,034	\$100,247
2022	\$109,783	\$0	\$1,040	\$1,596	\$2,636	\$0	\$2,636	0.95	\$112,419	\$103,693

% CHANGE	MEMBERS	AVG WEEKLY ATTENDANCE	CHR ED/ FAITH FORM	TOTAL ADDITIONS	TOTAL REMOVALS	CURR LOCAL EXPENSES	TOTAL OCWM	TOTAL EXPENDITURE
2017-2022	9.82	-37.50	-28.07	0.00	0.00	49.38	1076.79	52.51
2012-2022	-29.71	-30.77	105.00	57.14	-63.64	56.76	668.51	59.74





\$17,700

Church#: 861210

Assoc:	828	Schedule: 0	Saint John's	UCC			Humbird	W	/I 54746	
YEAR	MEMBERS	AVG WEEKLY ATTENDANCE	CHR ED/ FAITH FORM			ESSION	TRANSFER OR REAFFIRM	DEATHS OR TRANS OUT	OTHER LOSSES	NET MEMBS ADDS-REMOVED
2012	38	15	10	:	2	3	0	1	0	4
2013	37	15	9		C	0	0	0	1	-1
2014	37	12	9		C	0	0	0	0	0
2015	30	12	7		C	0	0	0	7	-7
2016	24	15	4		C	0	0	0	6	-6
2017	22	10	0		C	0	0	2	0	-2
2018	17	10	0		C	0	0	2	3	-5
2019	17	11	0		C	0	0	0	0	0
2020	14	10	2		C	0	1	0	4	-3
2021	12	9	0		C	0	0	2	0	-2
2022	12	13	0		C	0	0	0	0	0
	CURRENT	CAPITAL	BASIC	TOT OTHER	TOTAL	OTHER	WIDER	BASIC SUPP%		PLEDGES AND
YEAR	EXPENSES	PAYMENTS	SUPPORT	UCC GIVING	OCWM	GIFTS	MISSION		TOTAL EXPEND	OFFERINGS
2012	\$13,402	\$0	\$1,865	\$586	\$2,451	\$0	\$2,451	13.92		\$14,826
2013	\$16,454	\$0	\$2,022	\$528	\$2,550	\$0	\$2,550	12.29		\$15,340
2014	\$15,728	\$0	\$2,007	\$349	\$2,356	\$0	\$2,356	12.76		\$13,709
2015	\$15,152	\$0	\$1,896	\$970	\$2,866	\$0	\$2,866	12.51	\$18,018	\$14,779
2016	\$19,103	\$0	\$2,064	\$453	\$2,517	\$0	\$2,517	10.80		\$15,633
2017	\$17,392	\$0	\$2,112	\$564	\$2,676	\$0	\$2,676	12.14	\$20,068	\$14,590
2018	\$14,788	\$0	\$2,175	\$437	\$2,612	\$0	\$2,612	14.71	\$17,400	\$13,626
2019	\$15,485	\$0	\$2,140	\$457	\$2,597	\$0	\$2,597	13.82		\$13,740
2020	\$17,111	\$0	\$2,097	\$720	\$2,817	\$0	\$2,817	12.26	\$19,928	\$17,427
2021	\$18,824	\$0	\$2,278	\$622	\$2,900	\$0	\$2,900	12.10	\$21,724	\$16,318

2022	\$21,885	\$0	\$2,183	\$445	\$2,628	\$0 \$2,62	8	9.97 \$2	24,513
% CHANGE	MEMBERS	AVG WEEKLY ATTENDANCE	CHR ED/ FAITH FORM	TOTAL ADDITIONS	TOTAL REMOVALS	CURR LOCAL EXPENSES	TOTAL OCWM	TOTAI EXPENDITURE	
2017-2022	-45.45	30.00	0.00	0.00	-100.00	25.83	-1.79	22.1	5
2012-2022	-68.42	-13.33	-100.00	-100.00	-100.00	63.30	7.22	54.63	3





Church#: 861220

Assoc:	832	Schedule: 0	New Hope UC	C			Jackson	V	VI 53037	
YEAR	MEMBERS	AVG WEEKLY ATTENDANCE	CHR ED/ FAITH FORM	CONFIRMATION	N CO	NFESSION	TRANSFER OR REAFFIRM	DEATHS OR TRANS OUT	OTHER LOSSES	NET MEMBS ADDS-REMOVED
2012	201	125	59		4	0	19	4	7	12
2013	191	87	63		4	4	0	8	10	-10
2014	198	90	50	1	0	0	6	1	8	7
2015	189	80	39		4	0	9	21	1	-9
2016	198	30	21	1:	2	0	0	10	4	-2
2017	201	50	20		4	0	15	16	0	3
2018	200	60	12	:	2	0	9	12	0	-1
2019	179	55	5	4	5	0	4	12	18	-21
2020	117	50	15		4	0	0	13	53	-62
2021	88	15	1		0	0	0	16	14	-30
2022	67	20	0		1	0	0	1	21	-21
	CURRENT	CAPITAL	-	TOT OTHER	TOTAL	OTHER		BASIC SUPP%		PLEDGES AND
YEAR	EXPENSES	PAYMENTS		JCC GIVING	OCWM	GIFTS			TOTAL EXPEND	OFFERINGS
2012	\$146,030	\$27,916	\$2,000	\$778	\$2,778	\$0		1.37		\$141,371
2013	\$129,107	\$32,369	\$1,500	\$434	\$1,934	\$233		1.16		\$127,904
2014	\$172,112	\$32,370	\$1,000	\$662	\$1,662	\$0		0.58		\$140,590
2015	\$164,600	\$32,272	\$1,000	\$942	\$1,942	\$0		0.61		\$138,046
2016	\$154,277	\$0	\$500	\$1,451	\$1,951	\$0		0.32		\$138,851
2017	\$161,557	\$0	\$500	\$2,133	\$2,633	\$0		0.31		\$128,991
2018	\$167,438	\$0	\$500	\$2,002	\$2,502	\$0		0.30		\$134,731
2019	\$159,607	\$0	\$500	\$1,444	\$1,944	\$0		0.31		\$120,104
2020	\$124,781	\$0	\$250	\$550	\$800	\$0		0.20		\$90,848
2021	\$342,216	\$0	\$250	\$550	\$800	\$0		0.07		\$79,924
2022	\$79,079	\$0	\$250	\$505	\$755	\$0) \$755	0.32	\$79,834	\$66,524
% CHANGE	E MEMBERS	AVG WEEKLY ATTENDANCE	CHR ED FAITH FORM		REM	TOTAL IOVALS	CURR LOCAL EXPENSES	TOTAL OCWM EX	TOTAL PENDITURE	
2017-2022	-66.67	-60.00	-100.0			37.50	-51.05	-71.33	-51.38	
2012-2022	-66.67	-84.00	-100.0			100.00	-45.85	-72.82	-54.83	

ELEVEN YEAR CHURCH PROFILE BASED ON DATA REPORTED IN UCC YEARBOOKS



Church#: 861250

Assoc:	836	Schedule: 0	First Congregat	tional UCC			Janesville	١	VI 53548	
YEAR	MEMBERS	AVG WEEKLY ATTENDANCE	CHR ED/ FAITH FORM	CONFIRMATIO	N CO	NFESSION	TRANSFER OR REAFFIRM	DEATHS OR TRANS OUT	OTHER LOSSES	NET MEMBS ADDS-REMOVED
2012	296	123	60		2	5	10	14	7	-4
2013	280	117	73		0	10	0	11	15	-16
2014	257	97	75		3	0	6	16	16	-23
2015	224	88	67		0	0	0	6	27	-33
2016	238	95	78		5	12	2	5	0	14
2017	252	95	84		7	15	0	4	4	14
2018	240	88	83		0	7	5	6	18	-12
2019	254	85	41		3	0	21	8	2	14
2020	250	83	37		0	0	6	10	0	-4
2021	251	58	29		3	10	0	9	3	1
2022	247	55	30		0	8	0	7	5	-4
VEAD	CURRENT EXPENSES		-		TOTAL	OTHER		BASIC SUPP	-	PLEDGES AND
YEAR 2012	\$249,673	PAYMENTS \$0	SUPPORT U \$12,548	ICC GIVING \$2,367	OCWM \$14,915	GIFTS \$1,438		5.0	TOTAL EXPEND 3 \$266,026	
2012	\$236,000	\$0 \$0	\$12,548 \$11,680	\$2,307 \$1,680	\$13,360	\$1,438		4.9		
2013										
2014 2015	\$212,369 \$209,162	\$0 \$0	\$11,635 \$12,118	\$3,145 \$1,930	\$14,780 \$14,048	\$5,077 \$4,060		5.48 5.79		
2015	\$209,182 \$209,149	\$0 \$0	\$12,118 \$12,194	\$1,930 \$34,717	\$46,911	\$4,000 \$920		5.8		
2010		\$0 \$0	\$12,194 \$12,059	\$34,717 \$773	\$12,832	\$920 \$3,429		5.60		
2017	\$215,257 \$215,257	\$0 \$0	\$12,009	\$2,176	\$12,032 \$14,176	\$5,429 \$5,297		5.5		
2018	\$215,257 \$215,257	\$0 \$0	\$12,000	\$2,170 \$3,098	\$15,098	\$3,665		5.5		
2019	\$252,720	\$0 \$0	\$12,000	\$3,098 \$890	\$12,910	\$3,003		4.70		
2020	\$232,720	\$0 \$0	\$12,400	\$090 \$4,594	\$16,994	\$6,555 \$4,555		4.70		
2021	\$316,804	\$0 \$0	\$12,400 \$12,775	\$4,394 \$3,710	\$16,485	\$4,555 \$3,220		4.40		
2022	\$510,004	φυ	\$12,775	\$3,710	φ10,400	Φ 3,220	\$19,705	4.0	a a a a a a a a a a a a a a a a a a a	\$199,707
% CHANGE	MEMBERS	AVG WEEKLY ATTENDANCE	CHR ED FAITH FORM		REM	TOTAL 0	CURR LOCAL EXPENSES	TOTAL OCWM EX	TOTAL PENDITURE	
2017-2022	-1.98	-42.11	-64.29	-63.64		50.00	47.17	28.47	45.35	
2012-2022	-16.55	-55.28	-50.00	-52.94		-42.86	26.89	10.53	26.49	



-7.28

ELEVEN YEAR CHURCH PROFILE BASED ON DATA REPORTED IN UCC YEARBOOKS

Church#: 861270

2012-2022

-32.62

-67.83

-90.74

Assoc:	824	Schedule: 0	Immanuel UC	С			Kaukauna	W	I 54130	
YEAR	MEMBERS	AVG WEEKLY ATTENDANCE	CHR ED/ FAITH FORM	CONFIRMATIO	N CC	ONFESSION	TRANSFER OR REAFFIRM	DEATHS OR TRANS OUT	OTHER LOSSES	NET MEMBS ADDS-REMOVED
2012	279	115	54		0	0	2	8	9	-15
2013	279	115	54		0	0	0	0	0	0
2014	273	103	30		0	0	4	9	1	-6
2015	279	105	25		8	0	4	6	0	6
2016	225	89	27		2	0	0	14	36	-48
2017	225	79	30		3	0	4	7	0	0
2018	221	79	23		2	0	2	8	0	-4
2019	218	77	16		3	0	5	8	3	-3
2020	177	78	0		0	0	0	6	27	-33
2021	175	37	1		1	0	3	7	0	-3
2022	188	37	5		5	6	7	5	0	13
YEAR	CURRENT EXPENSES	CAPITAL PAYMENTS	-	TOT OTHER UCC GIVING	TOTAL OCWM	OTHER GIFTS		BASIC SUPP% CURR LOCAL	TOTAL EXPEND	PLEDGES AND OFFERINGS
2012	\$147,091	\$0	\$17,265	\$2,841	\$20,106	\$0	\$20,106	11.74	\$167,197	\$183,577
2013	\$147,091	\$0	\$14,365	\$4,934	\$19,299	\$0	\$19,299	9.77	\$166,390	\$0
2014	\$158,119	\$0	\$13,119	\$3,311	\$16,430	\$1,305	\$17,735	8.30	\$175,854	\$163,622
2015	\$205,741	\$0	\$12,457	\$17,260	\$29,717	\$2,906	\$32,623	6.05	\$238,364	\$138,401
2016	\$163,770	\$0	\$9,527	\$4,503	\$14,030	\$1,325	\$15,355	5.82	\$179,125	\$137,993
2017	\$126,409	\$0	\$11,287	\$6,744	\$18,031	\$4,176	\$22,207	8.93	\$148,616	\$136,014
2018	\$134,532	\$0	\$11,114	\$6,720	\$17,834	\$3,160		8.26	\$155,526	\$114,947
2019	\$122,495	\$0	\$8,480		\$11,093	\$1,900		6.92	\$135,488	\$106,389
2020	\$101,244	\$0	\$4,959	\$5,138	\$10,097	\$0		4.90	\$111,341	\$87,479
2021	\$100,001	\$0	\$10,002	\$1,250	\$11,252			10.00	\$114,154	\$125,028
2022	\$138,908	\$0	\$10,050	\$1,951	\$12,001	\$4,114	\$16,115	7.24	\$155,023	\$97,383
% CHANGE 2017-2022	E MEMBERS -16.44	AVG WEEKLY ATTENDANCE -53.16	CHR E FAITH FOR -83.3	M ADDITIONS	REM	TOTAL MOVALS -28.57	CURR LOCAL EXPENSES 9.89	TOTAL OCWM EXF -33.44	TOTAL PENDITURE 4.31	

-70.59

-5.56

-40.31

800.00





Church#: 861280

Assoc:	828	Schedule: 0	United Church	of Christ			Kempster	V	/I 54424	
YEAR	MEMBERS	AVG WEEKLY ATTENDANCE	CHR ED/ FAITH FORM	CONFIRMATION	N CONFE	ESSION	TRANSFER OR REAFFIRM	DEATHS OR TRANS OUT	OTHER LOSSES	NET MEMBS ADDS-REMOVED
2012	26	17	0	(D	0	0	2	0	-2
2013	25	17	0	(C	0	0	1	0	-1
2014	21	17	0	(C	0	0	1	3	-4
2015	21	15	4	(C	0	0	0	0	0
2016	20	15	0	(C	0	0	1	0	-1
2017	18	10	0	(C	0	0	0	2	-2
2018	17	9	0	(C	0	0	1	0	-1
2019	16	9	0	(0	0	0	1	0	-1
2020	16	9	0	(C	0	0	0	0	0
2021	13	8	0	(C	0	0	2	1	-3
2022	13	7	2	(0	0	0	0	0	0
VEAD	CURRENT EXPENSES		-	TOT OTHER	TOTAL OCWM	OTHER		BASIC SUPP%	TOTAL EXPEND	PLEDGES AND OFFERINGS
YEAR 2012	\$13,126	PAYMENTS \$0	\$75	\$48	\$123	GIFTS \$0		0.57	\$13,249	\$17,181
2012	\$16,442	\$0 \$0	\$125	\$ 4 0 \$70	\$125 \$195	\$0 \$0		0.76		\$14,148
2013	\$19,952	\$0 \$0	\$128	\$105	\$233	\$0 \$0		0.64	\$20,185	\$15,938
2015	\$15,006	\$0	\$150	\$375	\$525	\$0		1.00	\$15,531	\$15,361
2016	\$24,423	\$0	\$165	\$159	\$324	\$0		0.68		\$10,985
2017	\$14,942	\$0	\$175	\$290	\$465	\$0		1.17	\$15,407	\$9,681
2018	\$16,601	\$0	\$175	\$145	\$320	\$0	\$320	1.05	\$16,921	\$10,643
2019	\$15,296	\$0	\$175	\$177	\$352	\$0	\$352	1.14	\$15,648	\$11,952
2020	\$16,628	\$0	\$1,525	\$647	\$2,172	\$0	\$2,172	9.17	\$18,800	\$12,052
2021	\$11,993	\$0	\$400	\$0	\$400	\$0	\$400	3.34	\$12,393	\$1,367
2022	\$17,153	\$0	\$800	\$180	\$980	\$0	\$980	4.66	\$18,133	\$11,318
% CHANGE	E MEMBERS	AVG WEEKLY ATTENDANCE	CHR ED. FAITH FORM		TO REMOV		CURR LOCAL EXPENSES	TOTAL OCWM EX	TOTAL PENDITURE	
2017-2022	-27.78	-30.00	0.00			0.00	14.80	110.75	17.69	
2012-2022	-50.00	-58.82	0.00	0.00	-10	0.00	30.68	696.75	36.86	

ELEVEN YEAR CHURCH PROFILE BASED ON DATA REPORTED IN UCC YEARBOOKS



Assoc:	832	Schedule: 0	Somers Comm	nunity UCC			Kenosha	W	/I 53144	
YEAR	MEMBERS	AVG WEEKLY ATTENDANCE	CHR ED/ FAITH FORM	CONFIRMATIO	N CO	NFESSION	TRANSFER OR REAFFIRM	DEATHS OR TRANS OUT	OTHER LOSSES	NET MEMBS ADDS-REMOVED
2012	167	56	20		0	0	3	10	28	-35
2013	148	44	15		0	0	3	5	17	-19
2014	134	49	15		3	0	7	2	22	-14
2015	120	44	20		5	0	5	2	22	-14
2016	105	40	0		1	0	2	6	12	-15
2017	103	37	0		3	0	0	5	7	-9
2018	100	37	0		1	0	1	4	1	-3
2019	89	32	0		0	0	0	1	10	-11
2020	75	24	0		0	0	0	4	10	-14
2021	69	23	0		0	0	1	3	4	-6
2022	67	22	0		1	0	1	2	2	-2
YEAR	CURRENT EXPENSES	CAPITAL PAYMENTS		TOT OTHER JCC GIVING	TOTAL OCWM	OTHER GIFTS		BASIC SUPP% CURR LOCAL	TOTAL EXPEND	PLEDGES AND OFFERINGS
2012	\$130,799	\$10,866	\$5,143	\$1,253	\$6,396	\$1,349		3.93	\$149,410	\$100,142
2013	\$136,549	\$0	\$5,935	\$1,311	\$7,246	\$3,989	\$11,235	4.35	\$147,784	\$98,089
2014	\$139,514	\$35,843	\$5,500	\$1,224	\$6,724	\$0	\$6,724	3.94	\$182,081	\$98,821
2015	\$134,653	\$0	\$5,064	\$867	\$5,931	\$2,316	\$8,247	3.76	\$142,900	\$96,359
2016	\$146,734	\$0	\$5,425	\$6,248	\$11,673	\$3,010	\$14,683	3.70	\$161,417	\$134,248
2017	\$57,320	\$0	\$3,169	\$1,682	\$4,851	\$5,000	\$9,851	5.53	\$67,171	\$90,129
2018	\$119,803	\$0	\$3,652	\$2,691	\$6,343	\$2,896	\$9,239	3.05	\$129,042	\$91,010
2019	\$76,200	\$0	\$3,003	\$5,702	\$8,705	\$1,605	\$10,310	3.94	\$86,510	\$85,080
2020	\$105,150	\$0	\$4,311	\$1,183	\$5,494	\$1,243		4.10	\$111,887	\$83,228
2021	\$107,938	\$0	\$3,930	\$303	\$4,233	\$1,255		3.64	\$113,426	\$84,058
2022	\$117,438	\$24,885	\$5,309	\$1,588	\$6,897	\$0	\$6,897	4.52	\$124,335	\$87,242
% CHANGE	E MEMBERS	AVG WEEKLY ATTENDANCE	CHR ED FAITH FORM			TOTAL OVALS	CURR LOCAL EXPENSES	TOTAL OCWM EXI	TOTAL PENDITURE	
2017-2022	-34.95		0.0			-66.67	104.88	42.18	85.10	
2012-2022	-59.88	-60.71	-100.0	0 -33.33		-89.47	-10.21	7.83	-16.78	





Church#: 861300

Assoc:	832	Schedule: 0	Peace United (Church of Christ			Kewaskum	W	/I 53040	
YEAR	MEMBERS	AVG WEEKLY ATTENDANCE	CHR ED/ FAITH FORM	CONFIRMATIO	N CO	NFESSION	TRANSFER OR REAFFIRM	DEATHS OR TRANS OUT	OTHER LOSSES	NET MEMBS ADDS-REMOVED
2012	592	250	167		6	13	7	17	8	1
2013	586	268	177	1	0	10	0	11	15	-6
2014	555	236	156		4	4	7	9	37	-31
2015	527	235	149	1	0	4	2	11	33	-28
2016	537	230	159		7	9	9	8	7	10
2017	505	218	149	1	3	5	5	10	45	-32
2018	505	203	168	1	0	4	2	8	8	0
2019	487	209	236		5	11	0	9	25	-18
2020	479	111	235		8	0	2	18	0	-8
2021	402	80	93		5	0	17	27	72	-77
2022	358	99	33		5	10	0	13	46	-44
YEAR	CURRENT EXPENSES	CAPITAL PAYMENTS		TOT OTHER JCC GIVING	TOTAL OCWM	OTHER GIFTS		BASIC SUPP% CURR LOCAL	TOTAL EXPEND	PLEDGES AND OFFERINGS
2012	\$296,000	\$44,016	\$27,950	\$14,336	\$42,286	\$26,480		9.44	\$408,782	
2013	\$305,636	\$29,074	\$28,550	\$13,259	\$41,809	\$23,144	\$64,953	9.34	\$399,663	\$408,039
2014	\$307,293	\$94,597	\$29,070	\$14,360	\$43,430	\$26,202	\$69,632	9.46	\$471,522	\$377,185
2015	\$316,968	\$69,817	\$29,940	\$15,057	\$44,997	\$27,797	\$72,794	9.45	\$459,579	\$363,050
2016	\$307,877	\$32,184	\$31,000	\$19,279	\$50,279	\$24,768	\$75,047	10.07	\$415,108	\$418,010
2017	\$325,312	\$12,106	\$31,950	\$20,103	\$52,053	\$25,224	\$77,277	9.82	\$402,589	\$393,164
2018	\$329,010	\$46,466	\$32,909	\$20,971	\$53,880	\$20,859		10.00		\$387,991
2019	\$360,129	\$18,393	\$32,909	\$10,429	\$43,338	\$27,492		9.14	\$430,959	\$380,813
2020	\$315,374	\$13,928	\$33,567	\$3,720	\$37,287	\$13,418		10.64	\$366,079	\$338,408
2021	\$341,649	\$9,315	\$33,567	\$4,382	\$37,949	\$13,716	\$51,665	9.82	\$393,314	\$377,325
2022	\$330,365	\$0	\$34,238	\$2,923	\$37,161	\$12,035	\$49,196	10.36	\$379,561	\$0
% CHANGE			CHR ED FAITH FORM	ADDITIONS	REM	IOVALS	CURR LOCAL EXPENSES		TOTAL PENDITURE	
2017-2022	-29.11		-77.8			7.27	1.55	-28.61	-5.72	
2012-2022	-39.53	-60.40	-80.2	4 -42.31		136.00	11.61	-12.12	-7.15	



ELEVEN YEAR CHURCH PROFILE BASED ON DATA REPORTED IN UCC YEARBOOKS

Assoc:	832	Schedule: 0	New Horizon l	JCC			Town of Far	mington	WI	53040	
YEAR	MEMBERS	AVG WEEKLY ATTENDANCE	CHR ED/ FAITH FORM	CONFIRMATIO	N CO	NFESSION	TRANSFER OR REAFFIRM	DEATHS OI TRANS OU		OTHER LOSSES	NET MEMBS ADDS-REMOVED
2012	126	83	29		3	0	0		1	2	0
2013	141	86	40		2	0	20		6	1	15
2014	138	86	40		0	0	0	:	3	0	-3
2015	153	75	40		5	0	15	:	2	3	15
2016	153	75	40		0	0	0		0	0	0
2017	157	72	36		4	0	6	:	3	3	4
2018	154	74	31		0	0	8	1	1	0	-3
2019	157	65	30		0	0	0		5	6	-11
2020	142	43	24		0	0	4	:	2	17	-15
2021	121	41	29		0	0	0		5	16	-21
2022	105	51	15		5	4	2	:	3	0	8
	CURRENT	CAPITAL		TOT OTHER	TOTAL	OTHER		BASIC SUPP			PLEDGES AND
YEAR	EXPENSES	PAYMENTS		UCC GIVING	OCWM	GIFTS				OTAL EXPEND	OFFERINGS
2012	\$112,423	\$0	\$6,300	\$2,390	\$8,690	\$1,615		5.6		\$122,728	\$106,501
2013	\$98,457	\$0	\$6,200	\$3,973	\$10,173	\$750		6.3		\$109,380	\$106,758
2014	\$108,620	\$296	\$6,200	\$10,528	\$16,728	\$3,671		5.7		\$129,315	\$108,493
2015	\$110,896	\$20,961	\$6,400	\$1,346	\$7,746	\$3,062		5.7	77	\$142,665	\$106,975
2016	\$110,896	\$0	\$6,500	\$1,756	\$8,256	\$0	\$8,256	5.8	36	\$119,152	\$0
2017	\$109,147	\$0	\$6,600	\$2,593	\$9,193	\$0	\$9,193	6.0)5	\$118,340	\$107,939
2018	\$116,946	\$28,934	\$6,600	\$1,790	\$8,390	\$500	\$8,890	5.6	64	\$125,836	\$116,140
2019	\$108,584	\$29,040	\$6,600	\$2,674	\$9,274	\$0	\$9,274	6.0)8	\$117,858	\$97,145
2020	\$105,909	\$0	\$6,600	\$982	\$7,582	\$0	\$7,582	6.2	23	\$113,491	\$63,836
2021	\$98,007	\$0	\$2,600	\$660	\$3,260	\$0	\$3,260	2.6	65	\$101,267	\$92,569
2022	\$114,278	\$0	\$1,200	\$454	\$1,654	\$0	\$1,654	1.()5	\$115,932	\$86,539
% CHANGE	E MEMBERS	AVG WEEKLY ATTENDANCE	CHR EI FAITH FOR		REM	TOTAL IOVALS	CURR LOCAL EXPENSES	TOTAL OCWM E	XPE	TOTAL NDITURE	
2017-2022	-33.12	-29.17	-58.3	33 10.00		-50.00	4.70	-82.01		-2.03	
2012-2022	-16.67	-38.55	-48.2	28 266.67		0.00	1.65	-80.97		-5.54	

ELEVEN YEAR CHURCH PROFILE BASED ON DATA REPORTED IN UCC YEARBOOKS



Assoc:	824	Schedule: 0	Bethlehem UC	С			Kiel	W	I 53042	
YEAR	MEMBERS	AVG WEEKLY ATTENDANCE	CHR ED/ FAITH FORM	CONFIRMATIO	N CON	FESSION	TRANSFER OR REAFFIRM	DEATHS OR TRANS OUT	OTHER LOSSES	NET MEMBS ADDS-REMOVED
2012	210	127	3		0	0	0	0	0	0
2013	210	127	3		0	0	0	0	0	0
2014	215	102	54		5	0	1	1	0	5
2015	204	91	48		0	0	0	9	2	-11
2016	204	91	48		0	0	0	0	0	0
2017	207	85	28	1	0	1	10	4	6	11
2018	214	60	33		8	0	6	3	4	7
2019	214	60	33		0	0	0	0	0	0
2020	198	51	10		2	0	0	18	0	-16
2021	190	39	19		4	0	1	4	1	0
2022	160	42	18	:	2	0	3	6	29	-30
YEAR	CURRENT EXPENSES	CAPITAL PAYMENTS		FOT OTHER ICC GIVING	TOTAL OCWM	OTHER GIFTS		BASIC SUPP% CURR LOCAL	TOTAL EXPEND	PLEDGES AND OFFERINGS
2012	\$100,960	\$0	\$8,490	\$842	\$9,332	\$0	\$9,332	8.41	\$110,292	\$0
2013	\$100,960	\$0	\$9,052	\$810	\$9,862	\$0	\$9,862	8.97	\$110,822	\$0
2014	\$112,684	\$0	\$8,425	\$503	\$8,928	\$0	\$8,928	7.48	\$121,612	\$106,272
2015	\$119,694	\$64,278	\$7,945	\$207	\$8,152	\$0	\$8,152	6.64	\$192,124	\$200,561
2016	\$119,694	\$0	\$6,340	\$1,296	\$7,636	\$0	\$7,636	5.30	\$127,330	\$0
2017	\$116,137	\$80,000	\$4,310	\$1,478	\$5,788	\$0	\$5,788	3.71	\$121,925	\$101,926
2018	\$127,645	\$0	\$6,500	\$1,708	\$8,208	\$993		5.09	\$136,846	\$117,078
2019	\$127,645	\$0	\$6,500	\$1,402	\$7,902	\$0		5.09	\$135,547	\$0
2020	\$127,645	\$0	\$3,650	\$0	\$3,650	\$0		2.86	\$131,295	\$0
2021	\$86,420	\$0	\$5,000	\$678	\$5,678	\$4,976		5.79	\$97,074	\$93,744
2022	\$86,420	\$0	\$4,500	\$312	\$4,812	\$0	\$4,812	5.21	\$91,232	\$97,646
% CHANGE	E MEMBERS	AVG WEEKLY ATTENDANCE	CHR ED FAITH FORM			TOTAL OVALS	CURR LOCAL EXPENSES	TOTAL OCWM EXI	TOTAL PENDITURE	
2017-2022	-22.71	-50.59	-35.7			250.00	-25.59	-16.86	-25.17	
2012-2022	-23.81	-66.93	500.00	0.00		0.00	-14.40	-48.44	-17.28	

ELEVEN YEAR CHURCH PROFILE BASED ON DATA REPORTED IN UCC YEARBOOKS



Church#: 861320

Assoc:	824	Schedule: 0	Saint Peter's U				Kiel		WI 53042	
A550C.	024	Schedule.	Saint Felers U				Nei		WI 55042	
YEAR	MEMBERS	AVG WEEKLY ATTENDANCE	CHR ED/ FAITH FORM	CONFIRMATIO	N CO	NFESSION	TRANSFER OR REAFFIRM	DEATHS OR TRANS OUT	-	NET MEMBS ADDS-REMOVED
2012	721	200	104		4	0	4	61	47	-100
2013	596	200	106		8	0	8	22	119	-125
2014	598	130	73	1	11	0	11	11	11	0
2015	569	160	88		9	0	3	21	20	-29
2016	563	160	45	1	10	0	2	18	0	-6
2017	519	125	103		6	0	18	31	37	-44
2018	510	125	107		4	0	1	14	0	-9
2019	452	98	36		1	0	1	18	42	-58
2020	433	58	30		5	0	0	12	0	-7
2021	419	72	51		0	0	5	29	0	-24
2022	441	72	51	1	10	0	19	4	3	22
YEAR	CURRENT EXPENSES	CAPITAL PAYMENTS		TOT OTHER JCC GIVING	TOTAL OCWM	OTHER GIFTS		BASIC SUPP CURR LOCA	% L TOTAL EXPEND	PLEDGES AND OFFERINGS
2012	\$185,553	\$0	\$18,908	\$1,775	\$20,683	\$13,250		10.1		
2013	\$197,093	\$0	\$28,000	\$3,378	\$31,378	\$19,468		14.2	1 \$247,939	\$216,091
2014	\$199,137	\$105,654	\$17,800	\$2,699	\$20,499	\$46,729	\$67,228	8.9	4 \$372,019	\$218,683
2015	\$247,499	\$7,635	\$20,819	\$1,107	\$21,926	\$0	\$21,926	8.4	1 \$277,060	\$314,318
2016	\$169,972	\$0	\$18,361	\$22,965	\$41,326	\$33,618	\$74,944	10.8	0 \$244,916	\$194,956
2017	\$192,048	\$0	\$22,000	\$3,429	\$25,429	\$69,148	\$94,577	11.4	6 \$286,625	\$185,222
2018	\$194,085	\$0	\$20,400	\$1,455	\$21,855	\$0	\$21,855	10.5	1 \$215,940	\$0
2019	\$192,868	\$0	\$20,760	\$1,905	\$22,665	\$0	\$22,665	10.7	6 \$215,533	\$183,463
2020	\$179,095	\$0	\$24,000	\$310	\$24,310	\$10,050	\$34,360	13.4	0 \$213,455	\$163,631
2021	\$183,337	\$0	\$24,000	\$24,572	\$48,572	\$0	\$48,572	13.0	9 \$231,909	\$141,923
2022	\$197,049	\$0	\$25,000	\$5,757	\$30,757	\$0	\$30,757	12.6	9 \$227,806	\$178,906
% CHANGE	MEMBERS	AVG WEEKLY ATTENDANCE	CHR ED FAITH FORM		REM	TOTAL IOVALS	CURR LOCAL EXPENSES	TOTAL OCWM EX	TOTAL XPENDITURE	
2017-2022	-15.03	-42.40	-50.4			-89.71	2.60	20.95	-20.52	
2012-2022	-38.83	-64.00	-50.9			-93.52	6.20	48.71	3.79	

ELEVEN YEAR CHURCH PROFILE BASED ON DATA REPORTED IN UCC YEARBOOKS



Assoc:	824	Schedule: 0	Grace United (Church of Christ			Kohler	V	VI 53044	
YEAR	MEMBERS	AVG WEEKLY ATTENDANCE	CHR ED/ FAITH FORM	CONFIRMATIO	N CO	NFESSION	TRANSFER OR REAFFIRM	DEATHS OR TRANS OUT	OTHER LOSSES	NET MEMBS ADDS-REMOVED
2012	304	95	49		3	2	0	2	10	-7
2013	298	86	77		9	0	2	4	13	-6
2014	294	85	336		3	0	5	8	4	-4
2015	285	79	54		0	0	4	4	9	-9
2016	287	77	49		3	0	5	4	2	2
2017	252	72	21		1	0	0	8	9	-16
2018	262	85	26		1	0	13	4	0	10
2019	260	78	14		4	0	5	11	0	-2
2020	259	29	6		3	0	0	4	0	-1
2021	237	25	8		0	0	0	22	0	-22
2022	201	29	12		1	0	0	6	31	-36
YEAR	CURRENT EXPENSES	CAPITAL PAYMENTS	-	TOT OTHER JCC GIVING	TOTAL OCWM	OTHER GIFTS		BASIC SUPP% CURR LOCAL	TOTAL EXPEND	PLEDGES AND OFFERINGS
2012	\$132,702	\$27,220	\$7,365	\$1,532	\$8,897	\$3,246	\$12,143	5.55	\$172,065	\$126,285
2013	\$121,701	\$0	\$6,094	\$860	\$6,954	\$2,156	\$9,110	5.01	\$130,811	\$114,608
2014	\$127,270	\$0	\$6,104	\$1,137	\$7,241	\$7,054	\$14,295	4.80	\$141,565	\$120,133
2015	\$127,482	\$0	\$6,355	\$12,766	\$19,121	\$0	\$19,121	4.99	\$146,603	\$118,027
2016	\$126,540	\$0	\$6,230	\$4,108	\$10,338	\$8,660	\$18,998	4.92	\$145,538	\$114,117
2017	\$142,430	\$0	\$6,000	\$889	\$6,889	\$0	. ,	4.21		\$116,508
2018	\$148,665	\$0	\$6,547	\$1,484	\$8,031	\$0		4.40		
2019	\$148,665	\$0	\$7,607	\$1,032	\$8,639	\$0		5.12	. ,	\$123,226
2020	\$137,959	\$0	\$6,975	\$1,179	\$8,154	\$0		5.06		\$111,484
2021	\$139,880	\$0	\$6,575	\$290	\$6,865	\$0		4.70	. ,	
2022	\$144,013	\$0	\$7,112	\$9,062	\$16,174	\$16,800	\$32,974	4.94	\$176,987	\$109,348
% CHANGE		AVG WEEKLY ATTENDANCE	CHR EE FAITH FOR	M ADDITIONS	REM	OVALS	CURR LOCAL EXPENSES		TOTAL PENDITURE	
2017-2022	-20.24		-42.8			117.65	1.11	134.78	18.53	
2012-2022	-33.88	-69.47	-75.5	-80.00		208.33	8.52	81.79	2.86	



ELEVEN YEAR CHURCH PROFILE BASED ON DATA REPORTED IN UCC YEARBOOKS

Assoc:	828	Schedule: 0	First Congrega	ational UCC			La Crosse	V	/I 54601	
YEAR	MEMBERS	AVG WEEKLY ATTENDANCE	CHR ED/ FAITH FORM	CONFIRMATIO	N COI	NFESSION	TRANSFER OR REAFFIRM	DEATHS OR TRANS OUT	OTHER LOSSES	NET MEMBS ADDS-REMOVED
2012	620	173	138		7	0	34	16	106	-81
2013	627	154	142		5	1	16	10	5	7
2014	640	155	132		9	0	18	14	0	13
2015	501	139	91		0	0	17	9	147	-139
2016	508	121	100		8	0	21	11	11	7
2017	517	135	180		0	0	20	2	9	9
2018	503	111	76		6	0	9	10	19	-14
2019	508	123	67		0	0	13	7	1	5
2020	470	106	68	1	0	0	0	3	45	-38
2021	448	68	65		0	0	8	12	18	-22
2022	422	78	86		2	0	1	19	10	-26
YEAR	CURRENT EXPENSES	CAPITAL PAYMENTS	-	TOT OTHER UCC GIVING	TOTAL OCWM	OTHER GIFTS		BASIC SUPP% CURR LOCAL	TOTAL EXPEND	PLEDGES AND OFFERINGS
2012	\$412,291	\$0	\$38,400	\$5,635	\$44,035	\$5,775		9.31	\$462,101	\$381,263
2013	\$408,246	\$0	\$38,400	\$4,802	\$43,202	\$2,951	\$46,153	9.41	\$454,399	\$365,247
2014	\$426,066	\$0	\$38,400	\$3,618	\$42,018	\$5,818	\$47,836	9.01	\$473,902	\$361,337
2015	\$395,184	\$0	\$39,000	\$4,557	\$43,557	\$2,570	\$46,127	9.87	\$441,311	\$353,299
2016	\$388,007	\$0	\$39,000	\$14,725	\$53,725	\$3,741	\$57,466	10.05	\$445,473	\$331,522
2017	\$364,712	\$0	\$39,000	\$5,675	\$44,675	\$3,427	\$48,102	10.69		\$333,341
2018	\$360,058	\$0	\$39,780	\$5,157	\$44,937	\$0		11.05		\$348,855
2019	\$361,166	\$0	\$40,000	\$5,775	\$45,775	\$2,276		11.08		\$361,069
2020	\$389,807	\$0	\$40,250	\$4,395	\$44,645	\$4,456		10.33		\$369,310
2021	\$379,016	\$0	\$40,000	\$6,356	\$46,356	\$2,543		10.55		\$372,545
2022	\$423,842	\$0	\$40,000	\$4,884	\$44,884	\$4,310	\$49,194	9.44	\$473,036	\$354,869
% CHANGE	E MEMBERS		CHR EI FAITH FOR	M ADDITIONS	REM	OVALS	CURR LOCAL EXPENSES		TOTAL PENDITURE	
2017-2022	-18.38		-52.2			163.64	16.21	0.47	14.59	
2012-2022	-31.94	-54.91	-37.6	-92.68		-76.23	2.80	1.93	2.37	





Assoc:	828	Schedule: 0	Saint John's U	ICC			La Crosse	١	VI 54601	
YEAR	MEMBERS	AVG WEEKLY ATTENDANCE	CHR ED/ FAITH FORM	CONFIRMATION	1 COI	NFESSION	TRANSFER OR REAFFIRM	DEATHS OR TRANS OUT	OTHER LOSSES	NET MEMBS ADDS-REMOVED
2012	129	30	12	Ę	5	1	1	4	0	3
2013	125	32	18	,	1	0	0	5	0	-4
2014	124	32	20	3	3	0	0	4	0	-1
2015	123	32	17	(C	0	0	1	0	-1
2016	123	32	17	(D	0	0	0	0	0
2017	120	25	16		2	0	0	5	0	-3
2018	119	22	14	(C	0	0	1	0	-1
2019	118	24	9	2	2	0	0	3	0	-1
2020	120	25	5		1	1	1	1	0	2
2021	120	24	12	()	0	0	0	0	0
2022	120	24	12	()	0	0	0	0	0
	CURRENT	CAPITAL	BASIC	TOT OTHER	TOTAL	OTHER	WIDER	BASIC SUPP%	1	PLEDGES AND
YEAR	EXPENSES	PAYMENTS			OCWM	GIFTS			, . TOTAL EXPEND	OFFERINGS
2012	\$63,942	\$0	\$2,083	\$1,170	\$3,253	\$4,764		3.26		\$36,726
2013	\$49,514	\$0	\$2,283	\$1,066	\$3,349	\$4,742	\$8,091	4.6	\$57,605	\$34,726
2014	\$54,347	\$0	\$2,406	\$1,245	\$3,651	\$0	\$3,651	4.43	\$57,998	\$31,308
2015	\$53,246	\$0	\$1,929	\$1,412	\$3,341	\$0	\$3,341	3.62	2 \$56,587	\$53,124
2016	\$53,246	\$0	\$1,770	\$1,239	\$3,009	\$0	\$3,009	3.32	2 \$56,255	\$0
2017	\$48,889	\$0	\$20	\$915	\$935	\$0	\$935	0.04	\$49,824	\$33,927
2018	\$50,481	\$0	\$20	\$7,028	\$7,048	\$680	\$7,728	0.04	\$58,209	\$29,012
2019	\$52,902	\$0	\$20	\$1,060	\$1,080	\$0	\$1,080	0.04	\$53,982	\$26,157
2020	\$43,893	\$0	\$20	\$5,793	\$5,813	\$1,220	\$7,033	0.05	5 \$50,926	\$27,623
2021	\$45,941	\$0	\$20	\$5,513	\$5,533	\$2,680		0.04		\$23,878
2022	\$45,941	\$0	\$20	\$640	\$660	\$0	\$660	0.04	\$46,601	\$0
% CHANGE	E MEMBERS	AVG WEEKLY ATTENDANCE	CHR EI FAITH FOR			TOTAL OVALS	CURR LOCAL EXPENSES	TOTAL OCWM EX	TOTAL PENDITURE	
2017-2022	0.00	-4.00	-25.0	-100.00		-100.00	-6.03	-29.41	-6.47	
2012-2022	-6.98	-20.00	0.0	-100.00		-100.00	-28.15	-79.71	-35.24	



ELEVEN YEAR CHURCH PROFILE BASED ON DATA REPORTED IN UCC YEARBOOKS

Church#: 861360

Assoc:	828	Schedule: 0	Trinity UCC			La Crosse	W	/I 54601	
YEAR	MEMBERS	AVG WEEKLY ATTENDANCE	CHR ED/ FAITH FORM	CONFIRMATION	CONFESSION	TRANSFER OR REAFFIRM	DEATHS OR TRANS OUT	OTHER LOSSES	NET MEMBS ADDS-REMOVED
2012	115	35	19	0	0	7	1	6	0
2013	114	32	11	2	0	0	1	2	-1
2014	102	38	8	0	0	0	12	0	-12
2015	101	35	13	0	0	1	0	2	-1
2016	92	34	15	0	0	2	2	9	-9
2017	99	34	15	0	0	9	1	1	7
2018	102	45	32	0	1	9	7	0	3
2019	102	41	25	0	1	2	3	0	0
2020	102	25	32	0	0	0	0	0	0
2021	102	26	10	5	0	5	2	8	0
2022	100	30	13	0	0	0	2	0	-2
YEAR	CURRENT EXPENSES	CAPITAL PAYMENTS	BASIC SUPPORT	UCC GIVING O	OTAL OTHER CWM GIFTS	6 MISSION	BASIC SUPP% CURR LOCAL	TOTAL EXPEND	PLEDGES AND OFFERINGS
2012	\$118,568	\$0	\$5 745	\$784 \$	6 529 \$10	0 \$6.629	4 85	\$125 197	\$64 826

YEAR	EXPENSES	PAYMENTS	SUPPORT	UCC GIVING	OCWM	GIFTS	MISSION	CURR LOCAL	TOTAL EXPEND	OFFERINGS
2012	\$118,568	\$0	\$5,745	\$784	\$6,529	\$100	\$6,629	4.85	\$125,197	\$64,826
2013	\$60,904	\$0	\$3,686	\$663	\$4,349	\$0	\$4,349	6.05	\$65,253	\$44,077
2014	\$61,148	\$0	\$3,116	\$3,722	\$6,838	\$0	\$6,838	5.10	\$67,986	\$54,657
2015	\$53,726	\$0	\$2,683	\$399	\$3,082	\$0	\$3,082	4.99	\$56,808	\$0
2016	\$75,054	\$0	\$1,528	\$1,318	\$2,846	\$0	\$2,846	2.04	\$77,900	\$0
2017	\$71,380	\$0	\$1,570	\$1,082	\$2,652	\$0	\$2,652	2.20	\$74,032	\$59,828
2018	\$74,748	\$0	\$1,275	\$1,210	\$2,485	\$0	\$2,485	1.71	\$77,233	\$57,917
2019	\$77,616	\$0	\$1,310	\$1,322	\$2,632	\$0	\$2,632	1.69	\$80,248	\$0
2020	\$72,057	\$0	\$1,310	\$1,690	\$3,000	\$0	\$3,000	1.82	\$75,057	\$59,404
2021	\$54,028	\$0	\$1,300	\$1,528	\$2,828	\$0	\$2,828	2.41	\$56,856	\$50,658
2022	\$43,729	\$0	\$1,050	\$1,370	\$2,420	\$0	\$2,420	2.40	\$46,149	\$0
		AVG WEEKLY	CHR EI	D/ TOTAL	ΤΟΤΑ	L CU	RR LOCAL	TOTAL	TOTAL	
% CHANGE	MEMBERS	ATTENDANCE	FAITH FOR	M ADDITIONS	REMOVAL	.S E	EXPENSES	OCWM EX	PENDITURE	
2017-2022	1.01	-11.76	-13.3	-100.00	0.0	00	-38.74	-8.75	-37.66	
2012-2022	-13.04	-14.29	-31.5	-100.00	-71.4	13	-63.12	-62.93	-63.14	



ELEVEN YEAR CHURCH PROFILE BASED ON DATA REPORTED IN UCC YEARBOOKS


Assoc:	828	Schedule: 0	Congregational	UCC			Ladysmith	v	VI 54848	
YEAR	MEMBERS	AVG WEEKLY ATTENDANCE	CHR ED/ FAITH FORM	CONFIRMATIO	N COI	NFESSION	TRANSFER OR REAFFIRM	DEATHS OR TRANS OUT	OTHER LOSSES	NET MEMBS ADDS-REMOVED
2012	114	47	16		5	0	1	4	0	2
2013	111	42	26		0	0	0	3	0	-3
2014	111	42	26		0	0	0	0	0	0
2015	117	40	26		0	7	0	1	0	6
2016	86	36	22		3	0	1	13	9	-18
2017	86	36	22		0	0	0	0	0	0
2018	86	36	22		0	0	0	0	0	0
2019	86	36	22		0	0	0	0	0	0
2020	86	36	22		0	0	0	0	0	0
2021	86	36	22		0	0	0	0	0	0
2022	86	36	22		0	0	0	0	0	0
YEAR	CURRENT EXPENSES	CAPITAL PAYMENTS	-	TOT OTHER JCC GIVING	TOTAL OCWM	OTHEF GIFTS		BASIC SUPP%	TOTAL EXPEND	PLEDGES AND OFFERINGS
2012	\$92,926	\$0	\$4,500	\$2,600	\$7,100	\$2,554		4.84		
2013	\$102,106	\$0	\$4,920	\$2,195	\$7,115	\$2,598		4.82		
2014	\$102,106	\$0	\$4,600	\$1,825	\$6,425	\$0		4.51	\$108,531	\$0
2015	\$88,324	\$0	\$4,600	\$6,635	\$11,235	\$0) \$11,235	5.21	\$99,559	\$78,924
2016	\$99,098	\$0	\$4,600	\$6,374	\$10,974	\$210) \$11,184	4.64	\$110,282	\$73,206
2017	\$99,098	\$0	\$4,600	\$1,250	\$5,850	\$0	\$5,850	4.64	\$104,948	\$0
2018	\$99,098	\$0	\$4,600	\$700	\$5,300	\$0	\$5,300	4.64	\$104,398	
2019	\$99,098	\$0	\$4,600	\$1,894	\$6,494	\$0		4.64	. ,	
2020	\$99,098	\$0	\$0	\$0	\$0	\$0		0.00		\$0
2021	\$99,098	\$0	\$4,850	\$2,071	\$6,921	\$0		4.89	. ,	\$0
2022	\$99,098	\$0	\$4,950	\$1,292	\$6,242	\$0) \$6,242	5.00	\$105,340	\$0
% CHANGE	E MEMBERS	AVG WEEKLY ATTENDANCE	CHR ED FAITH FORM			OVALS	CURR LOCAL EXPENSES	TOTAL OCWM EX	TOTAL PENDITURE	
2017-2022	0.00		0.00	0.00		0.00	0.00	6.70	0.37	
2012-2022	-24.56	-23.40	37.50	0 -100.00		-100.00	6.64	-12.08	2.69	





Church#: 861390

Assoc:	832	Schedule: 0	First Congrega	ational UCC			Lake Geneva	W	/I 53147	
YEAR	MEMBERS	AVG WEEKLY ATTENDANCE	CHR ED/ FAITH FORM	CONFIRMATION	N COI	NFESSION	TRANSFER OR REAFFIRM	DEATHS OR TRANS OUT	OTHER LOSSES	NET MEMBS ADDS-REMOVED
2012	93	62	25		0	0	1	4	0	-3
2013	93	63	25	:	3	2	0	5	0	0
2014	99	66	23		0	5	6	2	3	6
2015	98	59	15	:	2	0	5	2	3	2
2016	78	53	12	:	3	1	0	3	21	-20
2017	62	46	12		0	0	0	7	9	-16
2018	56	45	12	:	3	2	0	9	2	-6
2019	90	40	12		0	0	0	1	4	-5
2020	84	35	9	:	2	3	0	2	9	-6
2021	79	25	4		0	0	0	2	3	-5
2022	78	21	4		0	2	1	3	1	-1
YEAR	CURRENT EXPENSES	CAPITAL PAYMENTS		TOT OTHER JCC GIVING	TOTAL OCWM	OTHER GIFTS		BASIC SUPP% CURR LOCAL	TOTAL EXPEND	PLEDGES AND OFFERINGS
2012	\$136,842	\$0	\$4,048	\$2,066	\$6,114	\$1,478		2.96	\$144,434	\$96,072
2013	\$133,862	\$0	\$3,415	\$1,290	\$4,705	\$1,241	\$5,946	2.55	\$139,808	\$95,610
2014	\$138,598	\$0	\$3,377	\$655	\$4,032	\$1,600	\$5,632	2.44	\$144,230	\$83,167
2015	\$132,924	\$0	\$4,952	\$363	\$5,315	\$2,822	\$8,137	3.73	\$141,061	\$98,830
2016	\$132,255	\$0	\$4,742	\$881	\$5,623	\$1,872	\$7,495	3.59	\$139,750	\$122,476
2017	\$130,073	\$0	\$3,276	\$2,761	\$6,037	\$1,576		2.52	\$137,686	\$100,721
2018	\$131,549	\$0	\$3,954	\$1,705	\$5,659	\$3,240		3.01	\$140,448	\$104,525
2019	\$120,857	\$0	\$2,399	\$740	\$3,139	\$900	. ,	1.98	. ,	\$82,933
2020	\$118,119	\$0	\$2,337	\$895	\$3,232	\$1,537		1.98	\$122,888	\$84,712
2021	\$114,414	\$0	\$2,025	\$1,395	\$3,420	\$655		1.77		\$81,691
2022	\$108,967	\$0	\$1,775	\$1,063	\$2,838	\$347	\$3,185	1.63	\$112,152	\$76,109
% CHANGE			CHR ED FAITH FORI	M ADDITIONS		OVALS	CURR LOCAL EXPENSES		TOTAL PENDITURE	
2017-2022	25.81		-66.6			-75.00	-16.23	-52.99	-18.55	
2012-2022	-16.13	-66.13	-84.0	0 200.00		0.00	-20.37	-53.58	-22.35	





Church#: 861400

Assoc:	836	Schedule: 0	First Congrega	tional UCC			Lake Mills	V	VI 53551	
YEAR	MEMBERS	AVG WEEKLY ATTENDANCE	CHR ED/ FAITH FORM	CONFIRMATIO	N CONFE	ESSION	TRANSFER OR REAFFIRM	DEATHS OR TRANS OUT	OTHER LOSSES	NET MEMBS ADDS-REMOVED
2012	116	52	0		0	0	8	5	6	-3
2013	117	47	0	:	3	0	5	5	2	1
2014	116	43	0		4	0	1	6	0	-1
2015	108	35	0		0	0	0	5	3	-8
2016	105	33	0		0	0	2	3	2	-3
2017	96	32	0		0	0	0	5	4	-9
2018	93	36	0		0	0	2	5	0	-3
2019	75	35	0		0	0	2	3	7	-8
2020	75	17	0		0	0	4	4	0	0
2021	75	17	0		0	0	0	0	0	0
2022	73	27	0		0	0	0	2	0	-2
	CURRENT	CAPITAL	BASIC	TOT OTHER	TOTAL	OTHER	WIDER	BASIC SUPP%		PLEDGES AND
YEAR	EXPENSES	PAYMENTS	SUPPORT L	JCC GIVING	OCWM	GIFTS	MISSION	CURR LOCAL	TOTAL EXPEND	OFFERINGS
2012	\$120,591	\$0	\$500	\$2,675	\$3,175	\$C	\$3,175	0.41	\$123,766	\$111,692
2013	\$138,681	\$21,028	\$300	\$4,632	\$4,932	\$C	\$4,932	0.22	\$164,641	\$118,285
2014	\$156,270	\$0	\$35	\$2,237	\$2,272	\$C	\$2,272	0.02	\$158,542	\$115,318
2015	\$137,379	\$0	\$2,000	\$3,064	\$5,064	\$C		1.46		\$113,847
2016	\$131,774	\$0	\$1,000	\$3,493	\$4,493	\$C		0.76		\$124,081
2017	\$137,303	\$0	\$1,500	\$2,645	\$4,145	\$C		1.09		\$0
2018	\$75,572	\$0	\$1,500	\$3,194	\$4,694	\$C		1.98		\$0
2019	\$146,180	\$0	\$1,500	\$1,808	\$3,308	\$C		1.03		\$128,719
2020	\$133,043	\$0	\$1,500	\$653	\$2,153	\$C		1.13		\$125,393
2021	\$133,043	\$0	\$1,500	\$1,549	\$3,049	\$C		1.13		
2022	\$153,146	\$0	\$1,500	\$0	\$1,500	\$C	\$1,500	0.98	\$\$154,646	\$119,943
% CHANGE	E MEMBERS	AVG WEEKLY ATTENDANCE	CHR ED FAITH FORM		TO REMOV		CURR LOCAL EXPENSES	TOTAL OCWM EX	TOTAL PENDITURE	
2017-2022	-23.96	-15.63	0.0	0.00	-7	7.78	11.54	-63.81	9.33	
2012-2022	-37.07	-48.08	0.0	0 -100.00	-8	1.82	27.00	-52.76	24.95	

ELEVEN YEAR CHURCH PROFILE BASED ON DATA REPORTED IN UCC YEARBOOKS



Assoc:	828	Schedule: 0	Portage Lake U	nited Church			Houghton	N	11 49931	
YEAR	MEMBERS	AVG WEEKLY ATTENDANCE	CHR ED/ FAITH FORM	CONFIRMATIO	N CON	FESSION	TRANSFER OR REAFFIRM	DEATHS OR TRANS OUT	OTHER LOSSES	NET MEMBS ADDS-REMOVED
2012	52	30	13		0	0	2	0	6	-4
2013	53	26	6		0	1	0	0	0	1
2014	51	25	5		0	0	0	2	0	-2
2015	45	25	11		0	0	0	1	5	-6
2016	51	25	16		0	0	9	2	1	6
2017	51	35	10		0	3	0	0	3	0
2018	24	35	12		0	1	0	3	25	-27
2019	21	30	7		0	0	0	2	1	-3
2020	21	30	8		0	0	1	0	1	0
2021	21	20	0		0	0	0	0	0	0
2022	18	15	0		0	0	0	2	1	-3
	CURRENT	CAPITAL	BASIC T	OT OTHER	TOTAL	OTHER	WIDER	BASIC SUPP%		PLEDGES AND
YEAR	EXPENSES	PAYMENTS		CC GIVING	OCWM	GIFTS			TOTAL EXPEND	OFFERINGS
2012	\$75,989	\$0	\$1,988	\$827	\$2,815	\$6,573		2.62		\$81,445
2013	\$76,977	\$0	\$0	\$318	\$318	\$20,768		0.00		\$74,311
2014	\$70,683	\$0	\$1,863	\$799	\$2,662	\$464	. ,	2.64		\$55,575
2015	\$121,660	\$0	\$1,863	\$1,830	\$3,693	\$340		1.53		\$63,692
2016	\$97,920	\$0	\$1,800	\$2,927	\$4,727	\$2,830		1.84		\$78,716
2017	\$114,938	\$3,821	\$1,800	\$1,146	\$2,946	\$4,790		1.57		\$82,870
2018	\$97,705	\$4,274	\$1,800	\$778	\$2,578	\$0		1.84	. ,	\$82,038
2019	\$108,310	\$0 \$0	\$988	\$503	\$1,491	\$19,585		0.91		\$85,331
2020	\$100,822	\$0 \$0	\$798	\$1,159	\$1,957 \$1,540	\$36,553		0.79		
2021 2022	\$98,290	\$0 \$53 101	\$1,218 \$1,000	\$298 \$520	\$1,516 \$1,610	\$0 \$0		1.24 1.11		\$81,370 \$86,119
2022	\$97,833	\$53,101	\$1,090	\$520	ΦΙ,0Ι Ο	\$0) \$1,610	1.11	\$99,443	\$00,119
% CHANGE	E MEMBERS	AVG WEEKLY ATTENDANCE	CHR ED/ FAITH FORM			TOTAL DVALS	CURR LOCAL EXPENSES	TOTAL OCWM EX	TOTAL PENDITURE	
2017-2022	-64.71	-57.14	-100.00			0.00	-14.88	-45.35	-18.94	
2012-2022	-65.38	-50.00	-100.00	-100.00		-50.00	28.75	-42.81	16.48	



ELEVEN YEAR CHURCH PROFILE BASED ON DATA REPORTED IN UCC YEARBOOKS

Church#: 861430

Assoc:	828	Schedule: 0	Ely Memorial	UCC			Land O Lakes	s V	VI 54540	
YEAR	MEMBERS	AVG WEEKLY ATTENDANCE	CHR ED/ FAITH FORM	CONFIRMATIO	N CO	NFESSION	TRANSFER OR REAFFIRM	DEATHS OR TRANS OUT	OTHER LOSSES	NET MEMBS ADDS-REMOVED
2012	93	45	13		0	0	2	3	0	-1
2013	96	54	11		0	0	4	0	1	3
2014	85	45	9		0	0	0	9	2	-11
2015	79	40	9		0	4	0	2	8	-6
2016	71	40	9		0	0	4	5	7	-8
2017	71	46	12		0	0	8	4	4	0
2018	84	50	17		3	0	11	1	0	13
2019	84	52	18		0	2	0	2	0	0
2020	78	24	0		0	0	0	5	1	-6
2021	74	32	0		0	2	0	6	0	-4
2022	80	45	6		0	0	9	3	0	6
	CURRENT	CAPITAL		TOT OTHER	TOTAL	OTHER		BASIC SUPP%		PLEDGES AND
YEAR	EXPENSES	PAYMENTS		UCC GIVING	OCWM	GIFTS			TOTAL EXPEND	OFFERINGS
2012	\$122,858	\$0	\$2,808	\$2,000	\$4,808	\$3,888		2.29	. ,	\$103,818
2013	\$135,340	\$0	\$5,800	\$7,333	\$13,133	\$1,500	\$14,633	4.29	\$149,973	\$115,902
2014	\$130,107	\$0	\$0	\$235	\$235	\$5,510	\$5,745	0.00	\$135,852	\$99,015
2015	\$122,649	\$0	\$3,000	\$820	\$3,820	\$0	\$3,820	2.45	\$126,469	\$111,004
2016	\$122,649	\$0	\$3,000	\$8,627	\$11,627	\$0	\$11,627	2.45	\$134,276	\$113,548
2017	\$165,691	\$0	\$3,000	\$10,547	\$13,547	\$5,058	\$18,605	1.81	\$184,296	\$120,595
2018	\$138,231	\$0	\$3,000	\$3,120	\$6,120	\$4,445	\$10,565	2.17	\$148,796	\$116,947
2019	\$151,685	\$0	\$3,000	\$0	\$3,000	\$4,700	\$7,700	1.98	\$\$159,385	\$124,091
2020	\$146,163	\$0	\$3,000	\$0	\$3,000	\$9,572	\$12,572	2.05	5 \$158,735	\$78,473
2021	\$115,232	\$0	\$3,000	\$0	\$3,000	\$9,045	\$12,045	2.60	\$127,277	\$132,947
2022	\$150,742	\$0	\$3,000	\$0	\$3,000	\$4,775	\$7,775	1.99	\$158,517	\$115,742
% CHANGE			CHR EI FAITH FORI	M ADDITIONS	REM	TOTAL IOVALS	CURR LOCAL EXPENSES		TOTAL PENDITURE	
2017-2022	12.68	-2.17	-50.0	00 12.50		-62.50	-9.02	-77.85	-13.99	
2012-2022	-13.98	0.00	-53.8	350.00		0.00	22.70	-37.60	20.50	



ELEVEN YEAR CHURCH PROFILE BASED ON DATA REPORTED IN UCC YEARBOOKS

Church#: 861440

Assoc:	828	Schedule: 0	Saint John's U	00			La Pointe	١	VI 54850	
YEAR	MEMBERS	AVG WEEKLY ATTENDANCE	CHR ED/ FAITH FORM	CONFIRMATIO	N COI	NFESSION	TRANSFER OR REAFFIRM	DEATHS OR TRANS OUT	OTHER LOSSES	NET MEMBS ADDS-REMOVED
2012	121	45	30		0	0	4	5	0	-1
2013	120	51	50		0	0	0	1	0	-1
2014	120	47	0		0	0	0	0	0	0
2015	119	45	0		0	0	0	1	0	-1
2016	119	45	25		0	1	1	2	0	0
2017	118	42	20		0	0	0	1	0	-1
2018	112	45	20		0	0	0	6	0	-6
2019	116	50	34		0	0	6	2	0	4
2020	119	50	0		0	0	5	2	0	3
2021	117	50	30		0	0	0	2	0	-2
2022	116	50	20		0	0	0	1	0	-1
YEAR	CURRENT EXPENSES	CAPITAL PAYMENTS	-	TOT OTHER JCC GIVING	TOTAL OCWM	OTHER GIFTS		BASIC SUPP% CURR LOCAL	TOTAL EXPEND	PLEDGES AND OFFERINGS
2012	\$121,099	\$0	\$3,000	\$150	\$3,150	\$936		2.48		
2013	\$118,181	\$0	\$0	\$160	\$160	\$624	\$784	0.00	\$118,965	\$91,879
2014	\$113,657	\$0	\$3,100	\$785	\$3,885	\$874	\$4,759	2.73	3 \$118,416	\$83,077
2015	\$126,579	\$0	\$3,100	\$233	\$3,333	\$936	\$4,269	2.4	5 \$130,848	\$116,237
2016	\$116,098	\$0	\$3,100	\$1,531	\$4,631	\$2,500	\$7,131	2.67	\$123,229	\$89,710
2017	\$135,015	\$0	\$3,500	\$748	\$4,248	\$1,600	\$5,848	2.59	\$140,863	\$98,522
2018	\$132,227	\$0	\$3,000	\$2,517	\$5,517	\$0	\$5,517	2.27	\$137,744	\$0
2019	\$144,000	\$0	\$3,000	\$455	\$3,455	\$0		2.08	\$147,455	\$104,661
2020	\$121,614	\$0	\$1,000	\$504	\$1,504	\$0		0.82		\$114,342
2021	\$150,539	\$0	\$4,000	\$101	\$4,101	\$0	. ,	2.66	. ,	\$125,451
2022	\$164,835	\$0	\$0	\$0	\$0	\$0	\$0	0.00) \$164,835	\$135,441
% CHANGE	E MEMBERS	AVG WEEKLY ATTENDANCE	CHR ED FAITH FORM			TOTAL OVALS	CURR LOCAL EXPENSES	TOTAL OCWM EX	TOTAL PENDITURE	
2017-2022	-1.69	19.05	0.00	0.00		0.00	22.09	-100.00	17.02	
2012-2022	-4.13	11.11	-33.33	3 -100.00		-80.00	36.12	-100.00	31.67	

ELEVEN YEAR CHURCH PROFILE BASED ON DATA REPORTED IN UCC YEARBOOKS




Assoc:	836	Schedule: 0	First Evangelica	al & Reformed UC	С		Lowell	V	/I 53557	
YEAR	MEMBERS	AVG WEEKLY ATTENDANCE	CHR ED/ FAITH FORM	CONFIRMATION		FESSION	TRANSFER OR REAFFIRM	DEATHS OR TRANS OUT	OTHER LOSSES	NET MEMBS ADDS-REMOVED
2012	31	12	8	(C	0	0	1	0	-1
2013	30	7	0	(C	0	0	1	0	-1
2014	30	7	0	(C	0	0	0	0	0
2015	30	7	0	(C	0	0	0	0	0
2016	30	7	0	(C	0	0	0	0	0
2017	30	7	0	(C	0	0	0	0	0
2018	30	7	0	(C	0	0	0	0	0
2019	30	9	0	(C	0	0	0	0	0
2020	29	9	0	(C	0	0	1	0	-1
2021	28	9	0	(C	0	0	1	0	-1
2022	27	9	0	(C	0	0	1	0	-1
YEAR	CURRENT EXPENSES	CAPITAL PAYMENTS		TOT OTHER	TOTAL OCWM	OTHER GIFTS		BASIC SUPP%	TOTAL EXPEND	PLEDGES AND OFFERINGS
2012	\$30,390	\$0	\$800	\$257	\$1,057	SIF13 \$0		2.63		\$18,191
2012	\$19,504	\$0	\$1,000	\$488	\$1,488	\$0		5.13		\$19,030
2014	\$19,504	\$0	\$1,000	\$540	\$1,540	\$0		5.13		\$0
2015	\$19,504	\$0	\$1,000	\$185	\$1,185	\$0		5.13		\$0
2016	\$19,504	\$0	\$1,000	\$245	\$1,245	\$0		5.13		\$0
2017	\$19,504	\$0	\$1,000	\$54	\$1,054	\$0	\$1,054	5.13	\$20,558	\$0
2018	\$19,504	\$0	\$1,100	\$220	\$1,320	\$0	\$1,320	5.64	\$20,824	\$0
2019	\$13,566	\$0	\$1,000	\$1,773	\$2,773	\$0	\$2,773	7.37	\$16,339	\$17,870
2020	\$13,438	\$0	\$1,100	\$1,300	\$2,400	\$0	\$2,400	8.19	\$15,838	\$18,895
2021	\$13,452	\$0	\$1,100	\$1,355	\$2,455	\$155	\$2,610	8.18	\$16,062	\$21,743
2022	\$14,927	\$0	\$1,205	\$60	\$1,265	\$20	\$1,285	8.07	\$16,212	\$18,470
% CHANGE	E MEMBERS	AVG WEEKLY ATTENDANCE	CHR ED FAITH FORM		T REMO		CURR LOCAL EXPENSES	TOTAL OCWM EX	TOTAL PENDITURE	
2017-2022	-10.00		0.00			0.00	-23.47	20.02	-21.14	
2012-2022	-12.90	-25.00	-100.00	0.00		0.00	-50.88	19.68	-48.45	

ELEVEN YEAR CHURCH PROFILE BASED ON DATA REPORTED IN UCC YEARBOOKS



Church#: 861495

Assoc:	836	Schedule: 0	Community of	Hope UCC			Madison	N N	NI 53717	
YEAR	MEMBERS	AVG WEEKLY ATTENDANCE	CHR ED/ FAITH FORM	CONFIRMATIO	N CON	IFESSION	TRANSFER OR REAFFIRM	DEATHS OR TRANS OUT	OTHER LOSSES	NET MEMBS ADDS-REMOVED
2012	97	65	119		2	0	9	4	0	7
2013	98	60	13		2	0	6	0	7	1
2014	99	60	60		1	1	0	1	0	1
2015	73	50	37		0	0	4	1	10	-7
2016	71	45	38		0	0	4	1	5	-2
2017	76	44	39		1	0	4	0	0	5
2018	76	40	39		0	0	2	2	0	0
2019	76	40	35		2	0	11	0	13	0
2020	77	40	19		0	0	7	2	1	4
2021	67	29	11		0	0	2	1	11	-10
2022	63	30	16		1	1	0	1	5	-4
YEAR	CURRENT EXPENSES	CAPITAL PAYMENTS	-	TOT OTHER UCC GIVING	TOTAL OCWM	OTHER GIFTS		BASIC SUPP%	。 L TOTAL EXPEND	PLEDGES AND OFFERINGS
2012	\$138,600	\$13,039	\$3,000	\$2,365	\$5,365	\$16,355		2.1		
2013	\$138,661	\$13,039	\$1,150	\$1,490	\$2,640	\$7,709		0.8		
2014	\$153,790	\$0	\$2,200	\$1,945	\$4,145	\$0	\$4,145	1.4	3 \$157,935	\$142,483
2015	\$154,345	\$14,205	\$2,400	\$150	\$2,550	\$12,191	\$14,741	1.5	5 \$183,291	\$151,701
2016	\$155,414	\$16,126	\$2,400	\$2,067	\$4,467	\$11,941	\$16,408	1.54	4 \$187,948	\$157,814
2017	\$154,517	\$16,210	\$2,400	\$1,509	\$3,909	\$11,219	\$15,128	1.5	5 \$169,645	\$161,926
2018	\$157,123	\$14,006	\$1,875	\$1,680	\$3,555	\$15,304	\$18,859	1.1	9 \$175,982	\$164,678
2019	\$163,512	\$13,811	\$3,125	\$2,832	\$5,957	\$14,432	\$20,389	1.9	1 \$183,901	\$154,844
2020	\$157,397	\$12,801	\$2,500	\$2,320	\$4,820	\$10,903	\$15,723	1.5	9 \$173,120	\$167,076
2021	\$159,732	\$12,600	\$2,700	\$2,271	\$4,971	\$16,495	\$21,466	1.6	9 \$181,198	\$178,510
2022	\$132,000	\$10,500	\$2,700	\$1,587	\$4,287	\$12,499	\$16,786	2.0	5 \$148,786	\$150,837
% CHANGE	MEMBERS	AVG WEEKLY ATTENDANCE	CHR EI FAITH FORI	M ADDITIONS		OVALS	CURR LOCAL EXPENSES		TOTAL (PENDITURE	
2017-2022	-17.11	-31.82	-58.9			0.00	-14.57	9.67	-12.30	
2012-2022	-35.05	-53.85	-86.5	-81.82		50.00	-4.76	-20.09	-14.17	





Assoc:	836	Schedule: 0	First Congrega	tional UCC			Madison	W	/I 53726	
YEAR	MEMBERS	AVG WEEKLY ATTENDANCE	CHR ED/ FAITH FORM	CONFIRMATIO	N CON	NFESSION	TRANSFER OR REAFFIRM	DEATHS OR TRANS OUT	OTHER LOSSES	NET MEMBS ADDS-REMOVED
2012	506	194	149		3	5	6	10	4	0
2013	510	187	156		4	8	2	5	5	4
2014	518	191	367		3	0	26	21	0	8
2015	524	190	367		5	0	13	11	1	6
2016	537	192	360		4	0	18	9	0	13
2017	546	196	394		2	1	30	7	17	9
2018	559	183	397		5	0	13	5	0	13
2019	579	179	355		4	0	23	6	1	20
2020	580	179	170		3	0	1	3	0	1
2021	584	61	185		4	0	2	2	0	4
2022	595	101	210		4	1	10	4	0	11
YEAR	CURRENT EXPENSES	CAPITAL PAYMENTS	-	TOT OTHER JCC GIVING	TOTAL OCWM	OTHER GIFTS		BASIC SUPP% CURR LOCAL	TOTAL EXPEND	PLEDGES AND OFFERINGS
2012	\$720,693	\$920,831	\$72,500	\$5,064	\$77,564	\$23,802	\$101,366	10.06	\$1,742,890	\$1,168,272
2013	\$697,190	\$178,022	\$72,500	\$8,311	\$80,811	\$19,703	\$100,514	10.40	\$975,726	\$990,220
2014	\$718,874	\$167,397	\$72,500	\$7,673	\$80,173	\$20,811	\$100,984	10.09	\$987,255	\$519,120
2015	\$1,089,450	\$0	\$72,496	\$10,180	\$82,676	\$0	\$82,676	6.65	\$1,172,126	\$545,155
2016	\$1,138,419	\$0	\$72,625	\$13,883	\$86,508	\$0	\$86,508	6.38	\$1,224,927	\$575,643
2017	\$961,274	\$0	\$75,000	\$10,641	\$85,641	\$14,114	\$99,755	7.80	\$1,061,029	\$695,033
2018	\$881,764	\$36,415	\$75,090	\$9,445	\$84,535	\$110,796		8.52		\$660,269
2019	\$1,087,876	\$175,902	\$75,000	\$17,015	\$92,015	\$22,040	. ,	6.89	· · · · · · -	\$673,520
2020	\$969,575	\$184,373	\$66,246	\$5,830	\$72,076	\$15,324		6.83		\$655,170
2021	\$666,538	\$159,429	\$66,246	\$8,095	\$74,341	\$69,059	\$143,400	9.94	\$809,938	\$619,503
2022	\$938,210	\$60,016	\$68,750	\$4,570	\$73,320	\$76,423	\$149,743	7.33	\$1,087,953	\$649,331
% CHANGE	MEMBERS	AVG WEEKLY ATTENDANCE	CHR ED FAITH FORM			OVALS	CURR LOCAL EXPENSES	TOTAL OCWM EX	TOTAL PENDITURE	
2017-2022	8.97	-48.47	-46.70			-83.33	-2.40	-14.39	2.54	
2012-2022	17.59	-47.94	40.94	4 7.14		-71.43	30.18	-5.47	-37.58	





Assoc:	836	Schedule: 0	Lake Edge UC	С			Madison	V	VI 53716	
YEAR	MEMBERS	AVG WEEKLY ATTENDANCE	CHR ED/ FAITH FORM	CONFIRMATIO	N COI	NFESSION	TRANSFER OR REAFFIRM	DEATHS OR TRANS OUT	OTHER LOSSES	NET MEMBS ADDS-REMOVED
2012	537	172	95		0	14	2	18	8	-10
2013	517	146	59	1	0	0	17	21	26	-20
2014	482	130	67		0	0	6	27	14	-35
2015	448	111	90		0	0	11	17	28	-34
2016	250	90	70		4	0	2	8	196	-198
2017	240	89	70		0	0	5	15	0	-10
2018	228	82	70		0	0	6	15	3	-12
2019	180	77	35		1	0	5	11	31	-36
2020	181	70	62		0	0	5	2	2	1
2021	142	60	24		0	0	2	11	30	-39
2022	114	30	18		0	0	1	10	19	-28
	CURRENT	CAPITAL	-		TOTAL	OTHER		BASIC SUPP%		
YEAR 2012	EXPENSES \$509,177	PAYMENTS \$18,300	SUPPORT L \$65,000	JCC GIVING \$5,630	OCWM \$70,630	GIFTS \$16,578		12.77	TOTAL EXPEND \$614,685	OFFERINGS \$429,737
2012	\$309,177 \$486,078	\$18,300 \$18,239	\$65,000 \$38,039	\$5,630 \$4,895	\$70,630 \$42,934	\$16,576 \$15,041		7.83		
2013	\$400,078 \$31,500	\$16,239 \$15,500	\$30,039 \$37,111	\$4,695 \$3,395	\$42,934 \$40,506	\$15,041 \$1,100		7.03 117.81		\$307,609 \$32,600
2014	\$31,500	\$15,500 \$0	\$33,989	\$3,395 \$3,212	\$40,500 \$37,201	\$1,100 \$0		107.90		\$363,465
2016	\$282,044	\$20,688	\$16,756	\$5,834	\$22,590	₄₀ \$15,760		5.94		
2010	\$288,738	\$14,451	\$10,200	\$5,579	\$15,779	\$8,430		3.53		\$246,029
2018	\$227,410	\$21,084	\$10,000	\$3,477	\$13,477	\$51,387		4.40		\$226,340
2019	\$273,952	\$1,335	\$10,000		\$14,119	\$20,617		3.65		\$204,842
2020	\$251,903	\$1,236	\$10,000	\$3,066	\$13,066	\$5,137		3.97		\$174,338
2021	\$282,189	\$57,094	\$7,500	\$2,930	\$10,430	\$6,000	\$16,430	2.66	\$298,619	\$184,596
2022	\$251,194	\$59,939	\$8,000	\$2,202	\$10,202	\$14,990	\$25,192	3.18	\$276,386	\$148,295
% CHANGE	E MEMBERS	AVG WEEKLY ATTENDANCE	CHR ED FAITH FORM			TOTAL OVALS	CURR LOCAL EXPENSES	TOTAL OCWM EX	TOTAL PENDITURE	
2017-2022	-52.50		-74.29			93.33	-13.00	-35.34	-11.68	
2012-2022	-78.77	-82.56	-81.0	5 -93.75		11.54	-50.67	-85.56	-55.04	




ELEVEN YEAR CHURCH PROFILE BASED ON DATA REPORTED IN UCC YEARBOOKS

Assoc:	836	Schedule: 0	Orchard Ridge	UCC			Madison	V	/I 53711	
YEAR	MEMBERS	AVG WEEKLY ATTENDANCE	CHR ED/ FAITH FORM	CONFIRMATIO	N CON	NFESSION	TRANSFER OR REAFFIRM	DEATHS OR TRANS OUT	OTHER LOSSES	NET MEMBS ADDS-REMOVED
2012	464	175	105		0	0	31	2	6	23
2013	479	175	105		4	0	29	3	15	15
2014	488	184	130		0	0	20	3	8	9
2015	488	184	130		0	0	0	0	0	0
2016	488	184	130		0	0	0	0	0	0
2017	505	169	155	1	0	0	19	19	3	7
2018	515	154	115		0	0	31	3	18	10
2019	521	144	125		4	0	8	6	0	6
2020	368	145	125		0	0	9	8	0	1
2021	365	145	125		0	0	0	3	0	-3
2022	370	110	128		5	0	17	17	0	5
YEAR	CURRENT EXPENSES	CAPITAL PAYMENTS	-	TOT OTHER UCC GIVING	TOTAL OCWM	OTHER GIFTS		BASIC SUPP% CURR LOCAL	TOTAL EXPEND	PLEDGES AND OFFERINGS
2012	\$355,247	\$0	\$18,000	\$19,452	\$37,452	\$38,528		5.07	\$431,227	\$350,530
2013	\$389,958	\$0	\$18,000	\$11,400	\$29,400	\$98,090	\$127,490	4.62	\$517,448	\$368,277
2014	\$374,278	\$0	\$18,718	\$37,810	\$56,528	\$103,346	\$159,874	5.00	\$534,152	\$384,987
2015	\$374,278	\$0	\$18,000	\$10,317	\$28,317	\$0	\$28,317	4.81	\$402,595	\$0
2016	\$374,278	\$0	\$18,000	\$47,457	\$65,457	\$0	\$65,457	4.81	\$439,735	\$0
2017	\$402,927	\$0	\$18,000	\$6,054	\$24,054	\$52,539	\$76,593	4.47	\$479,520	\$383,000
2018	\$427,034	\$0	\$23,000	\$31,355	\$54,355	\$6,750		5.39	\$488,139	\$426,190
2019	\$426,633	\$54,000	\$23,000	\$35,558	\$58,558	\$7,558		5.39	\$492,749	\$437,533
2020	\$436,470	\$54,000	\$23,000	\$38,001	\$61,001	\$23,000		5.27	\$520,471	\$435,936
2021	\$436,470	\$0	\$23,000	\$4,810	\$27,810	\$0		5.27	\$464,280	\$0
2022	\$447,764	\$0	\$23,000	\$4,348	\$27,348	\$0	\$27,348	5.14	\$475,112	\$460,646
% CHANGE	E MEMBERS	AVG WEEKLY ATTENDANCE	CHR EE FAITH FORI			TOTAL OVALS	CURR LOCAL EXPENSES	TOTAL OCWM EX	TOTAL PENDITURE	
2017-2022	-26.73	-34.91	-17.4			-22.73	11.13	13.69	-0.92	
2012-2022	-20.26	-37.14	21.9	-29.03		112.50	26.04	-26.98	10.18	

ELEVEN YEAR CHURCH PROFILE BASED ON DATA REPORTED IN UCC YEARBOOKS



Assoc:	836	Schedule: 0	Plymouth Congregational UCC			Madison	V	/I 53704		
YEAR	MEMBERS	AVG WEEKLY ATTENDANCE	CHR ED/ FAITH FORM	CONFIRMATIO	N CON	NFESSION	TRANSFER OR REAFFIRM	DEATHS OR TRANS OUT	OTHER LOSSES	NET MEMBS ADDS-REMOVED
2012	193	72	43		0	0	4	5	7	-8
2013	200	75	41		0	0	24	8	9	7
2014	190	78	47		2	0	1	5	8	-10
2015	181	74	51		2	0	2	5	8	-9
2016	184	58	44		0	0	7	4	0	3
2017	181	61	31		0	0	0	3	0	-3
2018	167	50	35		2	0	0	4	12	-14
2019	170	45	41		5	0	2	3	1	3
2020	167	50	25		0	0	1	4	0	-3
2021	157	15	41		0	0	0	2	8	-10
2022	117	41	32		3	0	10	1	52	-40
YEAR	CURRENT EXPENSES	CAPITAL PAYMENTS		TOT OTHER JCC GIVING	TOTAL OCWM	OTHER GIFTS		BASIC SUPP%	TOTAL EXPEND	PLEDGES AND OFFERINGS
2012	\$178,920	\$10,450	\$16,200	\$1,774	\$17,974	\$1,298		9.05		\$151,648
2013	\$174,089	\$6,103	\$17,000	\$2,240	\$19,240	\$5,239		9.77	\$204,671	\$147,233
2014	\$183,353	\$0	\$17,000	\$18,278	\$35,278	\$5,608	\$40,886	9.27	\$224,239	\$151,248
2015	\$169,845	\$0	\$17,000	\$2,198	\$19,198	\$2,319	\$21,517	10.01	\$191,362	\$148,285
2016	\$203,130	\$0	\$17,500	\$2,200	\$19,700	\$0	\$19,700	8.62	\$222,830	\$129,313
2017	\$204,856	\$0	\$17,850	\$1,587	\$19,437	\$7,651	\$27,088	8.71	\$231,944	\$141,236
2018	\$203,611	\$0	\$13,153	\$883	\$14,036	\$33,590	\$47,626	6.46	\$251,237	\$128,125
2019	\$172,573	\$0	\$13,828	\$2,426	\$16,254	\$20,944	\$37,198	8.01	\$209,771	\$113,659
2020	\$207,858	\$0	\$12,960	\$960	\$13,920	\$16,196		6.24	\$237,974	\$125,979
2021	\$219,073	\$0	\$12,450	\$615	\$13,065	\$18,725	\$31,790	5.68	\$250,863	\$110,662
2022	\$220,599	\$0	\$11,850	\$1,080	\$12,930	\$18,370	\$31,300	5.37	\$251,899	\$114,112
% CHANGE	E MEMBERS	AVG WEEKLY ATTENDANCE	CHR ED FAITH FORM			TOTAL OVALS	CURR LOCAL EXPENSES	TOTAL OCWM EX	TOTAL PENDITURE	
2017-2022	-35.36	-32.79	3.23	3 0.00		1666.67	7.68	-33.48	8.60	
2012-2022	-39.38	-43.06	-25.58	8 225.00		341.67	23.29	-28.06	20.73	





Church#: 861560

Assoc:	824	Schedule: 0	Saint Paul UC	С			Malone		WI	53049	
YEAR	MEMBERS	AVG WEEKLY ATTENDANCE	CHR ED/ FAITH FORM	CONFIRMATIO	N CO	NFESSION	TRANSFER OR REAFFIRM	DEATHS OF		OTHER LOSSES	NET MEMBS ADDS-REMOVED
2012	99	35	24		0	0	0	(0	0	0
2013	107	33	32		2	0	9	:	3	0	8
2014	97	48	32	:	3	0	0	;	3	10	-10
2015	90	41	35	:	3	0	0		1	9	-7
2016	90	35	36		0	0	2	:	2	0	0
2017	90	31	35		0	0	3	:	3	0	0
2018	90	31	35		0	0	0	(0	0	0
2019	65	30	19		0	0	2	:	2	25	-25
2020	65	30	19		0	0	0	(0	0	0
2021	67	15	2		0	0	2	(0	0	2
2022	50	20	2		0	0	2	(0	19	-17
	CURRENT	CAPITAL	-	TOT OTHER	TOTAL	OTHER		BASIC SUPP			PLEDGES AND
YEAR	EXPENSES	PAYMENTS		UCC GIVING	OCWM	GIFTS				TAL EXPEND	OFFERINGS
2012	\$53,769	\$0	\$5,000	\$187	\$5,187	\$C	\$5,187	9.3		\$58,956	\$0
2013	\$53,769	\$3,093	\$5,500	\$130	\$5,630	\$12,975	\$18,605	10.2	23	\$75,467	\$59,150
2014	\$72,030	\$0	\$5,500	\$1,267	\$6,767	\$1,000	\$7,767	7.6	64	\$79,797	\$61,030
2015	\$71,000	\$0	\$5,500	\$5,863	\$11,363	\$1,500	\$12,863	7.7	75	\$83,863	\$71,000
2016	\$73,144	\$0	\$5,600	\$464	\$6,064	\$C	\$6,064	7.6	66	\$79,208	\$71,000
2017	\$81,000	\$0	\$0	\$166	\$166	\$C	\$166	0.0	00	\$81,166	\$67,300
2018	\$81,000	\$0	\$4,600	\$153	\$4,753	\$C	\$4,753	5.6	68	\$85,753	\$0
2019	\$75,452	\$0	\$3,700	\$317	\$4,017	\$100	\$4,117	4.9	90	\$79,569	\$71,630
2020	\$75,452	\$0	\$4,700	\$0	\$4,700	\$C	\$4,700	6.2	23	\$80,152	\$0
2021	\$76,602	\$0	\$4,312	\$125	\$4,437	\$C	\$4,437	5.6	63	\$81,039	\$57,750
2022	\$79,363	\$0	\$5,088	\$500	\$5,588	\$1,409	\$6,997	6.4	11	\$86,360	\$61,617
% CHANGE	MEMBERS	AVG WEEKLY ATTENDANCE	CHR EI FAITH FOR		REM	TOTAL IOVALS	CURR LOCAL EXPENSES	TOTAL OCWM E	XPEN	TOTAL IDITURE	
2017-2022	-44.44	-35.48	-94.2	-33.33		533.33	-2.02	3266.27		6.40	
2012-2022	-49.49	-42.86	-91.6	67 0.00		0.00	47.60	7.73		46.48	



ELEVEN YEAR CHURCH PROFILE BASED ON DATA REPORTED IN UCC YEARBOOKS

Church#: 861570

2012-2022

-51.69

-21.57

118.18

Assoc:	824	Schedule: 0	Peace UCC				Manitowoc	W	1 54220	
YEAR	MEMBERS	AVG WEEKLY ATTENDANCE	CHR ED/ FAITH FORM	CONFIRMATIO	N CO	NFESSION	TRANSFER OR REAFFIRM	DEATHS OR TRANS OUT	OTHER LOSSES	NET MEMBS ADDS-REMOVED
2012	207	51	11		2	0	2	3	4	-3
2013	203	50	20		0	0	0	4	0	-4
2014	192	48	15		5	0	3	7	12	-11
2015	169	45	5		0	0	1	10	14	-23
2016	169	43	0		0	3	3	2	4	0
2017	125	46	0		0	0	1	8	37	-44
2018	122	54	0		1	0	4	8	0	-3
2019	109	50	10		2	0	0	10	5	-13
2020	125	30	18		0	0	0	4	14	-18
2021	111	30	5		0	0	0	5	9	-14
2022	100	40	24		0	0	0	2	9	-11
YEAR	CURRENT EXPENSES	CAPITAL PAYMENTS	BASIC SUPPORT	TOT OTHER UCC GIVING	TOTAL OCWM	OTHER GIFTS		BASIC SUPP% CURR LOCAL	TOTAL EXPEND	PLEDGES AND OFFERINGS
2012	\$130,605	\$0	\$4,885	\$2,615	\$7,500	\$1,150		3.74	\$139,255	
2013	\$130,605	\$137,740	\$5,081	\$2,451	\$7,532			3.89	\$277,227	\$78,947
2014	\$132,319	\$0	\$5,505	\$2,303	\$7,808	\$1,388	\$9,196	4.16	\$141,515	\$78,761
2015	\$103,660	\$0	\$4,212	\$2,813	\$7,025	\$500	\$7,525	4.06	\$111,185	\$75,690
2016	\$93,874	\$0	\$5,000	\$3,994	\$8,994	\$400	\$9,394	5.33	\$103,268	\$77,051
2017	\$103,625	\$0	\$5,000	\$1,980	\$6,980	\$1,457	\$8,437	4.83	\$112,062	\$76,093
2018	\$117,155	\$0	\$5,000	\$1,950	\$6,950	\$2,452	\$9,402	4.27	\$126,557	\$81,288
2019	\$117,155	\$0	\$5,000	\$1,676	\$6,676	\$1,130	\$7,806	4.27	\$124,961	\$85,994
2020	\$119,075	\$0	\$5,798	\$1,330	\$7,128	\$0		4.87	\$126,203	\$78,476
2021	\$97,556	\$6,300	\$5,000	\$1,245	\$6,245	\$3,065	\$9,310	5.13	\$106,866	\$76,575
2022	\$87,169	\$0	\$5,000	\$1,440	\$6,440	\$3,800	\$10,240	5.74	\$97,409	\$61,905
% CHANGE	E MEMBERS	AVG WEEKLY ATTENDANCE	CHR E FAITH FOR		REM	TOTAL IOVALS	CURR LOCAL EXPENSES	TOTAL OCWM EXE	TOTAL PENDITURE	
2017-2022	-20.00	-13.04	0.	-100.00		-75.56	-15.88	-7.74	-13.08	

Please note: Zero values (\"0\" or \"\$0\") may reflect missing information in some years. Christian Education/Faith Formation refers to Church School Enrollment for all figures before 2007.


57.14

-33.26

-14.13

-30.05

-100.00





Assoc:	824	Schedule: 0	Peace United (Church of Christ			Marinette	١	VI 54143	
YEAR	MEMBERS	AVG WEEKLY ATTENDANCE	CHR ED/ FAITH FORM	CONFIRMATION	N COI	NFESSION	TRANSFER OR REAFFIRM	DEATHS OR TRANS OUT	OTHER LOSSES	NET MEMBS ADDS-REMOVED
2012	51	28	1		0	0	2	1	21	-20
2013	48	28	7		0	0	0	2	1	-3
2014	42	23	7		0	0	1	3	4	-6
2015	43	21	8		0	0	1	0	0	1
2016	42	23	10		0	0	1	1	0	0
2017	39	27	10		0	0	1	4	0	-3
2018	47	23	8		0	11	0	3	0	8
2019	50	23	4		0	0	7	4	0	3
2020	44	17	12		0	0	0	6	0	-6
2021	43	16	0		0	0	0	1	0	-1
2022	39	16	2		0	0	0	4	0	-4
	CURRENT	CAPITAL		TOT OTHER	TOTAL	OTHER		BASIC SUPP%		PLEDGES AND
YEAR	EXPENSES	PAYMENTS		JCC GIVING	OCWM	GIFTS			TOTAL EXPEND	
2012	\$55,232	\$0	\$325	\$531	\$856	\$C		0.59		
2013	\$52,295	\$0	\$817	\$541	\$1,358	\$3,683		1.50	. ,	
2014	\$64,145	\$0	\$675	\$656	\$1,331	\$3,530		1.0		
2015	\$50,252	\$0 \$0	\$647	\$666	\$1,313	\$4,938		1.29		
2016	\$57,980	\$0 \$0	\$381	\$1,732	\$2,113	\$C		0.6		
2017	\$46,027	\$0 ©0	\$945	\$3,449	\$4,394	\$4,169		2.0	. ,	
2018	\$73,053	\$0 ©	\$0	\$3,839	\$3,839	\$2,842		0.00		
2019 2020	\$30,315 \$16,765	\$0 ¢0	\$1,270 \$1,210	\$1,829 \$2,420	\$3,099 \$3,720	\$1,787 \$0		4.19		
2020	\$16,765 \$14,949	\$0 \$0	\$1,310 \$0	\$2,420 \$225	\$3,730 \$225	ەر \$7,020		7.8 ⁻ 0.00		
2021	\$14,949 \$53,567	\$0 \$0	\$550	\$4,078	پ <u>22</u> 3 \$4,628	\$1,900		1.00		
2022	<i>400,001</i>	φυ	φ550	φ4,070	ψ 4 ,020	ψ1,500	φ0,520	1.0.	φου,υθυ	ψ0,000
% CHANGE	E MEMBERS	AVG WEEKLY ATTENDANCE	CHR ED FAITH FORM			TOTAL OVALS	CURR LOCAL EXPENSES	TOTAL OCWM EX	TOTAL PENDITURE	
2017-2022	0.00	-40.74	-80.00	0 -100.00		0.00	16.38	5.33	10.08	
2012-2022	-23.53	-42.86	100.00	0 -100.00		-81.82	-3.01	440.65	7.14	



ELEVEN YEAR CHURCH PROFILE BASED ON DATA REPORTED IN UCC YEARBOOKS

Church#: 861600

Assoc:	828	Schedule: 0	St. Pauls UCC			Marshfield	WI	54449	
YEAR	MEMBERS	AVG WEEKLY ATTENDANCE	CHR ED/ FAITH FORM	CONFIRMATION	CONFESSION	TRANSFER OR REAFFIRM	DEATHS OR TRANS OUT	OTHER LOSSES	NET MEMBS ADDS-REMOVED
2012	56	41	12	0	0	0	0	3	-3
2013	59	43	18	0	3	1	5	0	-1
2014	57	41	20	0	4	0	2	8	-6
2015	61	44	16	0	1	7	2	0	6
2016	63	41	18	0	1	2	1	0	2
2017	62	41	12	0	0	0	1	0	-1
2018	54	38	0	0	0	0	7	1	-8
2019	54	20	16	3	0	0	3	0	0
2020	50	8	3	0	0	0	2	2	-4
2021	51	19	4	3	0	0	2	0	1
2022	45	15	0	0	0	0	1	5	-6
	CURRENT	CAPITAL	BASIC	TOT OTHER TO	OTAL OTHER	R WIDER	BASIC SUPP%		PLEDGES AND

	CURRENT	CAPITAL	BASIC	TOT OTHER	TOTAL	OTHER	R WIDER	BASIC SUPP%		PLEDGES AND
YEAR	EXPENSES	PAYMENTS	SUPPORT	UCC GIVING	OCWM	GIFTS	MISSION	CURR LOCAL	TOTAL EXPEND	OFFERINGS
2012	\$34,000	\$21,000	\$1,255	\$385	\$1,640	\$C	\$1,640	3.69	\$56,640	\$36,400
2013	\$31,664	\$2,686	\$1,334	\$1,525	\$2,859	\$359	\$3,218	4.21	\$37,568	\$33,693
2014	\$44,073	\$0	\$1,330	\$437	\$1,767	\$C	\$1,767	3.02	\$45,840	\$38,949
2015	\$35,977	\$26,237	\$1,165	\$1,777	\$2,942	\$C	\$2,942	3.24	\$65,156	\$36,860
2016	\$35,977	\$0	\$1,000	\$693	\$1,693	\$C	\$1,693	2.78	\$37,670	\$41,699
2017	\$42,481	\$0	\$1,257	\$485	\$1,742	\$580	\$2,322	2.96	\$44,803	\$45,426
2018	\$44,841	\$0	\$1,045	\$225	\$1,270	\$C	\$1,270	2.33	\$46,111	\$42,405
2019	\$51,584	\$0	\$1,100	\$0	\$1,100	\$C	\$1,100	2.13	\$52,684	\$47,385
2020	\$8,603	\$0	\$704	\$100	\$804	\$C	\$804	8.18	\$9,407	\$0
2021	\$32,070	\$0	\$0	\$1,095	\$1,095	\$C	\$1,095	0.00	\$33,165	\$0
2022	\$40,900	\$0	\$1,265	\$290	\$1,555	\$C) \$1,555	3.09	\$42,455	\$34,900
		AVG WEEKLY	CHR E	D/ TOTAL	т	TOTAL	CURR LOCAL	TOTAL	TOTAL	
% CHANGE	MEMBERS	ATTENDANCE	FAITH FOR	ADDITIONS	REMO	OVALS	EXPENSES	OCWM EX	PENDITURE	
2017-2022	-27.42	-63.41	-100.	00.00	Ę	500.00	-3.72	-10.73	-5.24	
2012-2022	-19.64	-63.41	-100.	00.00		100.00	20.29	-5.18	-25.04	






Assoc:	836	Schedule: 0	United Church o	of Christ			Mazomanie	V	VI 53560	
YEAR	MEMBERS	AVG WEEKLY ATTENDANCE	CHR ED/ FAITH FORM	CONFIRMATIO	N CON	FESSION	TRANSFER OR REAFFIRM	DEATHS OR TRANS OUT	OTHER LOSSES	NET MEMBS ADDS-REMOVED
2012	59	29	9		0	0	0	0	0	0
2013	47	21	0		0	0	0	0	12	-12
2014	47	22	0		0	0	0	0	0	0
2015	39	19	0		0	0	1	0	9	-8
2016	39	19	0		0	0	0	0	0	0
2017	38	17	0		0	0	0	1	0	-1
2018	39	17	0		0	0	2	1	0	1
2019	33	17	0		0	0	0	1	5	-6
2020	33	17	0		0	0	0	0	0	0
2021	33	17	0		0	0	0	0	0	0
2022	29	17	0		0	0	1	4	1	-4
	CURRENT	CAPITAL	BASIC T	OT OTHER	TOTAL	OTHER	R WIDER	BASIC SUPP%		PLEDGES AND
YEAR	EXPENSES	PAYMENTS	SUPPORT U	CC GIVING	OCWM	GIFTS	6 MISSION	CURR LOCAL	TOTAL EXPEND	OFFERINGS
2012	\$28,428	\$0	\$1,395	\$0	\$1,395	\$C) \$1,395	4.91	\$29,823	\$0
2013	\$28,428	\$0	\$1,456	\$75	\$1,531	\$C		5.12		\$0
2014	\$28,428	\$0	\$1,421	\$686	\$2,107	\$C		5.00		\$0
2015	\$28,428	\$0	\$1,451	\$346	\$1,797	\$0		5.10		\$21,744
2016	\$28,428	\$0	\$1,471	\$218	\$1,689	\$0		5.17		\$0
2017	\$28,428	\$0	\$1,479	\$130	\$1,609	\$0	. ,	5.20	. ,	\$20,373
2018	\$24,910	\$0	\$1,470	\$120	\$1,590	\$1,200		5.90		\$22,098
2019	\$24,910	\$0	\$1,568	\$617	\$2,185	\$1,200		6.29		\$22,098
2020	\$24,910	\$0	\$1,593	\$200	\$1,793	\$0		6.40		\$0
2021	\$24,910	\$0	\$1,656	\$733	\$2,389	\$0		6.65		\$0
2022	\$25,000	\$0	\$1,540	\$690	\$2,230	\$C) \$2,230	6.16	\$27,230	\$22,000
% CHANGE	E MEMBERS	AVG WEEKLY ATTENDANCE	CHR ED/ FAITH FORM	TOTAL ADDITIONS		TOTAL DVALS	CURR LOCAL EXPENSES	TOTAL OCWM EX	TOTAL PENDITURE	
2017-2022	-23.68	0.00	0.00	0.00		400.00	-12.06	38.60	-9.35	
2012-2022	-50.85	-41.38	-100.00	0.00		0.00	-12.06	59.86	-8.69	



ELEVEN YEAR CHURCH PROFILE BASED ON DATA REPORTED IN UCC YEARBOOKS

Assoc:	836	Schedule: 0	United Church of	of Christ			Mc Farland	V	/I 53558	
YEAR	MEMBERS	AVG WEEKLY ATTENDANCE	CHR ED/ FAITH FORM	CONFIRMATIO	N CON	NFESSION	TRANSFER OR REAFFIRM	DEATHS OR TRANS OUT	OTHER LOSSES	NET MEMBS ADDS-REMOVED
2012	136	64	23	1	0	0	7	4	36	-23
2013	145	68	58		0	0	9	0	0	9
2014	147	82	113		6	0	5	2	7	2
2015	156	79	141		0	1	10	2	0	9
2016	143	63	95		0	3	2	5	11	-11
2017	143	61	95		0	7	0	7	0	0
2018	130	58	63		0	0	9	22	0	-13
2019	130	58	63		0	0	0	0	0	0
2020	130	67	10		0	0	2	2	0	0
2021	137	52	35		0	0	10	2	1	7
2022	115	57	50		0	0	0	0	22	-22
	CURRENT	CAPITAL	-	OT OTHER	TOTAL	OTHER		BASIC SUPP%		PLEDGES AND
YEAR	EXPENSES	PAYMENTS			OCWM	GIFTS	MISSION		TOTAL EXPEND	OFFERINGS
2012	\$125,688	\$0	\$9,199		\$14,846	\$9,180		7.32		\$115,190
2013	\$136,973	\$0	\$10,108		\$15,844	\$3,746		7.38		\$121,180
2014	\$148,273	\$0	\$12,339		\$14,977	\$11,020		8.32		\$141,648
2015	\$163,234	\$0	\$15,506		\$19,593	\$10,333	\$29,926	9.50		\$164,553
2016	\$163,824	\$0	\$16,354	. ,	\$19,246	\$10,181	\$29,427	9.98	. ,	\$164,603
2017	\$165,239	\$10,000	\$13,297		\$15,230	\$0 \$0		8.05		\$133,079
2018	\$150,088	\$0	\$16,020		\$18,660	\$0	\$18,660	10.67		\$160,204
2019	\$150,088	\$0	\$17,123	. ,	\$19,734	\$0	. ,	11.41	. ,	\$0
2020	\$161,758	\$11,021	\$18,156		\$20,766	\$51,601	\$72,367	11.22		\$181,573
2021	\$175,000	\$35,000	\$17,456		\$34,236	\$25,885		9.97		\$174,575
2022	\$170,000	\$0	\$17,851	\$6,965	\$24,816	\$29,518	\$54,334	10.50	\$224,334	\$183,510
% CHANGE	E MEMBERS	AVG WEEKLY ATTENDANCE	CHR ED/ FAITH FORM			TOTAL OVALS	CURR LOCAL EXPENSES	TOTAL OCWM EX	TOTAL PENDITURE	
2017-2022	-19.58	-6.56	-47.37	-100.00		214.29	2.88	62.94	24.31	
2012-2022	-15.44	-10.94	117.39	-100.00		-45.00	35.26	67.16	49.84	





Assoc:	828	Schedule: 0	Community Uni	ted Church of Chri	ist		Medford	V	VI 54451	
YEAR	MEMBERS	AVG WEEKLY ATTENDANCE	CHR ED/ FAITH FORM	CONFIRMATION	N CONF	ESSION	TRANSFER OR REAFFIRM	DEATHS OR TRANS OUT	OTHER LOSSES	NET MEMBS ADDS-REMOVED
2012	120	45	10	:	2	0	3	2	7	-4
2013	119	30	6	:	2	0	2	5	0	-1
2014	98	30	5		1	0	1	5	18	-21
2015	100	29	14	:	3	0	3	4	0	2
2016	102	40	5	(0	0	8	6	0	2
2017	98	43	12	(0	0	6	4	0	2
2018	117	54	30	;	3	0	8	7	0	4
2019	110	56	30	(0	0	3	8	2	-7
2020	109	24	28	(0	0	3	4	0	-1
2021	105	16	20	;	3	0	0	7	0	-4
2022	103	27	11	(0	0	0	2	0	-2
		0451741	54010 7			071155				
YEAR	CURRENT EXPENSES	CAPITAL PAYMENTS	-	OT OTHER	TOTAL OCWM			BASIC SUPP%	TOTAL EXPEND	PLEDGES AND OFFERINGS
2012	\$8,837	\$0	\$361	\$304	\$665	\$(4.09		
2013	\$78,220	\$0	\$645	\$219	\$864	\$(0.82		\$63,918
2014	\$75,004	\$0	\$355	\$35	\$390	\$3		0.47		\$55,899
2015	\$65,315	\$0	\$105	\$423	\$528	\$0		0.16		\$69,414
2016	\$76,589	\$0	\$425	\$1,002	\$1,427	\$0) \$1,427	0.55	\$78,016	\$71,414
2017	\$66,237	\$0	\$740	\$822	\$1,562	\$0	\$1,562	1.12	\$67,799	\$74,468
2018	\$59,338	\$0	\$520	\$507	\$1,027	\$0	\$1,027	0.88	\$60,365	\$58,049
2019	\$78,773	\$0	\$500	\$585	\$1,085	\$0) \$1,085	0.63	\$79,858	\$65,949
2020	\$79,000	\$0	\$705	\$395	\$1,100	\$0		0.89	\$80,100	\$62,000
2021	\$85,119	\$0	\$500	\$190	\$690	\$0	\$690	0.59	\$85,809	\$47,228
2022	\$58,861	\$0	\$1,050	\$45	\$1,095	\$0) \$1,095	1.78	\$59,956	\$66,100
% CHANGE	E MEMBERS	AVG WEEKLY ATTENDANCE	CHR ED. FAITH FORM		T REMO		CURR LOCAL EXPENSES	TOTAL OCWM EX	TOTAL PENDITURE	
2017-2022	5.10		-8.33			50.00	-11.14	-29.90	-11.57	
2012-2022	-14.17	-40.00	10.00	-100.00	-	77.78	566.07	64.66	530.98	

ELEVEN YEAR CHURCH PROFILE BASED ON DATA REPORTED IN UCC YEARBOOKS



Church#: 861650

Assoc:	828	Schedule: 0	Congregational	UCC			Mellen	V	/I 54546	
YEAR	MEMBERS	AVG WEEKLY ATTENDANCE	CHR ED/ FAITH FORM	CONFIRMATIO	N CO	NFESSION	TRANSFER OR REAFFIRM	DEATHS OR TRANS OUT	OTHER LOSSES	NET MEMBS ADDS-REMOVED
2012	59	38	17		0	1	0	3	0	-2
2013	59	38	17		0	0	0	0	0	0
2014	54	41	22		4	1	0	10	0	-5
2015	54	44	17		0	0	1	1	0	0
2016	45	39	4		0	1	0	2	3	-4
2017	45	38	3		6	0	0	3	3	0
2018	49	40	12		0	9	1	4	2	4
2019	48	37	32		2	0	0	3	0	-1
2020	47	37	32		0	0	0	0	0	0
2021	46	21	9		0	4	0	5	0	-1
2022	43	25	28		0	2	0	5	0	-3
	CURRENT	CAPITAL	-	TOT OTHER	TOTAL	OTHER		BASIC SUPP%		PLEDGES AND
YEAR	EXPENSES	PAYMENTS			OCWM	GIFTS				OFFERINGS
2012	\$90,898	\$0	\$500	\$388	\$888	\$1,499		0.55		
2013	\$90,898 \$40,025	\$0 \$0	\$500	\$280	\$780	\$(¢4 54		0.55		
2014 2015	\$40,035 \$96,948	\$0 \$0	\$500 \$0	\$962 \$918	\$1,462 \$918	\$1,517 \$(1.25 0.00		\$44,312 \$44,052
2015	\$90,948 \$65,831	\$0 \$0	پ و \$1,000	\$918 \$2,364	\$3,364	\$(\$(1.52		
2010	\$56,362	\$681,368	\$1,000 \$1,000	\$2,304 \$1,866	\$2,866	\$1,569	. ,	1.32		\$56,362
2017	\$60,297	\$6,438	\$500	\$3,330	\$3,830	\$1,303		0.83		\$69,911
2019	\$65,933	\$29,807	\$500	\$6,105	\$6,605	\$(0.76		
2020	\$53,588	\$24,872	\$2,000	\$8,980	\$10,980	\$0		3.73		\$95,971
2021	\$76,417	\$40,252	\$0	\$1,462	\$1,462	\$0		0.00		
2022	\$74,259	\$32,142	\$500	\$1,643	\$2,143	\$0) \$2,143	0.67	\$76,402	
% CHANGE	E MEMBERS	AVG WEEKLY ATTENDANCE	CHR ED FAITH FORM		REM	TOTAL IOVALS	CURR LOCAL EXPENSES	TOTAL OCWM EX	TOTAL PENDITURE	
2017-2022	-4.44	-34.21	833.33			-16.67	31.75	-25.23	25.67	
2012-2022	-27.12	-34.21	64.7	1 100.00		66.67	-18.31	141.33	-18.10	



ELEVEN YEAR CHURCH PROFILE BASED ON DATA REPORTED IN UCC YEARBOOKS


Assoc:	832	Schedule: 0	Saint Pauls U	CC			Menomonee	Falls	WI	53051	
YEAR	MEMBERS	AVG WEEKLY ATTENDANCE	CHR ED/ FAITH FORM	CONFIRMATION		FESSION	TRANSFER OR REAFFIRM	DEATHS OF		OTHER LOSSES	NET MEMBS ADDS-REMOVED
2012	297	115	0	(C	0	0	9	9	17	-26
2013	297	115	0	(C	0	0	()	0	0
2014	302	134	52	8	8	0	23	20	6	0	5
2015	185	120	68	(C	0	11	1 [.]	1	117	-117
2016	244	75	30	(C	0	65	(6	0	59
2017	244	75	30	(C	0	0	()	0	0
2018	244	75	30	(C	0	0	()	0	0
2019	250	64	46	(6	0	0	(6	0	0
2020	245	40	0	(C	0	1	(6	0	-5
2021	155	47	45	(C	0	5	10)	85	-90
2022	159	49	12	9	9	0	3	8	3	0	4
VEAD	CURRENT	CAPITAL	-		TOTAL	OTHER					
YEAR 2012	EXPENSES \$233,882	PAYMENTS \$8,500	SUPPORT \$16,000	UCC GIVING \$1,600	OCWM \$17,600	GIFTS \$14,000		CURR LOCA 6.8		AL EXPEND \$273,982	OFFERINGS \$209,305
2012	\$233,882	\$8,500 \$0	\$10,000 \$2,336	\$1,000	\$3,427	\$14,000 \$0		1.0		\$237,309	\$209,303
2013	\$233,882	\$0 \$0	\$20	\$2,254	\$3,427 \$2,274	\$0 \$0		0.0		\$236,156	\$0 \$0
2015	\$233,882	\$0 \$0	\$2,772	\$2,439	\$5,211	\$0 \$0		1.1		\$239,093	\$0 \$0
2016	\$172,040	\$0	\$0	\$408	\$408	\$0		0.0		\$172,448	\$135,275
2017	\$172,040	\$0	\$474	\$295	\$769	\$0		0.2		\$172,809	\$0
2018	\$172,040	\$0	\$3,500	\$739	\$4,239	\$0		2.0		\$176,279	\$0
2019	\$123,484	\$3,904	\$3,500	\$417	\$3,917	\$0	\$3,917	2.8	3	\$127,401	\$112,000
2020	\$137,694	\$3,904	\$3,842	\$765	\$4,607	\$0	\$4,607	2.7	'9	\$142,301	\$120,655
2021	\$120,521	\$6,497	\$2,800	\$795	\$3,595	\$0	\$3,595	2.3	32	\$124,116	\$127,012
2022	\$145,510	\$3,500	\$0	\$395	\$395	\$0	\$395	0.0	00	\$145,905	\$129,521
% CHANGE	MEMBERS	AVG WEEKLY ATTENDANCE	CHR EI FAITH FOR			TOTAL OVALS	CURR LOCAL EXPENSES	TOTAL OCWM E		TOTAL DITURE	
2017-2022	-34.84		-60.0	0.00		0.00	-15.42	-48.63		-15.57	
2012-2022	-46.46	-57.39	0.0	0.00		-69.23	-37.78	-97.76		-46.75	



CHURCH CHRIST


ELEVEN YEAR CHURCH PROFILE BASED ON DATA REPORTED IN UCC YEARBOOKS

Assoc:	828	Schedule: 0	First Congrega	ational UCC			Menomonie	W	/I 54751	
YEAR	MEMBERS	AVG WEEKLY ATTENDANCE	CHR ED/ FAITH FORM	CONFIRMATIO	N CO	NFESSION	TRANSFER OR REAFFIRM	DEATHS OR TRANS OUT	OTHER LOSSES	NET MEMBS ADDS-REMOVED
2012	491	146	130		8	0	13	5	4	12
2013	457	136	75		0	0	11	8	37	-34
2014	462	135	56		8	0	4	3	4	5
2015	457	127	48		2	0	0	7	0	-5
2016	456	112	70		6	0	6	13	0	-1
2017	382	115	56	1	10	0	4	4	84	-74
2018	405	111	37	1	1	0	15	3	0	23
2019	396	90	76		3	0	0	11	1	-9
2020	392	86	44		2	0	2	8	0	-4
2021	390	56	78		3	0	0	5	0	-2
2022	381	55	14		0	0	0	4	5	-9
YEAR	CURRENT EXPENSES	CAPITAL PAYMENTS		TOT OTHER UCC GIVING	TOTAL OCWM	OTHER GIFTS		BASIC SUPP% CURR LOCAL	TOTAL EXPEND	PLEDGES AND OFFERINGS
2012	\$229,730	\$0	\$9,251	\$6,405	\$15,656	\$1,550		4.03	\$246,936	\$227,170
2013	\$238,161	\$0	\$9,500	\$4,247	\$13,747	\$1,500	\$15,247	3.99	\$253,408	\$217,807
2014	\$242,000	\$0	\$10,833	\$22,310	\$33,143	\$0	\$33,143	4.48	\$275,143	\$228,400
2015	\$250,930	\$0	\$10,000	\$20,272	\$30,272	\$0	\$30,272	3.99	\$281,202	\$224,170
2016	\$242,547	\$0	\$8,333	\$7,574	\$15,907	\$6,800	\$22,707	3.44	\$265,254	\$227,196
2017	\$234,168	\$0	\$9,167	\$11,930	\$21,097	\$1,161	\$22,258	3.91	\$256,426	\$243,460
2018	\$247,516	\$0	\$9,167	\$5,438	\$14,605	\$1,394		3.70	\$263,515	\$224,440
2019	\$276,189	\$0	\$10,000	\$3,515	\$13,515	\$2,658		3.62		
2020	\$251,599	\$0	\$8,667	\$3,941	\$12,608	\$0		3.44	\$264,207	\$242,910
2021	\$251,262	\$0	\$7,333	\$4,588	\$11,921	\$1,000		2.92		\$263,574
2022	\$257,315	\$0	\$8,117	\$1,170	\$9,287	\$0	\$9,287	3.15	\$266,602	\$215,000
% CHANGE			CHR EI FAITH FORI	M ADDITIONS	REM	OVALS	CURR LOCAL EXPENSES		TOTAL PENDITURE	
2017-2022	-0.26		-75.0			-89.77	9.88	-55.98	3.97	
2012-2022	-22.40	-62.33	-89.2	-100.00		0.00	12.01	-40.68	7.96	





Assoc:	828	Schedule: 0	St. Stephen's	UCC			Merrill	١	VI 54452	
YEAR	MEMBERS	AVG WEEKLY ATTENDANCE	CHR ED/ FAITH FORM	CONFIRMATIO	N CON	FESSION	TRANSFER OR REAFFIRM	DEATHS OR TRANS OUT	OTHER LOSSES	NET MEMBS ADDS-REMOVED
2012	511	312	177	3	3	19	0	24	9	19
2013	491	241	148	1	6	5	2	34	9	-20
2014	497	240	35	1	4	13	5	26	0	6
2015	497	240	35		0	0	0	0	0	0
2016	497	240	35		0	0	0	0	0	0
2017	497	240	35		0	0	0	0	0	0
2018	490	200	148		0	14	1	22	0	-7
2019	490	200	148		0	0	0	0	0	0
2020	454	136	75		9	0	2	30	17	-36
2021	421	60	35	1	0	0	5	30	18	-33
2022	389	82	35		5	0	1	28	10	-32
YEAR	CURRENT EXPENSES	CAPITAL PAYMENTS		TOT OTHER UCC GIVING	TOTAL OCWM	OTHER GIFTS		BASIC SUPP%	TOTAL EXPEND	PLEDGES AND OFFERINGS
2012	\$375,167	\$4,206	\$15,937	\$17,723	\$33,660	\$1,250		4.2		\$375,395
2012	\$391,621	\$4,670	\$14,461	\$6,349	\$20,810	\$3,835		3.69		\$323,455
2014	\$361,701	\$26,939	\$6,825	\$18,915	\$25,740	\$2,924		1.89		\$277,607
2015	\$361,701	\$0	\$7,172	\$8,341	\$15,513	\$0		1.98		\$0
2016	\$361,701	\$0	\$5,416	\$25,024	\$30,440	\$0		1.50	\$392,141	\$0
2017	\$361,701	\$0	\$7,785	\$7,406	\$15,191	\$0	\$15,191	2.1	\$376,892	\$0
2018	\$354,486	\$153,607	\$4,964	\$2,031	\$6,995	\$12,060	\$19,055	1.40	\$373,541	\$425,775
2019	\$354,486	\$0	\$6,000	\$4,431	\$10,431	\$0	\$10,431	1.69	\$364,917	\$0
2020	\$313,993	\$52,681	\$7,320	\$1,840	\$9,160	\$16,173	\$25,333	2.3	\$339,326	\$449,509
2021	\$339,981	\$224,970	\$6,500	\$6,330	\$12,830	\$20,212	\$33,042	1.9 ⁻	\$373,023	\$455,090
2022	\$355,910	\$129,176	\$6,500	\$8,975	\$15,475	\$19,319	\$34,794	1.83	\$390,704	\$399,382
% CHANGE	E MEMBERS	AVG WEEKLY ATTENDANCE	CHR EI FAITH FOR			TOTAL OVALS	CURR LOCAL EXPENSES	TOTAL OCWM EX	TOTAL PENDITURE	
2017-2022	-21.73	-65.83	0.0	0.00		0.00	-1.60	1.87	3.66	
2012-2022	-23.87	-73.72	-80.2	-88.46		15.15	-5.13	-54.03	-5.69	





Assoc:	832	Schedule: 0	St. John's Unite	ed Church of Chris	st		Hartland	N	VI 53029	
YEAR	MEMBERS	AVG WEEKLY ATTENDANCE	CHR ED/ FAITH FORM	CONFIRMATIO	N CO	NFESSION	TRANSFER OR REAFFIRM	DEATHS OR TRANS OUT	OTHER LOSSES	NET MEMBS ADDS-REMOVED
2012	127	67	33		4	0	1	1	4	0
2013	120	48	26		4	0	2	5	8	-7
2014	119	49	33		3	0	5	1	8	-1
2015	97	48	36		2	0	0	4	20	-22
2016	102	43	38		2	0	5	2	0	5
2017	104	42	34		2	0	1	1	0	2
2018	115	43	35		3	0	9	1	0	11
2019	113	42	34		0	0	0	2	0	-2
2020	90	43	25		0	0	0	0	23	-23
2021	95	35	25		3	0	5	3	0	5
2022	103	47	42		1	0	7	0	0	8
	CURRENT	CAPITAL	BASIC	TOT OTHER	TOTAL	OTHER	R WIDER	BASIC SUPP%	, D	PLEDGES AND
YEAR	EXPENSES	PAYMENTS	SUPPORT L	JCC GIVING	OCWM	GIFTS	6 MISSION	CURR LOCA	TOTAL EXPEND	OFFERINGS
2012	\$115,717	\$72,545	\$6,900	\$1,683	\$8,583	\$318	8 \$8,901	5.9	\$\$197,163	\$81,241
2013	\$97,903	\$79,545	\$7,020	\$1,505	\$8,525	\$2,332	2 \$10,857	7.1	7 \$188,305	
2014	\$102,505	\$63,921	\$7,020	\$3,053	\$10,073	\$1,780		6.8		
2015	\$91,037	\$74,500	\$7,025	\$2,427	\$9,452	\$1,805		7.72	. ,	
2016	\$93,699	\$43,521	\$7,030	\$4,011	\$11,041	\$3,423		7.5		
2017	\$102,834	\$97,524	\$7,035	\$5,656	\$12,691	\$1,664		6.84		
2018	\$92,878	\$81,989	\$7,044	\$4,567	\$11,611	\$1,579		7.5		
2019	\$106,814	\$50,690	\$7,045	\$4,051	\$11,096	\$4,790		6.6	. ,	
2020	\$96,259	\$37,599	\$7,046	\$2,388	\$9,434	\$568		7.3	2 \$106,261	\$123,669
2021	\$105,894	\$49,868	\$6,459	\$2,361	\$8,820	\$304	\$9,124	6.1) \$115,018	
2022	\$99,280	\$70,475	\$7,056	\$2,452	\$9,508	\$2,323	3 \$11,831	7.1	1 \$111,111	\$133,230
% CHANGE	E MEMBERS	AVG WEEKLY ATTENDANCE	CHR ED FAITH FORM			TOTAL IOVALS	CURR LOCAL EXPENSES	TOTAL OCWM EX	TOTAL PENDITURE	
2017-2022	-0.96	11.90	23.5	3 166.67		-100.00	-3.46	-25.08	-5.19	
2012-2022	-18.90	-29.85	27.2	7 60.00		-100.00	-14.20	10.78	-43.65	



ELEVEN YEAR CHURCH PROFILE BASED ON DATA REPORTED IN UCC YEARBOOKS


Assoc:	836	Schedule: 0	Middleton Com	munity Church UC	C		Middleton	V	/I 53562	
YEAR	MEMBERS	AVG WEEKLY ATTENDANCE	CHR ED/ FAITH FORM	CONFIRMATION		NFESSION	TRANSFER OR REAFFIRM	DEATHS OR TRANS OUT	OTHER LOSSES	NET MEMBS ADDS-REMOVED
2012	325	132	133		0	0	0	0	0	0
2013	350	142	162	:	8	0	11	6	0	13
2014	346	128	170		1	7	0	6	6	-4
2015	361	140	153	:	5	0	15	4	1	15
2016	384	110	185		7	0	20	4	0	23
2017	399	118	190	:	5	0	14	5	0	14
2018	399	118	190		0	0	0	0	0	0
2019	411	119	123		0	0	4	6	0	-2
2020	432	96	100		8	0	13	0	0	21
2021	298	75	70		4	0	0	5	120	-121
2022	322	103	95	:	5	0	22	3	0	24
YEAR	CURRENT EXPENSES	CAPITAL PAYMENTS	-	TOT OTHER	TOTAL OCWM	OTHER GIFTS	MISSION	BASIC SUPP% CURR LOCAL	TOTAL EXPEND	PLEDGES AND OFFERINGS
2012	\$260,347	\$0	\$22,000	\$6,013	\$28,013	\$0	\$28,013	8.45	\$288,360	\$0
2013	\$355,108	\$344,664	\$18,607		\$22,050	\$8,335		5.24		\$320,966
2014	\$343,528	\$473,962	\$20,000		\$22,112	\$8,500		5.82		\$332,154
2015	\$349,985	\$191,907	\$20,000		\$24,446	\$8,500		5.71		\$355,869
2016	\$275,413	\$198,805	\$20,000		\$25,907	\$20,079		7.26		\$580,291
2017	\$320,816	\$119,606	\$20,000	. ,	\$28,596	\$16,842		6.23		\$439,330
2018	\$320,816	\$0 \$0	\$21,000		\$25,769	\$0		6.55		\$0
2019	\$356,487	\$0 \$0	\$21,000		\$28,046	\$15,078		5.89		\$393,667
2020	\$318,512 \$382,000	\$0 \$0	\$21,000		\$23,561	\$13,700		6.59		\$410,425
2021 2022	\$282,999 \$376,786	\$0 ¢11.270	\$21,000 \$21,000		\$24,410 \$31,463	\$39,660		7.42 5.57		\$407,165 \$426,108
2022	\$370,700	\$11,370	\$21,000	\$10,463	JS1,403	\$24,904	\$56,367	5.57	\$433,153	\$420,100
% CHANGE	E MEMBERS	AVG WEEKLY ATTENDANCE	CHR ED FAITH FORM			TOTAL OVALS	CURR LOCAL EXPENSES	TOTAL OCWM EX	TOTAL PENDITURE	
2017-2022	-19.30	-12.71	-50.00			-40.00	17.45	10.03	18.27	
2012-2022	-0.92	-21.97	-28.57	0.00		0.00	44.72	12.32	50.21	

ELEVEN YEAR CHURCH PROFILE BASED ON DATA REPORTED IN UCC YEARBOOKS




Church#: 861720

Assoc:	836	Schedule: 0) First Congregational UCC			Milton	v	VI 53563		
YEAR	MEMBERS	AVG WEEKLY ATTENDANCE	CHR ED/ FAITH FORM	CONFIRMATIO	N CO	NFESSION	TRANSFER OR REAFFIRM	DEATHS OR TRANS OUT	OTHER LOSSES	NET MEMBS ADDS-REMOVED
2012	198	50	18		0	0	3	6	0	-3
2013	198	50	18		0	0	0	0	0	0
2014	162	54	12		0	0	0	5	31	-36
2015	169	55	12		9	0	0	2	0	7
2016	169	55	12		0	0	0	0	0	0
2017	163	39	7		0	0	1	7	0	-6
2018	162	44	7		0	0	0	1	0	-1
2019	163	38	4	:	2	0	0	2	0	0
2020	163	38	4		0	0	0	0	0	0
2021	159	25	0		0	0	0	4	0	-4
2022	159	25	0	1	0	0	0	0	0	0
YEAR	CURRENT EXPENSES	CAPITAL PAYMENTS	-	TOT OTHER	TOTAL OCWM	OTHER GIFTS		BASIC SUPP% CURR LOCAL	TOTAL EXPEND	PLEDGES AND OFFERINGS
2012	\$75,425	\$0	\$0	\$0	\$0	\$4,940		0.00		
2013	\$75,425	\$0	\$0	\$0	\$0	\$0		0.00		
2014	\$75,495	\$0	\$0	\$0	\$0	\$0		0.00		
2015	\$78,866	\$0	\$0	\$0	\$0	\$0	\$0	0.00	\$78,866	\$71,241
2016	\$78,866	\$0	\$0	\$729	\$729	\$0	\$729	0.00	\$79,595	\$0
2017	\$72,425	\$0	\$0	\$0	\$0	\$0	\$0	0.00	\$72,425	\$60,758
2018	\$57,341	\$0	\$0	\$1,000	\$1,000	\$0	\$1,000	0.00	\$58,341	\$54,821
2019	\$64,367	\$0	\$0	\$1,000	\$1,000	\$12,857		0.00	\$78,224	\$54,563
2020	\$64,367	\$0	\$0	\$0	\$0	\$0		0.00		
2021	\$64,367	\$0	\$0	\$0	\$0	\$0		0.00		
2022	\$64,367	\$0	\$250	\$1,250	\$1,500	\$0	\$1,500	0.39	\$65,867	\$0
% CHANGE	E MEMBERS	AVG WEEKLY ATTENDANCE	CHR ED FAITH FORM		REM	TOTAL	CURR LOCAL EXPENSES	TOTAL OCWM EX	TOTAL PENDITURE	
2017-2022	-2.45	-35.90	-100.00			-100.00	-11.13	0.00	-9.05	
2012-2022	-19.70	-50.00	-100.00			-100.00	-14.66	0.00	-18.04	





Assoc:	832	Schedule: 0	Bethel-Bethan	y UCC			Milwaukee	V	/I 53210	
YEAR	MEMBERS	AVG WEEKLY ATTENDANCE	CHR ED/ FAITH FORM	CONFIRMATIO	N CO	NFESSION	TRANSFER OR REAFFIRM	DEATHS OR TRANS OUT	OTHER LOSSES	NET MEMBS ADDS-REMOVED
2012	234	85	64		0	0	0	0	0	0
2013	226	85	63		0	0	0	7	1	-8
2014	225	82	75		0	0	10	6	5	-1
2015	223	80	80		0	5	3	7	3	-2
2016	208	75	63		2	0	1	6	12	-15
2017	213	70	76		0	0	10	3	2	5
2018	179	70	104		5	0	2	2	39	-34
2019	176	65	56		0	0	6	6	3	-3
2020	173	60	56		0	0	6	7	2	-3
2021	171	31	60		1	0	4	1	6	-2
2022	133	33	90		0	6	0	10	34	-38
YEAR	CURRENT EXPENSES	CAPITAL PAYMENTS	-	TOT OTHER JCC GIVING	TOTAL OCWM	OTHER GIFTS		BASIC SUPP% CURR LOCAL	TOTAL EXPEND	PLEDGES AND OFFERINGS
2012	\$148,579	\$0	\$11,000	\$1,593	\$12,593	\$0	\$12,593	7.40	\$161,172	\$0
2013	\$148,579	\$0	\$11,000	\$1,438	\$12,438	\$0	\$12,438	7.40	\$161,017	\$127,044
2014	\$150,277	\$157,581	\$11,500	\$1,299	\$12,799	\$3,464		7.65	. ,	\$213,782
2015	\$155,295	\$118,124	\$12,000	\$19,608	\$31,608	\$1,053		7.73	\$306,080	\$128,008
2016	\$161,140	\$55,400	\$12,000	\$9,299	\$21,299	\$2,333		7.45	\$240,172	\$141,800
2017	\$151,344	\$54,693	\$12,000	\$3,113	\$15,113	\$4,570		7.93		\$199,845
2018	\$153,941	\$63,883	\$2,000	\$1,938	\$3,938	\$6,266		1.30		\$137,584
2019	\$153,144	\$41,086	\$2,500	\$3,748	\$6,248	\$4,929		1.63		\$184,477
2020	\$138,821	\$27,304	\$3,000	\$1,359	\$4,359	\$1,278		2.16		\$151,261
2021	\$147,023	\$44,395	\$3,000	\$1,578	\$4,578	\$1,680		2.04	\$153,281	\$159,669
2022	\$161,149	\$13,649	\$4,000	\$1,206	\$5,206	\$11,877	\$17,083	2.48	\$178,232	\$203,363
% CHANGE		AVG WEEKLY ATTENDANCE	CHR ED FAITH FOR	M ADDITIONS	REM	OVALS	CURR LOCAL EXPENSES		TOTAL PENDITURE	
2017-2022	-37.56	-52.86	18.4			780.00	6.48	-65.55	4.21	
2012-2022	-43.16	-61.18	40.6	3 0.00		0.00	8.46	-58.66	10.58	






Assoc:	832	Schedule: 0	Grace United C	hurch of Christ			Milwaukee	N	VI 53209	
YEAR	MEMBERS	AVG WEEKLY ATTENDANCE	CHR ED/ FAITH FORM	CONFIRMATION	N CON	FESSION	TRANSFER OR REAFFIRM	DEATHS OR TRANS OUT	OTHER LOSSES	NET MEMBS ADDS-REMOVED
2012	71	100	0	(0	0	0	0	0	0
2013	71	100	0	(0	0	0	0	0	0
2014	75	50	20	(0	6	0	2	0	4
2015	75	50	20	(0	0	0	0	0	0
2016	75	50	20	(0	0	0	0	0	0
2017	75	50	20	(0	0	0	0	0	0
2018	30	25	7		1	0	0	0	0	1
2019	30	25	7	(0	0	0	0	0	0
2020	28	15	5	(0	0	0	2	0	-2
2021	20	10	0	(0	0	0	0	8	-8
2022	20	10	0	(0	0	0	0	0	0
YEAR	CURRENT EXPENSES	CAPITAL PAYMENTS	-	OT OTHER CC GIVING	TOTAL OCWM	OTHER GIFTS		BASIC SUPP	。 _ TOTAL EXPEND	PLEDGES AND OFFERINGS
2012	\$0	\$0	\$0	\$0	\$0	\$0 \$0		0.0		
2013	\$0	\$0	\$0	\$0	\$0	\$C		0.0		
2014	\$51,451	\$0	\$0	\$320	\$320	\$394		0.0		
2015	\$51,451	\$0	\$0	\$900	\$900	\$C		0.0		\$0
2016	\$51,451	\$0	\$0	\$0	\$0	\$C	\$0	0.0) \$51,451	\$0
2017	\$51,451	\$0	\$300	\$0	\$300	\$C	\$300	0.5	3 \$51,751	\$0
2018	\$52,000	\$2,400	\$306	\$300	\$606	\$C	\$606	0.5	9 \$52,606	\$52,000
2019	\$52,000	\$0	\$0	\$0	\$0	\$C	\$0	0.0	\$52,000	\$0
2020	\$65,400	\$0	\$0	\$0	\$0	\$C	\$0	0.0	\$65,400	\$0
2021	\$65,400	\$0	\$0	\$180	\$180	\$C		0.0		\$59,000
2022	\$65,400	\$0	\$0	\$0	\$0	\$C	\$0	0.0	\$65,400	\$0
% CHANGE	E MEMBERS	AVG WEEKLY ATTENDANCE	CHR ED/ FAITH FORM			TOTAL OVALS	CURR LOCAL EXPENSES	TOTAL OCWM EX	TOTAL PENDITURE	
2017-2022	-73.33	-80.00	-100.00	0.00		0.00	27.11	-100.00	26.37	
2012-2022	-71.83	-90.00	0.00	0.00		0.00	0.00	0.00	0.00	





Church#: 861760

Assoc:	832	Schedule: 0	Christ Church l	JCC			Milwaukee	,	NI 53207	
YEAR	MEMBERS	AVG WEEKLY ATTENDANCE	CHR ED/ FAITH FORM	CONFIRMATIO	N CO	NFESSION	TRANSFER OR REAFFIRM	DEATHS OR TRANS OUT		NET MEMBS ADDS-REMOVED
2012	240	114	95		0	1	16	4	13	0
2013	225	123	53		5	0	7	12	15	-15
2014	201	106	52		9	2	1	3	33	-24
2015	200	100	37		0	0	0	10	4	-14
2016	193	98	35		5	0	9	9	12	-7
2017	190	98	33		0	0	6	9	0	-3
2018	174	90	30	1	0	0	8	4	30	-16
2019	163	70	28		0	4	1	6	10	-11
2020	152	71	30		0	0	0	9	2	-11
2021	144	39	15		0	5	0	8	5	-8
2022	144	47	15		5	8	0	7	6	0
	CURRENT	CAPITAL	-	TOT OTHER	TOTAL	OTHER		BASIC SUPP%	-	PLEDGES AND
YEAR	EXPENSES	PAYMENTS		ICC GIVING	OCWM	GIFTS			_ TOTAL EXPEND	
2012	\$215,182	\$0	\$4,398	\$2,790	\$7,188	\$1,330		2.0		
2013	\$148,994	\$721	\$3,520	\$2,354	\$5,874	\$C		2.3		
2014	\$193,608	\$16,952	\$3,717	\$6,023	\$9,740	\$11,742		1.9		
2015	\$175,641	\$41,000	\$3,812	\$6,293	\$10,105	\$2,947		2.1		
2016	\$183,810	\$17,211	\$4,643	\$1,916	\$6,559	\$579		2.5		
2017	\$169,115	\$1,000	\$4,608	\$1,011	\$5,619	\$1,535		2.7		
2018	\$114,624	\$111,294	\$1,994	\$4,436	\$6,430	\$3,366		1.7		
2019	\$159,767	\$0	\$3,638	\$1,443	\$5,081	\$5,920		2.2		
2020	\$117,032	\$0	\$230	\$2,656	\$2,886	\$7,032		0.2		
2021	\$48,123	\$0	\$2,535	\$3,000	\$5,535	\$C		5.2		
2022	\$96,324	\$0	\$5,859	\$6,836	\$12,695	\$3,800	\$16,495	6.0	8 \$112,819	\$92,056
% CHANGE		AVG WEEKLY ATTENDANCE	CHR ED FAITH FORM			TOTAL OVALS	CURR LOCAL EXPENSES	TOTAL OCWM EX	TOTAL (PENDITURE	
2017-2022	-24.21	-52.04	-54.5	5 116.67		44.44	-43.04	125.93	-36.00	
2012-2022	-40.00	-58.77	-84.2	1 -23.53		-23.53	-55.24	76.61	-49.57	





Church#: 861890

Assoc:	832	Schedule: 0	Plymouth UCC	>			Milwaukee	١	VI 53211	
YEAR	MEMBERS	AVG WEEKLY ATTENDANCE	CHR ED/ FAITH FORM	CONFIRMATIO	N CO	NFESSION	TRANSFER OR REAFFIRM	DEATHS OR TRANS OUT	OTHER LOSSES	NET MEMBS ADDS-REMOVED
2012	387	165	175		6	0	25	9	0	22
2013	359	171	80		0	13	0	41	0	-28
2014	355	165	65		6	0	20	4	12	10
2015	328	153	94		0	12	0	5	34	-27
2016	325	139	151		6	16	0	6	19	-3
2017	301	135	201		0	9	0	9	24	-24
2018	308	129	180	1	3	9	0	6	9	7
2019	289	118	200		0	3	0	6	16	-19
2020	267	102	75		0	0	0	2	7	-9
2021	253	49	55		4	2	0	12	8	-14
2022	253	80	38		0	0	6	4	2	0
	CURRENT	CAPITAL	-	TOT OTHER	TOTAL	OTHER		BASIC SUPP%	-	PLEDGES AND
YEAR	EXPENSES	PAYMENTS		UCC GIVING	OCWM	GIFTS			. TOTAL EXPEND	OFFERINGS
2012	\$361,240	\$14,477	\$24,930	\$6,653	\$31,583	\$8,886		6.90		\$277,347
2013	\$351,298	\$863,312	\$25,500	\$7,585	\$33,085	\$17,875		7.20		\$656,936
2014	\$381,189	\$245,970	\$25,500	\$42,729	\$68,229	\$25,547		6.69		\$614,204
2015	\$329,297	\$112,578	\$25,500	\$14,563	\$40,063	\$43,099		7.74		\$486,880
2016	\$324,487	\$62,304	\$25,500	\$9,925	\$35,425	\$65,271		7.86		\$519,718
2017	\$391,737	\$22,877	\$25,500	\$10,966	\$36,466	\$73,757		6.5		\$394,312
2018	\$415,719	\$59,352	\$25,500	\$11,947	\$37,447	\$91,391		6.13		\$439,307
2019	\$409,204	\$42,891	\$25,000	\$7,919	\$32,919	\$22,656		6.1		\$368,611
2020	\$294,306	\$24,940	\$22,500	\$3,514	\$26,014	\$29,643		7.65		\$368,407
2021	\$358,015	\$26,158	\$22,500	\$3,195	\$25,695	\$27,365		6.28		\$359,101
2022	\$358,015	\$0	\$1,500	\$75	\$1,575	\$0	\$1,575	0.42	\$359,590	\$275,283
% CHANGE	E MEMBERS	AVG WEEKLY ATTENDANCE	CHR EI FAITH FORI			TOTAL	CURR LOCAL EXPENSES	TOTAL OCWM EX	TOTAL PENDITURE	
2017-2022	-15.95	-40.74	-81.0	9 -33.33		-81.82	-8.61	-95.68	-28.36	
2012-2022	-34.63	-51.52	-78.2	-80.65		-33.33	-0.89	-95.01	-13.60	



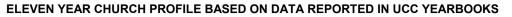
ELEVEN YEAR CHURCH PROFILE BASED ON DATA REPORTED IN UCC YEARBOOKS

Assoc:	836	Schedule: 0	Congregational	UCC			Mineral Point	W	/I 53565	
YEAR	MEMBERS	AVG WEEKLY ATTENDANCE	CHR ED/ FAITH FORM	CONFIRMATIO	N CO	NFESSION	TRANSFER OR REAFFIRM	DEATHS OR TRANS OUT	OTHER LOSSES	NET MEMBS ADDS-REMOVED
2012	146	50	10		0	0	6	1	0	5
2013	146	50	10		0	0	0	0	0	0
2014	146	50	10		0	0	0	0	0	0
2015	142	40	10		0	0	0	4	0	-4
2016	126	38	8		0	0	6	4	22	-20
2017	122	40	8		0	0	0	4	0	-4
2018	123	32	21		4	0	0	3	0	1
2019	111	28	12		0	0	0	7	5	-12
2020	105	28	12		0	0	0	6	0	-6
2021	100	22	5		2	0	0	3	4	-5
2022	100	22	5		0	0	0	0	0	0
YEAR	CURRENT EXPENSES	CAPITAL PAYMENTS	-	TOT OTHER JCC GIVING	TOTAL OCWM	OTHER GIFTS		BASIC SUPP% CURR LOCAL	TOTAL EXPEND	PLEDGES AND OFFERINGS
2012	\$63,550	\$7,063	\$4,250	\$668	\$4,918	\$2,815		6.69	\$78,346	\$57,870
2013	\$63,550	\$0	\$4,251	\$499	\$4,750	\$C	\$4,750	6.69	\$68,300	\$0
2014	\$63,550	\$0	\$4,250	\$602	\$4,852	\$C	\$4,852	6.69	\$68,402	\$0
2015	\$77,479	\$0	\$4,250	\$5,922	\$10,172	\$8,906	\$\$19,078	5.49	\$96,557	\$58,578
2016	\$13,957	\$5,318	\$4,250	\$1,865	\$6,115	\$3,793	\$9,908	30.45	\$29,183	\$54,062
2017	\$146,506	\$0	\$4,250	\$370	\$4,620	\$2,550		2.90	\$153,676	\$67,637
2018	\$67,792	\$0	\$4,250	\$544	\$4,794	\$1,700		6.27	\$74,286	\$66,673
2019	\$71,341	\$23,272	\$4,250	\$500	\$4,750	\$455	. ,	5.96	\$76,546	\$52,206
2020	\$45,984	\$0	\$4,250	\$145	\$4,395	\$285		9.24	\$50,664	\$49,255
2021	\$63,375	\$0	\$4,250	\$758	\$5,008	\$C	\$5,008	6.71	\$68,383	\$54,094
2022	\$63,375	\$0	\$4,250	\$312	\$4,562	\$C	\$4,562	6.71	\$67,937	\$0
% CHANGE			CHR ED FAITH FORM	ADDITIONS	REM	IOVALS	CURR LOCAL EXPENSES		TOTAL PENDITURE	
2017-2022	-18.03		-37.50			-100.00	-56.74	-1.26	-55.79	
2012-2022	-31.51	-56.00	-50.00	0 -100.00		-100.00	-0.28	-7.24	-13.29	





Assoc:	836	Schedule: 0	Saint John's U	CC			Monroe	V	/I 53566	
YEAR	MEMBERS	AVG WEEKLY ATTENDANCE	CHR ED/ FAITH FORM	CONFIRMATI	ON CO	NFESSION	TRANSFER OR REAFFIRM	DEATHS OR TRANS OUT	OTHER LOSSES	NET MEMBS ADDS-REMOVED
2012	850	332	210		20	4	4	39	27	-38
2013	857	369	103		42	0	6	34	7	7
2014	825	368	102		0	0	5	30	7	-32
2015	784	224	141		12	0	13	30	36	-41
2016	756	219	105		19	3	0	25	25	-28
2017	728	225	110		11	0	9	37	11	-28
2018	698	208	115		9	5	0	44	0	-30
2019	670	260	75		15	0	1	29	15	-28
2020	648	40	86		11	0	3	33	3	-22
2021	603	62	131		0	3	0	41	7	-45
2022	595	65	23		13	0	1	22	0	-8
YEAR	CURRENT EXPENSES	CAPITAL PAYMENTS		TOT OTHER JCC GIVING	TOTAL OCWM	OTHER GIFTS		BASIC SUPP%	TOTAL EXPEND	PLEDGES AND OFFERINGS
2012	\$449,093	\$84,207	\$15,000	\$20,131	\$35,131	\$7,820		3.34	\$576,251	\$397,229
2013	\$429,570	\$0	\$15,000	\$22,801	\$37,801	\$9,054		3.49	\$476,425	\$380,297
2014	\$450,981	\$0	\$15,000	\$25,611	\$40,611	\$8,046	\$48,657	3.33	\$499,638	\$368,342
2015	\$418,756	\$124,274	\$15,000	\$12,489	\$27,489	\$8,139	\$35,628	3.58	\$578,658	\$335,896
2016	\$437,206	\$0	\$15,000	\$36,841	\$51,841	\$8,381	\$60,222	3.43	\$497,428	\$373,365
2017	\$439,070	\$59,373	\$15,300	\$100,010	\$115,310	\$20,278	\$135,588	3.48	\$574,658	\$327,067
2018	\$463,430	\$9,417	\$15,000	\$71,093	\$86,093	\$6,598	\$92,691	3.24	\$556,121	\$362,319
2019	\$461,712	\$3,088	\$15,750	\$21,873	\$37,623	\$7,415		3.41	\$506,750	\$371,035
2020	\$435,172	\$55,300	\$20,000	\$29,128	\$49,128	\$6,748		4.60		\$356,028
2021	\$354,487	\$482,751	\$20,000	\$7,267	\$27,267	\$6,093		5.64	\$387,847	\$317,737
2022	\$396,378	\$238,593	\$20,000	\$7,251	\$27,251	\$5,870	\$33,121	5.05	\$429,499	\$299,673
% CHANGE			CHR ED FAITH FORM	ADDITION	S REN	IOVALS	CURR LOCAL EXPENSES		TOTAL PENDITURE	
2017-2022	-18.27		-79.09			-54.17	-9.72	-76.37	-25.26	
2012-2022	-30.00	-80.42	-89.0	5 -50.0	0	-66.67	-11.74	-22.43	-25.47	





Church#: 861950

Assoc:	836	Schedule: 0	edule: 0 Washington Reformation UCC			Monticello	V	VI 53570		
YEAR	MEMBERS	AVG WEEKLY ATTENDANCE	CHR ED/ FAITH FORM	CONFIRMATIO	N COI	NFESSION	TRANSFER OR REAFFIRM	DEATHS OR TRANS OUT	OTHER LOSSES	NET MEMBS ADDS-REMOVED
2012	309	107	59		9	1	0	3	0	7
2013	280	93	65		3	4	0	19	17	-29
2014	260	104	44		4	0	0	3	21	-20
2015	264	99	31		5	0	0	1	0	4
2016	261	96	36		4	0	0	7	0	-3
2017	145	96	31		3	10	0	2	127	-116
2018	152	88	33	1	0	0	0	3	0	7
2019	155	86	44		5	0	0	2	0	3
2020	156	46	20		7	0	0	6	0	1
2021	159	38	27		2	0	2	1	0	3
2022	160	44	34		1	1	2	3	0	1
	CURRENT	CAPITAL	-	TOT OTHER	TOTAL	OTHER		BASIC SUPP%		PLEDGES AND
YEAR	EXPENSES	PAYMENTS		JCC GIVING	OCWM	GIFTS			TOTAL EXPEND	OFFERINGS
2012	\$103,103	\$0	\$6,550	\$419	\$6,969	\$1,640		6.35		. ,
2013	\$112,427	\$0	\$6,649	\$200	\$6,849	\$1,172		5.91	. ,	\$100,932
2014	\$101,161	\$0	\$6,550	\$1,068	\$7,618	\$100		6.47		
2015	\$111,249	\$0	\$7,112	\$9,436	\$16,548	\$1,340	\$17,888	6.39	\$129,137	\$110,485
2016	\$113,787	\$0	\$7,500	\$9,170	\$16,670	\$13,655	\$30,325	6.59	\$144,112	\$108,166
2017	\$105,713	\$0	\$8,000	\$1,254	\$9,254	\$2,424	\$11,678	7.57	\$117,391	\$103,085
2018	\$76,850	\$0	\$8,500	\$1,080	\$9,580	\$100	\$9,680	11.06	\$86,530	\$105,711
2019	\$103,079	\$0	\$9,000	\$660	\$9,660	\$2,245	\$11,905	8.73	\$114,984	\$109,017
2020	\$129,395	\$0	\$9,500	\$1,995	\$11,495	\$1,100	\$12,595	7.34	\$141,990	\$120,078
2021	\$114,753	\$0	\$4,042	\$100	\$4,142	\$100	\$4,242	3.52	\$118,995	\$117,272
2022	\$131,252	\$0	\$8,417	\$1,751	\$10,168	\$386	\$\$10,554	6.41	\$141,806	\$122,165
% CHANGE	E MEMBERS	AVG WEEKLY ATTENDANCE	CHR EL FAITH FORI			TOTAL OVALS	CURR LOCAL EXPENSES	TOTAL OCWM EX	TOTAL PENDITURE	
2017-2022	10.34	-54.17	9.6	8 -69.23		-97.67	24.16	9.88	20.80	
2012-2022	-48.22	-58.88	-42.3	-60.00		0.00	27.30	45.90	26.94	



ELEVEN YEAR CHURCH PROFILE BASED ON DATA REPORTED IN UCC YEARBOOKS

Church#: 861960

Assoc:	836	Schedule: 0	Zwingli UCC				Monticello	W	I 53570	
YEAR	MEMBERS	AVG WEEKLY ATTENDANCE	CHR ED/ FAITH FORM	CONFIRMATIO	N CON	FESSION	TRANSFER OR REAFFIRM	DEATHS OR TRANS OUT	OTHER LOSSES	NET MEMBS ADDS-REMOVED
2012	523	131	63		8	0	2	12	1	-3
2013	474	135	54		5	0	5	12	47	-49
2014	472	104	24		6	0	0	8	0	-2
2015	439	88	34		0	0	1	6	28	-33
2016	431	100	45		5	0	5	14	4	-8
2017	432	112	40		3	0	5	6	1	1
2018	427	110	31		3	0	5	10	3	-5
2019	436	105	23		4	0	7	2	0	9
2020	430	98	17		1	0	2	9	0	-6
2021	417	69	20		3	0	0	11	5	-13
2022	417	74	22		0	0	8	7	1	0
YEAR	CURRENT EXPENSES	CAPITAL PAYMENTS	BASIC SUPPORT	TOT OTHER UCC GIVING	TOTAL OCWM	OTHER GIFTS	WIDER MISSION	BASIC SUPP% CURR LOCAL	TOTAL EXPEND	PLEDGES AND OFFERINGS
2012	\$218,905	\$0	\$18,672	\$9,244	\$27,916	\$1,470	\$29,386	8.53	\$248,291	\$216,246
2013	\$205,625	\$0	\$18,672	\$7,091	\$25,763	\$403	\$26,166	9.08	\$231,791	\$145,187
2014	\$225,562	\$0	\$25,168	\$33,094	\$58,262	\$525	\$58,787	11.16	\$284,349	\$106,217
2015	\$202,538	\$0	\$19,665	\$28,411	\$48,076	\$2,595	\$50,671	9.71	\$253,209	\$154,926
2016	\$202,538	\$0	\$20,092	\$21,532	\$41,624	\$300	\$41,924	9.92	\$244,462	\$174,116
2017	\$202,538	\$0	\$19,967	\$34,536	\$54,503	\$2,212	\$56,715	9.86	\$259,253	\$183,411
2018	\$230,486	\$0	\$18,672	\$1,506	\$20,178	\$2,334	\$22,512	8.10	\$252,998	\$196,100
2019	\$257,508	\$0	\$18,672	\$1,690	\$20,362	\$2,720	\$23,082	7.25	\$280,590	\$192,697
2020	\$230,665	\$0	\$20,693	\$2,983	\$23,676	\$0	\$23,676	8.97	\$254,341	\$171,802
2021	\$238,623	\$0	\$22,899	\$835	\$23,734	\$2,000	\$25,734	9.60	\$264,357	\$180,547
2022	\$239,509	\$0	\$17,417	\$170	\$17,587	\$0	\$17,587	7.27	\$257,096	\$184,919

% CHANGE	MEMBERS	AVG WEEKLY ATTENDANCE	CHR ED/ FAITH FORM	TOTAL ADDITIONS	TOTAL REMOVALS	CURR LOCAL EXPENSES	TOTAL OCWM	TOTAL EXPENDITURE
2017-2022	-3.47	-33.93	-45.00	0.00	14.29	18.25	-67.73	-0.83
2012-2022	-20.27	-43.51	-65.08	-20.00	-38.46	9.41	-37.00	3.55



ELEVEN YEAR CHURCH PROFILE BASED ON DATA REPORTED IN UCC YEARBOOKS

Assoc:	836	Schedule: 0	Zwingli UCC M	t. Vernon			Mount Vernon	W	/I 53593	
YEAR	MEMBERS	AVG WEEKLY ATTENDANCE	CHR ED/ FAITH FORM	CONFIRMATION		FESSION	TRANSFER OR REAFFIRM	DEATHS OR TRANS OUT	OTHER LOSSES	NET MEMBS ADDS-REMOVED
2012	69	52	16	(C	0	0	0	0	0
2013	69	52	11	(C	0	0	0	0	0
2014	74	55	20	(C	0	0	0	0	0
2015	66	50	20	(C	0	0	7	1	-8
2016	66	50	30	(C	0	2	2	0	0
2017	66	50	30	(C	0	0	0	0	0
2018	66	50	30	(C	0	0	0	0	0
2019	66	50	30	(C	0	0	0	0	0
2020	67	50	39	(C	0	3	2	0	1
2021	67	40	17	(C	0	4	4	0	0
2022	67	37	0	2	4	0	0	2	2	0
YEAR	CURRENT EXPENSES	CAPITAL PAYMENTS		TOT OTHER ICC GIVING	TOTAL OCWM	OTHER GIFTS		BASIC SUPP% CURR LOCAL	TOTAL EXPEND	PLEDGES AND OFFERINGS
2012	\$105,095	\$0	\$2,000	\$1,349	\$3,349	\$5,200	\$8,549	1.90	\$113,644	\$88,551
2013	\$101,434	\$0	\$1,500	\$902	\$2,402	\$6,740	\$9,142	1.48	\$110,576	\$87,929
2014	\$100,319	\$0	\$1,500	\$0	\$1,500	\$0	\$1,500	1.50	\$101,819	\$0
2015	\$98,050	\$0	\$1,500	\$0	\$1,500	\$4,995	\$6,495	1.53	\$104,545	\$0
2016	\$101,497	\$0	\$1,500	\$333	\$1,833	\$4,843	\$6,676	1.48	\$108,173	\$90,377
2017	\$101,497	\$0	\$1,500	\$512	\$2,012	\$0		1.48	\$103,509	\$0
2018	\$101,497	\$0	\$1,313	\$0	\$1,313	\$0		1.29	\$102,810	\$0
2019	\$101,497	\$0	\$2,313	\$0	\$2,313	\$0		2.28	\$103,810	\$0
2020	\$103,715	\$2,750	\$2,800	\$0	\$2,800	\$2,100		2.70	\$108,615	\$93,364
2021	\$103,715	\$0	\$2,800	\$625	\$3,425	\$0		2.70	\$107,140	\$93,409
2022	\$103,715	\$0	\$2,800	\$425	\$3,225	\$0	\$3,225	2.70	\$106,940	\$0
% CHANGE		AVG WEEKLY ATTENDANCE	CHR ED FAITH FORM	ADDITIONS		OVALS	EXPENSES		TOTAL PENDITURE	
2017-2022	1.52		-100.00			0.00	2.19	60.29	3.31	
2012-2022	-2.90	-28.85	-100.00	0.00		0.00	-1.31	-3.70	-5.90	




ELEVEN YEAR CHURCH PROFILE BASED ON DATA REPORTED IN UCC YEARBOOKS

Assoc:	832	Schedule: 0	United Church	of Christ			Mukwonago	٧	VI 53149	
YEAR	MEMBERS	AVG WEEKLY ATTENDANCE	CHR ED/ FAITH FORM	CONFIRMATIO	N CO	NFESSION	TRANSFER OR REAFFIRM	DEATHS OR TRANS OUT	OTHER LOSSES	NET MEMBS ADDS-REMOVED
2012	51	34	22		0	2	1	3	0	0
2013	51	34	22		0	0	0	0	0	0
2014	49	35	14		2	2	0	1	5	-2
2015	49	35	14		0	0	0	0	0	0
2016	49	35	14		0	0	0	0	0	0
2017	49	35	14		0	0	0	0	0	0
2018	49	35	14		0	0	0	0	0	0
2019	49	35	14		0	0	0	0	0	0
2020	47	15	4		0	0	1	2	1	-2
2021	45	20	4		0	0	0	1	1	-2
2022	30	15	4		0	0	2	1	16	-15
	CURRENT	CAPITAL	-	TOT OTHER	TOTAL	OTHER		BASIC SUPP%		PLEDGES AND
YEAR	EXPENSES	PAYMENTS			OCWM	GIFTS			. TOTAL EXPEND	OFFERINGS
2012	\$66,562	\$7,548	\$3,000	\$847	\$3,847	\$1,066		4.5		\$49,689
2013	\$66,562	\$0	\$0	\$0	\$0	\$0		0.00		
2014	\$55,090	\$6,394	\$6,000	\$7,442	\$13,442	\$2,248		10.89		\$51,791
2015	\$55,090	\$0	\$0	\$0	\$0	\$0		0.00		\$0
2016	\$55,090	\$0 ©0	\$6,000	\$4,787	\$10,787	\$0		10.89		\$0
2017	\$55,090	\$0 \$0	\$3,000	\$2,748	\$5,748	\$0 \$0		5.45		\$0 ©
2018	\$55,090 \$55,090	\$0 ©	\$3,000	\$2,026	\$5,026	\$0		5.45		\$0 \$0
2019 2020	\$55,090	\$0 \$4,800	\$3,000 \$0	\$1,438 \$1,600	\$4,438	\$0 ¢1 014		5.45 0.00		\$0 \$59.363
2020 2021	\$22,213 \$40,582	\$4,800 \$0	\$0 \$700	\$1,692 \$3,959	\$1,692 \$4,659	\$1,014 \$0		1.72		\$58,363 \$48,900
2021	\$40,582 \$50,467	\$0 \$0	\$700 \$700	\$3,959 \$1,286	\$4,039 \$1,986	ەن \$649		1.72		
2022	\$50,407	ΦΟ	\$700	φ1,200	φ1,900	404 9	φ2,035	1.58	φ 55,10 2	\$40,90 <i>1</i>
% CHANGE	E MEMBERS	AVG WEEKLY ATTENDANCE	CHR ED FAITH FORM		REM	TOTAL OVALS	CURR LOCAL EXPENSES	TOTAL OCWM EX	TOTAL PENDITURE	
2017-2022	-38.78	-57.14	-71.43	3 0.00		0.00	-8.39	-65.45	-12.72	
2012-2022	-41.18	-55.88	-81.82	2 -33.33		466.67	-24.18	-48.38	-32.80	

ELEVEN YEAR CHURCH PROFILE BASED ON DATA REPORTED IN UCC YEARBOOKS



Assoc:	824	Schedule: 0	Congregational	UCC			Neenah	V	/I 54956	
YEAR	MEMBERS	AVG WEEKLY ATTENDANCE	CHR ED/ FAITH FORM	CONFIRMATIO	N COI	NFESSION	TRANSFER OR REAFFIRM	DEATHS OR TRANS OUT	OTHER LOSSES	NET MEMBS ADDS-REMOVED
2012	260	88	43		8	0	9	10	3	4
2013	254	89	41		0	5	1	7	5	-6
2014	258	80	45		5	0	3	4	0	4
2015	249	80	50		0	4	1	9	5	-9
2016	218	78	34		5	0	11	46	0	-30
2017	218	66	34		1	0	8	9	0	0
2018	218	70	43		0	0	5	2	3	0
2019	218	70	43		0	0	0	0	0	0
2020	208	70	58		0	0	0	11	0	-11
2021	208	70	58		6	7	0	13	0	0
2022	208	54	67		0	3	0	3	0	0
YEAR	CURRENT EXPENSES	CAPITAL PAYMENTS	-	TOT OTHER ICC GIVING	TOTAL OCWM	OTHER GIFTS		BASIC SUPP% CURR LOCAL	TOTAL EXPEND	PLEDGES AND OFFERINGS
2012	\$248,370	\$0	\$18,223	\$3,067	\$21,290	\$12,447		7.34		\$236,384
2013	\$230,152	\$0	\$21,442	\$5,522	\$26,964	\$8,182		9.32	\$265,298	\$211,271
2014	\$224,138	\$0	\$16,500	\$5,263	\$21,763	\$4,010	\$25,773	7.36	\$249,911	\$223,750
2015	\$195,630	\$33,737	\$15,190	\$3,520	\$18,710	\$83,790	\$102,500	7.76	\$331,867	\$264,362
2016	\$190,004	\$0	\$15,353	\$5,441	\$20,794	\$11,664	\$32,458	8.08	\$222,462	\$180,995
2017	\$173,226	\$0	\$14,143	\$26,047	\$40,190	\$7,079	\$47,269	8.16	\$220,495	\$178,507
2018	\$184,300	\$0	\$15,900	\$9,579	\$25,479	\$6,899	\$32,378	8.63	\$216,678	\$193,114
2019	\$184,300	\$0	\$15,196	\$5,636	\$20,832	\$0	\$20,832	8.25	\$205,132	\$0
2020	\$215,279	\$59,046	\$15,361	\$21,275	\$36,636	\$35,132	\$71,768	7.14	\$287,047	\$211,372
2021	\$215,859	\$21,153	\$17,022	\$21,747	\$38,769	\$30,776		7.89		\$210,950
2022	\$234,604	\$0	\$16,075	\$3,807	\$19,882	\$39,051	\$58,933	6.85	\$293,537	\$197,388
% CHANGE		AVG WEEKLY ATTENDANCE	CHR ED FAITH FORM	ADDITIONS		OVALS	CURR LOCAL EXPENSES		TOTAL PENDITURE	
2017-2022	-4.59		97.06			-66.67	35.43	-50.53	33.13	
2012-2022	-20.00	-38.64	55.81	1 -82.35		-76.92	-5.54	-6.61	4.05	





Church#: 862010

Assoc:	824	Schedule: 0	Immanuel UC	0			Neenah	١	VI 54956	
YEAR	MEMBERS	AVG WEEKLY ATTENDANCE	CHR ED/ FAITH FORM	CONFIRMATION	N CO	NFESSION	TRANSFER OR REAFFIRM	DEATHS OR TRANS OUT	OTHER LOSSES	NET MEMBS ADDS-REMOVED
2012	112	41	10	(0	0	20	1	0	19
2013	112	36	10	(0	3	1	4	0	0
2014	103	35	12	(0	2	0	2	9	-9
2015	89	33	6	(0	0	2	13	3	-14
2016	83	31	10	(0	0	0	6	0	-6
2017	81	28	16	(0	0	0	1	0	-1
2018	82	26	14		4	0	1	4	0	1
2019	80	26	11		1	0	0	3	0	-2
2020	83	18	7	(0	3	1	1	0	3
2021	82	17	12	(0	0	0	1	0	-1
2022	77	20	4	(0	0	0	5	0	-5
YEAR	CURRENT EXPENSES	CAPITAL PAYMENTS	-	TOT OTHER UCC GIVING	TOTAL OCWM	OTHER GIFTS		BASIC SUPP%	, TOTAL EXPEND	PLEDGES AND OFFERINGS
2012	\$92,156	\$0	\$2,520	\$1,838	\$4,358	\$0		2.73		\$0
2013	\$145,987	\$12,000	\$1,500	\$2,509	\$4,009	\$0		1.03		\$58,205
2014	\$162,177	\$0	\$1,620	\$2,364	\$3,984	\$0		1.00		\$59,187
2015	\$144,995	\$0	\$1,680	\$1,812	\$3,492	\$1,500	\$4,992	1.16	\$149,987	\$48,994
2016	\$95,019	\$0	\$1,680	\$1,003	\$2,683	\$0	\$2,683	1.77	\$97,702	\$50,816
2017	\$100,482	\$0	\$1,800	\$2,120	\$3,920	\$0	\$3,920	1.79	\$104,402	\$45,168
2018	\$113,429	\$0	\$1,800	\$3,175	\$4,975	\$13,464	\$18,439	1.59	9 \$131,868	\$42,195
2019	\$69,954	\$0	\$2,004	\$425	\$2,429	\$2,398	\$4,827	2.86	\$74,781	\$56,211
2020	\$41,907	\$0	\$2,040	\$320	\$2,360	\$2,239	9 \$4,599	4.87	\$46,506	\$47,217
2021	\$77,621	\$0	\$1,870	\$2,210	\$4,080	\$0	\$4,080	2.47	\$81,701	\$53,225
2022	\$79,710	\$0	\$2,040	\$2,718	\$4,758	\$0) \$4,758	2.56	\$84,468	\$57,300
% CHANGE	MEMBERS	AVG WEEKLY ATTENDANCE	CHR EE FAITH FORI		REM	TOTAL IOVALS	CURR LOCAL EXPENSES	TOTAL OCWM EX	TOTAL PENDITURE	
2017-2022	-4.94	-28.57	-75.0	0.00		400.00	-20.67	21.38	-19.09	
2012-2022	-31.25	-51.22	-60.0	-100.00		400.00	-13.51	9.18	-12.48	

ELEVEN YEAR CHURCH PROFILE BASED ON DATA REPORTED IN UCC YEARBOOKS



Assoc:	828	Schedule: 0	United Church	of Christ			Neillsville	V	/I 54456	
YEAR	MEMBERS	AVG WEEKLY ATTENDANCE	CHR ED/ FAITH FORM	CONFIRMATIO	N COI	NFESSION	TRANSFER OR REAFFIRM	DEATHS OR TRANS OUT	OTHER LOSSES	NET MEMBS ADDS-REMOVED
2012	275	115	44		0	4	2	7	8	-9
2013	265	107	68		4	0	11	11	14	-10
2014	276	110	67		4	0	19	6	6	11
2015	257	108	88		2	0	1	14	8	-19
2016	260	92	54	1	11	2	4	6	8	3
2017	248	81	61		1	3	0	8	8	-12
2018	242	74	59		6	0	3	6	9	-6
2019	235	69	57		6	0	8	6	15	-7
2020	233	46	42		7	0	2	9	2	-2
2021	231	35	18		0	3	1	6	0	-2
2022	227	46	27		3	0	0	7	2	-6
YEAR	CURRENT EXPENSES	CAPITAL PAYMENTS	-	TOT OTHER JCC GIVING	TOTAL OCWM	OTHER GIFTS		BASIC SUPP% CURR LOCAL	TOTAL EXPEND	PLEDGES AND OFFERINGS
2012	\$149,442	\$97,187	\$13,192	\$3,955	\$17,147	\$5,463	\$22,610	8.83	\$269,239	\$162,425
2013	\$160,005	\$14,263	\$13,192	\$7,114	\$20,306	\$5,636	\$25,942	8.24	\$200,210	\$155,444
2014	\$164,878	\$32,784	\$13,192	\$2,728	\$15,920	\$9,054	\$24,974	8.00	\$222,636	\$169,551
2015	\$171,757	\$4,130	\$13,500	\$2,401	\$15,901	\$6,982	\$22,883	7.86	\$198,770	\$169,905
2016	\$165,022	\$7,243	\$13,500	\$16,651	\$30,151	\$4,594	\$34,745	8.18	\$207,010	\$168,979
2017	\$168,424	\$450	\$13,750	\$7,348	\$21,098	\$15,267	\$36,365	8.16	\$204,789	\$169,521
2018	\$177,849	\$11,908	\$14,025	\$6,888	\$20,913	\$8,911		7.89		\$170,057
2019	\$167,894	\$20,649	\$13,750	\$7,765	\$21,515	\$8,971		8.19		\$160,415
2020	\$152,420	\$19,302	\$14,200	\$2,780	\$16,980	\$0		9.32		\$158,503
2021	\$143,563	\$1,408	\$14,300	\$931	\$15,231	\$18,876		9.96		\$151,318
2022	\$143,563	\$5,307	\$14,300	\$4,012	\$18,312	\$22,126	\$40,438	9.96	\$184,001	\$144,874
% CHANGE		AVG WEEKLY ATTENDANCE	CHR ED FAITH FORM	ADDITIONS	REM	OVALS	CURR LOCAL EXPENSES		TOTAL PENDITURE	
2017-2022	-8.47	-43.21	-55.74			-43.75	-14.76	-13.21	-10.15	
2012-2022	-17.45	-60.00	-38.64	4 -50.00		-40.00	-3.93	6.79	-31.66	

ELEVEN YEAR CHURCH PROFILE BASED ON DATA REPORTED IN UCC YEARBOOKS



Assoc:	828	Schedule: 0	Nekoosa Unite	d Church of Christ,	, Inc.		Nekoosa	W	'I 54457	
YEAR	MEMBERS	AVG WEEKLY ATTENDANCE	CHR ED/ FAITH FORM	CONFIRMATION	N CON	IFESSION	TRANSFER OR REAFFIRM	DEATHS OR TRANS OUT	OTHER LOSSES	NET MEMBS ADDS-REMOVED
2012	233	86	50		0	0	0	8	0	-8
2013	233	93	33		4	2	0	6	0	0
2014	234	98	39		0	0	7	6	0	1
2015	227	99	36	:	2	0	7	3	13	-7
2016	229	93	28	:	2	0	7	7	0	2
2017	232	98	29	:	2	0	0	6	0	-4
2018	230	84	11		4	0	3	7	2	-2
2019	233	88	21		0	0	6	3	0	3
2020	228	66	20		0	0	2	7	0	-5
2021	183	53	10		0	0	1	8	38	-45
2022	174	59	7		0	0	0	0	9	-9
YEAR	CURRENT EXPENSES	CAPITAL PAYMENTS	-	TOT OTHER JCC GIVING	TOTAL OCWM	OTHER GIFTS		BASIC SUPP% CURR LOCAL	TOTAL EXPEND	PLEDGES AND OFFERINGS
2012	\$124,400	\$0	\$11,251	\$1,937	\$13,188	\$6,100	\$19,288	9.04	\$143,688	\$100,956
2013	\$105,509	\$0	\$11,446	\$1,936	\$13,382	\$5,407	\$18,789	10.85	\$124,298	\$104,129
2014	\$109,413	\$0	\$11,498	\$3,813	\$15,311	\$0	\$15,311	10.51	\$124,724	\$111,528
2015	\$114,565	\$0	\$11,748	\$8,117	\$19,865	\$2,515	\$22,380	10.25	\$136,945	\$117,634
2016	\$113,166	\$0	\$12,256	\$13,508	\$25,764	\$837	\$26,601	10.83	\$139,767	\$120,462
2017	\$154,378	\$0	\$12,495	\$3,450	\$15,945	\$1,110	\$17,055	8.09	\$171,433	\$115,145
2018	\$126,878	\$0	\$12,495	\$2,466	\$14,961	\$0		9.85	\$141,839	\$111,497
2019	\$126,807	\$0	\$12,495		\$14,029	\$212		9.85	\$141,048	\$113,529
2020	\$128,552	\$0	\$12,707	. ,	\$15,448	\$458	. ,	9.88	\$144,458	\$147,599
2021	\$128,552	\$0	\$12,843		\$14,201	\$0		9.99	\$142,753	\$0
2022	\$108,753	\$0	\$12,500	\$5,551	\$18,051	\$0	\$18,051	11.49	\$126,804	\$111,825
% CHANGE		AVG WEEKLY ATTENDANCE	CHR ED FAITH FORM	ADDITIONS		OVALS	CURR LOCAL EXPENSES		TOTAL PENDITURE	
2017-2022	-25.00	-39.80	-75.8			50.00	-29.55	13.21	-26.03	
2012-2022	-25.32	-31.40	-86.0	0 0.00		12.50	-12.58	36.87	-11.75	





Church#: 862050

Assoc:	836	Schedule: 0	Swiss United C	hurch of Christ			New Glarus	V	/I 53574	
YEAR	MEMBERS	AVG WEEKLY ATTENDANCE	CHR ED/ FAITH FORM	CONFIRMATIO	N CO	NFESSION	TRANSFER OR REAFFIRM	DEATHS OR TRANS OUT	OTHER LOSSES	NET MEMBS ADDS-REMOVED
2012	320	149	40		9	10	0	14	170	-165
2013	315	139	30	1	0	3	0	7	11	-5
2014	307	150	30		7	0	0	15	0	-8
2015	303	141	28		6	0	0	10	0	-4
2016	302	124	34		7	0	7	15	0	-1
2017	303	146	28		7	2	1	9	0	1
2018	308	138	28		7	6	0	8	0	5
2019	302	138	22		3	3	2	14	0	-6
2020	302	140	92	1	3	0	4	17	0	0
2021	295	56	82		6	0	0	11	2	-7
2022	303	110	20		7	0	8	7	0	8
YEAR	CURRENT EXPENSES	CAPITAL PAYMENTS		TOT OTHER ICC GIVING	TOTAL OCWM	OTHER GIFTS		BASIC SUPP% CURR LOCAL	TOTAL EXPEND	PLEDGES AND OFFERINGS
2012	\$225,761	\$6,212	\$14,976	\$1,346	\$16,322	\$24,128	\$40,450	6.63	\$272,423	\$224,114
2013	\$283,257	\$2,754	\$16,188	\$2,242	\$18,430	\$43,849	\$62,279	5.71	\$348,290	\$255,501
2014	\$260,798	\$6,580	\$15,123	\$2,403	\$17,526	\$48,215	\$65,741	5.80	\$333,119	\$259,742
2015	\$247,445	\$11,280	\$16,419	\$1,808	\$18,227	\$50,334	\$68,561	6.64	\$327,286	\$250,555
2016	\$279,686	\$4,700	\$17,796	\$3,516	\$21,312	\$78,385	\$99,697	6.36	\$384,083	\$266,242
2017	\$291,325	\$0	\$18,390	\$2,610	\$21,000	\$56,845		6.31	\$369,170	\$279,359
2018	\$288,077	\$0	\$15,995	\$1,805	\$17,800	\$25,360		5.55		\$251,297
2019	\$302,840	\$0	\$14,027	\$35	\$14,062	\$39,043		4.63	. ,	\$315,035
2020	\$287,164	\$0	\$10,884	\$1,094	\$11,978	\$32,202		3.79	. ,	\$282,295
2021	\$265,487	\$0	\$10,148	\$16,779	\$26,927	\$27,554		3.82		\$336,385
2022	\$241,885	\$0	\$11,183	\$14,140	\$25,323	\$23,820	\$49,143	4.62	\$291,028	\$313,750
% CHANGE	E MEMBERS	AVG WEEKLY ATTENDANCE	CHR ED FAITH FORM	ADDITIONS	REM	OVALS	CURR LOCAL EXPENSES		TOTAL PENDITURE	
2017-2022	0.00	-24.66	-28.57			-22.22	-16.97	20.59	-21.17	
2012-2022	-5.31	-26.17	-50.00	-21.05		-96.20	7.14	55.15	6.83	



ELEVEN YEAR CHURCH PROFILE BASED ON DATA REPORTED IN UCC YEARBOOKS

Church#: 862060

Assoc:	824	Schedule: 0	Saint John Ur	nited Church of Chris	st		New Holstein	V	/I 53061	
YEAR	MEMBERS	AVG WEEKLY ATTENDANCE	CHR ED/ FAITH FORM	CONFIRMATION		NFESSION	TRANSFER OR REAFFIRM	DEATHS OR TRANS OUT	OTHER LOSSES	NET MEMBS ADDS-REMOVED
2012	272	105	49	:	3	0	14	5	85	-73
2013	267	105	49	(C	0	3	7	1	-5
2014	277	105	49	(6	7	4	7	0	10
2015	281	105	49	9	9	4	3	10	2	4
2016	214	68	49	(C	0	0	9	58	-67
2017	213	64	40	4	4	0	0	5	0	-1
2018	210	65	40	(6	0	0	6	3	-3
2019	207	64	24	4	4	0	3	10	0	-3
2020	201	14	9	;	3	0	0	9	0	-6
2021	204	27	10	:	2	0	3	2	0	3
2022	202	38	13		1	0	0	3	0	-2
		0451741	5 4 6 1 6			071150				
YEAR	CURRENT EXPENSES	CAPITAL PAYMENTS	BASIC SUPPORT	TOT OTHER UCC GIVING	TOTAL OCWM	OTHER GIFTS	WIDER MISSION	BASIC SUPP%	TOTAL EXPEND	PLEDGES AND OFFERINGS
2012	\$149,276	\$0	\$2,514	\$1,065	\$3,579	\$0	\$3,579	1.68		\$95,429
2013	\$125,983	\$0	\$3,000	\$1,036	\$4,036	\$0	\$4,036	2.38		\$97,530
2014	\$145,340	\$0	\$2,000	\$973	\$2,973	\$0	\$2,973	1.38		\$99,610
2015	\$139,559	\$0	\$2,000	\$3,623	\$5,623	\$0	\$5,623	1.43		\$98,495
2016	\$170,592	\$0	\$2,770	\$3,591	\$6,361	\$0	\$6,361	1.62	\$176,953	\$90,156
2017	\$99,997	\$0	\$2,500	\$5,589	\$8,089	\$0	\$8,089	2.50	\$108,086	\$82,239
2018	\$88,839	\$0	\$2,500	\$5,086	\$7,586	\$0	\$7,586	2.81	\$96,425	\$81,838
2019	\$88,721	\$0	\$2,500	\$245	\$2,745	\$0	\$2,745	2.82	\$91,466	\$75,598
2020	\$81,682	\$0	\$2,500	\$0	\$2,500	\$0	\$2,500	3.06	\$84,182	\$65,553
2021	\$82,490	\$0	\$2,500	\$345	\$2,845	\$400	\$3,245	3.03	\$85,735	\$59,183
2022	\$90,406	\$0	\$2,500	\$880	\$3,380	\$0	\$3,380	2.77	\$93,786	\$62,844
% CHANGE	MEMBERS	AVG WEEKLY ATTENDANCE	CHR E FAITH FOR			TOTAL (OVALS	CURR LOCAL EXPENSES	TOTAL OCWM EX	TOTAL PENDITURE	
2017-2022	-5.16	-40.63	-67.	50 -75.00		-40.00	-9.59	-58.21	-13.23	
2012-2022	-25.74	-63.81	-73.4	47 -94.12		-96.67	-39.44	-5.56	-38.64	





Church#: 862070

Assoc:	824	Schedule: 0	First Congrega	ational UCC			New London	W	/I 54961	
YEAR	MEMBERS	AVG WEEKLY ATTENDANCE	CHR ED/ FAITH FORM	CONFIRMATIO	N CO	NFESSION	TRANSFER OR REAFFIRM	DEATHS OR TRANS OUT	OTHER LOSSES	NET MEMBS ADDS-REMOVED
2012	337	180	74		7	4	1	6	33	-27
2013	368	184	87	1	10	32	0	11	0	31
2014	377	185	90		7	0	12	8	2	9
2015	390	178	92		9	0	11	5	2	13
2016	406	176	91		8	17	2	9	2	16
2017	434	178	85	1	13	25	0	6	4	28
2018	450	165	60		9	24	0	17	0	16
2019	460	140	45	1	17	5	0	12	0	10
2020	435	136	45		0	0	0	25	0	-25
2021	411	45	6		0	0	0	5	19	-24
2022	248	63	10		0	0	4	7	160	-163
	CURRENT	CAPITAL	-	TOT OTHER	TOTAL	OTHER		BASIC SUPP%		PLEDGES AND
YEAR	EXPENSES	PAYMENTS			OCWM	GIFTS	MISSION		TOTAL EXPEND	OFFERINGS
2012	\$198,094	\$7,341	\$21,100	\$5,644	\$26,744	\$3,851	\$30,595	10.65		\$255,449
2013	\$228,784	\$9,758	\$22,000	\$4,181	\$26,181	\$4,062		9.62		\$219,024
2014	\$198,855	\$16,946	\$28,986	\$43,744	\$72,730	\$7,733		14.58	\$296,264	\$211,308
2015	\$203,406	\$12,825	\$19,787	\$27,623	\$47,410	\$0		9.73		\$202,597
2016	\$13,324	\$528	\$20,186	\$78,411	\$98,597	\$6,865		151.50		\$206,885
2017	\$213,528	\$430	\$19,017 \$10,507	\$12,144	\$31,161	\$0 \$0		8.91	\$244,689	\$230,164
2018	\$209,247	\$0 \$0	\$19,527	\$12,577	\$32,104	\$0 \$2,072		9.33		\$189,508
2019	\$224,303	\$0 \$0	\$16,722	\$20,017 \$17,015	\$36,739	\$3,973		7.46	\$265,015	\$236,993
2020 2021	\$181,988 \$144,658	\$0 \$0	\$14,688 \$27,126	\$17,015 \$9,759	\$31,703	\$1,558 \$0	\$33,261 \$35,884	8.07 18.75	\$215,249	\$178,586 \$129,776
2021	\$144,038	\$0 \$0	\$27,120	\$8,758 \$7,147	\$35,884 \$10,652	\$0 \$0		3.01	\$180,542 \$126,915	\$129,770
2022	\$110,203		\$3,505	Φ 7,147	φ10,052		\$10,052	3.01	\$120,915	\$123,901
% CHANGE	MEMBERS	AVG WEEKLY ATTENDANCE	CHR EI FAITH FOR		REM	TOTAL (IOVALS	CURR LOCAL EXPENSES	TOTAL OCWM EX	TOTAL PENDITURE	
2017-2022	-42.86	-64.61	-88.2	-89.47		1570.00	-45.55	-65.82	-48.13	
2012-2022	-26.41	-65.00	-86.4	-66.67		328.21	-41.31	-60.17	-46.23	





Church#: 862075

Assoc:	828	Schedule: 0	Saint John's U	сс			Prescott	V	/I 54021	
YEAR	MEMBERS	AVG WEEKLY ATTENDANCE	CHR ED/ FAITH FORM	CONFIRMATION	I CONI	FESSION	TRANSFER OR REAFFIRM	DEATHS OR TRANS OUT	OTHER LOSSES	NET MEMBS ADDS-REMOVED
2012	127	40	20	()	0	0	0	0	0
2013	127	40	20	()	0	0	0	0	0
2014	127	40	20	()	0	0	0	0	0
2015	127	40	20	()	0	0	0	0	0
2016	127	40	20	()	0	0	0	0	0
2017	127	40	20	()	0	0	0	0	0
2018	127	40	20	()	0	0	0	0	0
2019	127	40	20	()	0	0	0	0	0
2020	127	20	20		2	0	0	2	0	0
2021	90	17	0	()	0	0	0	37	-37
2022	93	20	10	2	ļ	0	0	1	0	3
YEAR	CURRENT EXPENSES	CAPITAL PAYMENTS			TOTAL OCWM	OTHER GIFTS		BASIC SUPP%	TOTAL EXPEND	PLEDGES AND OFFERINGS
2012	\$68,422	\$0	\$3,375	\$545	\$3,920	\$0		4.93		\$0
2012	\$68,422	\$0 \$0	\$4,102	\$495	\$4,597	\$0		6.00		\$0
2014	\$68,422	\$0	\$3,409	\$786	\$4,195	\$0		4.98		\$0
2015	\$68,422	\$0	\$2,170	\$425	\$2,595	\$0		3.17		\$0
2016	\$68,422	\$0	\$3,245	\$1,567	\$4,812	\$0		4.74	\$73,234	\$0
2017	\$68,422	\$0	\$3,435	\$663	\$4,098	\$0	\$4,098	5.02	\$72,520	\$0
2018	\$68,422	\$0	\$4,671	\$0	\$4,671	\$0	\$4,671	6.83	\$73,093	\$0
2019	\$68,422	\$0	\$0	\$0	\$0	\$0) \$0	0.00	\$68,422	\$0
2020	\$61,503	\$0	\$3,286	\$1,174	\$4,460	\$0	\$4,460	5.34	\$65,963	\$51,731
2021	\$61,503	\$0	\$0	\$26	\$26	\$0) \$26	0.00	\$61,529	\$0
2022	\$61,503	\$0	\$715	\$0	\$715	\$0) \$715	1.16	\$62,218	\$0
% CHANGE	E MEMBERS	AVG WEEKLY ATTENDANCE	CHR ED FAITH FORM		T REMO		CURR LOCAL EXPENSES	TOTAL OCWM EX	TOTAL PENDITURE	
2017-2022	-26.77	-50.00	-50.0	0.00		0.00	-10.11	-82.55	-14.21	
2012-2022	-26.77	-50.00	-50.0	0 0.00		0.00	-10.11	-81.76	-13.99	



CHURCH O

ELEVEN YEAR CHURCH PROFILE BASED ON DATA REPORTED IN UCC YEARBOOKS

Assoc:	832	Schedule: 0	First Congrega	ational UCC			Oconomowoo	ж W	/I 53066	
YEAR	MEMBERS	AVG WEEKLY ATTENDANCE	CHR ED/ FAITH FORM	CONFIRMATIO	N COI	NFESSION	TRANSFER OR REAFFIRM	DEATHS OR TRANS OUT	OTHER LOSSES	NET MEMBS ADDS-REMOVED
2012	557	190	268		8	0	17	10	12	3
2013	507	180	217		7	0	10	13	54	-50
2014	448	150	220		0	0	5	9	55	-59
2015	460	168	201	1	5	0	15	6	12	12
2016	473	161	175	1	0	0	14	8	3	13
2017	437	150	170		7	0	14	10	47	-36
2018	426	141	248	1	1	0	7	12	17	-11
2019	407	140	199	1	3	31	0	9	54	-19
2020	407	54	81		2	0	8	10	0	0
2021	401	58	77		5	0	9	5	15	-6
2022	398	128	66		4	1	5	8	3	-1
YEAR	CURRENT EXPENSES	CAPITAL PAYMENTS	-	TOT OTHER UCC GIVING	TOTAL OCWM	OTHER GIFTS		BASIC SUPP%	TOTAL EXPEND	PLEDGES AND OFFERINGS
2012	\$457,456	\$258,661	\$15,000	\$16,621	\$31,621	\$10,946		3.28	\$758,684	\$379,027
2013	\$476,058	\$116,424	\$3,000	\$13,737	\$16,737	\$6,027		0.63	\$615,246	\$462,524
2014	\$399,925	\$55,077	\$18,000	\$42,104	\$60,104	\$11,810		4.50	\$526,916	\$351,109
2015	\$406,124	\$113,232	\$15,000	\$45,549	\$60,549	\$12,269		3.69	\$592,174	\$308,374
2016	\$431,928	\$34,775	\$15,000	\$15,021	\$30,021	\$22,262	\$52,283	3.47	\$518,986	\$320,281
2017	\$424,443	\$101,162	\$15,000	\$20,850	\$35,850	\$14,902	\$50,752	3.53	\$475,195	\$340,395
2018	\$290,545	\$0	\$15,000	\$12,253	\$27,253	\$9,990	\$37,243	5.16	\$327,788	\$357,953
2019	\$439,895	\$81,141	\$14,000	\$20,247	\$34,247	\$3,337	\$37,584	3.18	\$477,479	\$272,819
2020	\$422,000	\$0	\$14,000	\$38,200	\$52,200	\$850	\$53,050	3.32	\$475,050	\$325,000
2021	\$454,624	\$10,000	\$12,000	\$8,969	\$20,969	\$0	\$20,969	2.64	\$475,593	\$314,990
2022	\$382,000	\$0	\$12,000	\$16,320	\$28,320	\$0	\$28,320	3.14	\$410,320	\$320,000
% CHANGE			CHR EI FAITH FORI	M ADDITIONS	REM	OVALS	CURR LOCAL EXPENSES		TOTAL PENDITURE	
2017-2022	-8.92		-61.1			-80.70	-10.00	-21.00	-13.65	
2012-2022	-28.55	-32.63	-75.3	-60.00		-50.00	-16.49	-10.44	-45.92	



ELEVEN YEAR CHURCH PROFILE BASED ON DATA REPORTED IN UCC YEARBOOKS

Church#: 862110

Assoc:	824	Schedule: 0	Bethany UCC)			Oshkosh	W	/I 54903	
YEAR	MEMBERS	AVG WEEKLY ATTENDANCE	CHR ED/ FAITH FORM	CONFIRMATION		SION	TRANSFER OR REAFFIRM	DEATHS OR TRANS OUT	OTHER LOSSES	NET MEMBS ADDS-REMOVED
2012	115	28	19		1	0	0	0	6	-5
2013	112	30	15	()	0	0	3	0	-3
2014	114	32	12	:	5	0	0	0	3	2
2015	112	28	14	()	0	1	3	0	-2
2016	112	35	13	()	0	1	1	0	0
2017	113	40	13	;	3	0	1	2	1	1
2018	55	35	0	()	0	0	2	0	-2
2019	59	30	0	()	0	9	5	0	4
2020	57	25	0	()	0	0	2	0	-2
2021	53	25	0	()	0	0	4	0	-4
2022	50	25	0	()	0	0	3	0	-3
YEAR	CURRENT EXPENSES	CAPITAL PAYMENTS	BASIC SUPPORT	TOT OTHER UCC GIVING		OTHER GIFTS		BASIC SUPP% CURR LOCAL	TOTAL EXPEND	PLEDGES AND OFFERINGS
2012	\$90,785	\$0	\$2,600	\$50	\$2,650	\$0	\$2,650	2.86	\$93,435	\$72,800
2013	\$92,218	\$0	\$1,867	\$371	\$2,238	\$0	\$2,238	2.02	\$94,456	\$64,785
2014	\$83,912	\$0	\$2,333	\$184	\$2,517	\$0	\$2,517	2.78	\$86,429	\$66,058
2015	\$73,326	\$0	\$2,000	\$704	\$2,704	\$300	\$3,004	2.73	\$76,330	\$56,980
2016	\$72,402	\$0	\$3,014	\$1,609	\$4,623	\$1,108	\$\$,731	4.16	\$78,133	\$63,217
0017	\$70.404	*^	#0 400	#4 040	\$7.005	#00	#0.040	4.05	#04 074	\$ 04,000

YEAR	EXPENSES	PAYMENTS	SUPPORT	UCC GIVING	OCWM	GIFTS	MISSION	CURR LOCAL	TOTAL EXPEND	OFFERINGS
2012	\$90,785	\$0	\$2,600	\$50	\$2,650	\$0	\$2,650	2.86	\$93,435	\$72,800
2013	\$92,218	\$0	\$1,867	\$371	\$2,238	\$0	\$2,238	2.02	\$94,456	\$64,785
2014	\$83,912	\$0	\$2,333	\$184	\$2,517	\$0	\$2,517	2.78	\$86,429	\$66,058
2015	\$73,326	\$0	\$2,000	\$704	\$2,704	\$300	\$3,004	2.73	\$76,330	\$56,980
2016	\$72,402	\$0	\$3,014	\$1,609	\$4,623	\$1,108	\$5,731	4.16	\$78,133	\$63,217
2017	\$73,164	\$0	\$3,182	\$4,643	\$7,825	\$385	\$8,210	4.35	\$81,374	\$61,886
2018	\$73,164	\$0	\$2,677	\$1,655	\$4,332	\$0	\$4,332	3.66	\$77,496	\$0
2019	\$70,801	\$0	\$2,765	\$1,821	\$4,586	\$0	\$4,586	3.91	\$75,387	\$58,502
2020	\$67,459	\$0	\$4,047	\$1,512	\$5,559	\$0	\$5,559	6.00	\$73,018	\$71,707
2021	\$66,554	\$0	\$2,869	\$6,040	\$8,909	\$0	\$8,909	4.31	\$75,463	\$53,945
2022	\$67,285	\$0	\$1,590	\$355	\$1,945	\$0	\$1,945	2.36	\$69,230	\$55,424
		AVG WEEKLY	CHR E	D/ TOTAL	тс	TAL CU	RR LOCAL	TOTAL	TOTAL	
% CHANGE	MEMBERS	ATTENDANCE	FAITH FOR	M ADDITIONS	REMOV	ALS E	EXPENSES	OCWM EX	PENDITURE	
2017-2022	-55.75	-37.50	-100.	-100.00		0.00	-8.04	-75.14	-14.92	
2012-2022	-56.52	-10.71	-100.	-100.00	-5	50.00	-25.89	-26.60	-25.91	

ELEVEN YEAR CHURCH PROFILE BASED ON DATA REPORTED IN UCC YEARBOOKS



Church#: 862120


Assoc:	824	Schedule: 0	Emmanuel U0	cc			Oshkosh	٧	VI 54902	
YEAR	MEMBERS	AVG WEEKLY ATTENDANCE	CHR ED/ FAITH FORM	CONFIRMATIO	N CO	NFESSION	TRANSFER OR REAFFIRM	DEATHS OR TRANS OUT	OTHER LOSSES	NET MEMBS ADDS-REMOVED
2012	352	135	36		3	0	0	6	0	-3
2013	352	135	36		0	0	0	0	0	0
2014	343	135	36		9	0	0	14	4	-9
2015	343	135	36		0	0	0	0	0	0
2016	346	124	0		4	3	1	5	0	3
2017	347	124	36		5	0	1	5	0	1
2018	347	124	36		0	0	0	0	0	0
2019	345	119	37		3	0	5	10	0	-2
2020	355	119	0		0	0	0	12	0	-12
2021	356	119	0		5	3	2	9	0	1
2022	354	119	0		0	0	2	4	0	-2
YEAR	CURRENT EXPENSES	CAPITAL PAYMENTS	-	TOT OTHER UCC GIVING	TOTAL OCWM	OTHER GIFTS	WIDER MISSION	BASIC SUPP% CURR LOCAL	, . TOTAL EXPEND	PLEDGES AND OFFERINGS
2012	\$220,789	\$0	\$14,500	\$1,354	\$15,854	\$508	\$16,362	6.57		\$193,152
2013	\$220,789	\$0	\$15,000	\$1,103	\$16,103	\$0	\$16,103	6.79	\$236,892	
2014	\$220,789	\$0	\$15,500	\$575	\$16,075	\$0	\$16,075	7.02	\$236,864	\$0
2015	\$220,789	\$0	\$16,000	\$2,054	\$18,054	\$0	\$18,054	7.25	\$238,843	\$0
2016	\$220,789	\$0	\$16,500	\$13,213	\$29,713	\$0	\$29,713	7.47	\$250,502	\$0
2017	\$220,789	\$0	\$17,000	\$648	\$17,648	\$0	\$17,648	7.70	\$238,437	\$197,350
2018	\$220,789	\$0	\$17,500	\$427	\$17,927	\$0	\$17,927	7.93	\$\$238,716	\$0
2019	\$220,789	\$0	\$17,500	\$231	\$17,731	\$0	\$17,731	7.93	\$238,520	\$0
2020	\$223,928	\$0	\$18,000	\$1,927	\$19,927	\$6,365	\$26,292	8.04	\$250,220	\$199,154
2021	\$233,786	\$0	\$19,500	\$2,225	\$21,725	\$0	\$21,725	8.34	\$255,511	\$201,380
2022	\$244,613	\$0	\$16,500	\$11,683	\$28,183	\$0	\$28,183	6.75	\$272,796	\$212,877
% CHANGE	MEMBERS	AVG WEEKLY ATTENDANCE	CHR E FAITH FOR		REM	TOTAL (IOVALS	CURR LOCAL EXPENSES	TOTAL OCWM EX	TOTAL PENDITURE	
2017-2022	2.02	-4.03	-100.0	-66.67		-20.00	10.79	59.70	14.41	
2012-2022	0.57	-11.85	-100.0	-33.33		-33.33	10.79	77.77	15.03	





Church#: 862130

Assoc:	824	Schedule: 0	First Congregational UCC				Oshkosh	V	VI 54901	
YEAR	MEMBERS	AVG WEEKLY ATTENDANCE	CHR ED/ FAITH FORM	CONFIRMATIO	N CO	NFESSION	TRANSFER OR REAFFIRM	DEATHS OR TRANS OUT	OTHER LOSSES	NET MEMBS ADDS-REMOVED
2012	451	150	86		5	0	6	6	4	1
2013	460	155	95	1	0	0	7	8	0	9
2014	482	140	79		0	2	25	2	3	22
2015	437	132	83		7	2	9	4	59	-45
2016	451	132	75		4	3	21	7	7	14
2017	457	131	62		6	5	5	15	0	1
2018	446	118	89		4	0	7	5	17	-11
2019	433	108	56		3	0	9	10	15	-13
2020	383	105	74		5	11	0	9	0	7
2021	380	30	20		0	0	1	4	0	-3
2022	348	70	50		5	0	8	12	33	-32
YEAR	CURRENT EXPENSES	CAPITAL PAYMENTS		TOT OTHER UCC GIVING	TOTAL OCWM	OTHER GIFTS	WIDER MISSION	BASIC SUPP%	TOTAL EXPEND	PLEDGES AND OFFERINGS
2012	\$323,000	\$0	\$20,805	\$1,570	\$22,375	\$26,800		6.44		
2012	\$296,000	\$0 \$0	\$23,740	\$1,683	\$25,423	\$20,000		8.02	. ,	
2014	\$292,350	\$0	\$21,355	\$24,305	\$45,660	\$9,451	\$55,111	7.30	. ,	\$260,200
2015	\$310,081	\$0	\$18,718	\$1,296	\$20,014	\$20,000		6.04		
2016	\$243,795	\$0	\$17,050	\$19,883	\$36,933	\$0		6.99		
2017	\$323,411	\$0	\$16,800	\$4,447	\$21,247	\$13,693	\$34,940	5.19	\$358,351	\$265,477
2018	\$303,821	\$0	\$16,939	\$4,371	\$21,310	\$10,528	\$31,838	5.58	\$335,659	\$263,547
2019	\$313,813	\$0	\$16,418	\$1,077	\$17,495	\$10,820	\$28,315	5.23	\$342,128	\$257,791
2020	\$310,502	\$110,483	\$16,152	\$48,135	\$64,287	\$6,549	\$70,836	5.20	\$381,338	\$253,317
2021	\$337,620	\$0	\$14,688	\$14,688	\$29,376	\$1,948	\$31,324	4.35	\$368,944	\$263,020
2022	\$345,700	\$0	\$15,254	\$3,171	\$18,425	\$0	\$18,425	4.41	\$364,125	\$254,000
% CHANGE	MEMBERS	AVG WEEKLY ATTENDANCE	CHR EI FAITH FOR			TOTAL OVALS	CURR LOCAL EXPENSES	TOTAL OCWM EX	TOTAL PENDITURE	
2017-2022	-23.85	-46.56	-19.3	35 -18.75		200.00	6.89	-13.28	1.61	
2012-2022	-22.84	-53.33	-41.8	36 18.18		350.00	7.03	-17.65	-2.16	





Church#: 862140

Assoc:	824	Schedule: 0	Saint Paul's UC	CC			Oshkosh	V	VI 54904	
YEAR	MEMBERS	AVG WEEKLY ATTENDANCE	CHR ED/ FAITH FORM	CONFIRMATIO	N CO	NFESSION	TRANSFER OR REAFFIRM	DEATHS OR TRANS OUT	OTHER LOSSES	NET MEMBS ADDS-REMOVED
2012	167	69	22		3	0	6	11	11	-13
2013	158	60	19		3	0	0	7	5	-9
2014	157	63	24		3	0	4	4	4	-1
2015	133	60	23		3	0	0	7	20	-24
2016	129	52	25		1	4	0	6	3	-4
2017	120	40	17		2	0	0	7	4	-9
2018	101	32	19		0	0	0	11	8	-19
2019	94	28	5		0	0	0	6	1	-7
2020	88	28	5		0	0	0	5	1	-6
2021	86	22	0		3	0	1	6	0	-2
2022	82	20	0		0	0	0	4	0	-4
	CURRENT	CAPITAL		TOT OTHER	TOTAL	OTHEF		BASIC SUPP%		PLEDGES AND
YEAR	EXPENSES	PAYMENTS		JCC GIVING	OCWM	GIFTS			TOTAL EXPEND	OFFERINGS
2012	\$140,593	\$0	\$14,000	\$1,152	\$15,152	\$900		9.96		
2013	\$136,054	\$0	\$14,500	\$1,152	\$15,652	\$0) \$15,652	10.66		\$103,771
2014	\$120,473	\$0	\$14,499	\$3,674	\$18,173	\$0) \$18,173	12.04	\$138,646	\$102,939
2015	\$113,537	\$0	\$12,358	\$3,339	\$15,697	\$0) \$15,697	10.88	\$\$129,234	\$93,185
2016	\$102,579	\$0	\$14,600	\$6,022	\$20,622	\$0	\$20,622	14.23	\$\$123,201	\$76,312
2017	\$110,920	\$0	\$7,500	\$2,342	\$9,842	\$0	\$9,842	6.76	\$\$120,762	\$72,811
2018	\$77,738	\$0	\$7,501	\$8,712	\$16,213	\$250	\$16,463	9.65	\$94,201	\$61,888
2019	\$106,140	\$0	\$3,021	\$1,967	\$4,988	\$160) \$5,148	2.85	\$111,288	\$64,549
2020	\$74,817	\$0	\$5,000	\$809	\$5,809	\$0	\$5,809	6.68	\$80,626	\$69,958
2021	\$73,837	\$0	\$3,565	\$160	\$3,725	\$0	\$3,725	4.83	\$\$77,562	\$61,257
2022	\$88,009	\$0	\$4,437	\$461	\$4,898	\$0	\$4,898	5.04	\$92,907	\$57,667
% CHANGE	E MEMBERS	AVG WEEKLY ATTENDANCE	CHR ED FAITH FORM		REM	TOTAL IOVALS	CURR LOCAL EXPENSES	TOTAL OCWM EX	TOTAL PENDITURE	
2017-2022	-31.67	-50.00	-100.00	0 -100.00		-63.64	-20.66	-50.23	-23.07	
2012-2022	-50.90	-71.01	-100.00	0 -100.00		-81.82	-37.40	-67.67	-40.69	

ELEVEN YEAR CHURCH PROFILE BASED ON DATA REPORTED IN UCC YEARBOOKS



Church#: 862150

Assoc:	828	Schedule: 0	United Church of Christ (Cong)				Osseo	V	VI 54758	
YEAR	MEMBERS	AVG WEEKLY ATTENDANCE	CHR ED/ FAITH FORM	CONFIRMATIO	N CON	FESSION	TRANSFER OR REAFFIRM	DEATHS OR TRANS OUT	OTHER LOSSES	NET MEMBS ADDS-REMOVED
2012	243	65	35	:	5	0	2	8	0	-1
2013	188	59	35		9	0	8	6	66	-55
2014	190	52	27	:	3	2	0	3	0	2
2015	187	47	26		6	0	0	1	0	5
2016	193	49	25	:	3	0	1	2	0	2
2017	191	36	27		0	0	0	2	0	-2
2018	189	36	27		2	0	0	5	0	-3
2019	184	29	27		0	0	1	6	0	-5
2020	167	13	21	:	3	0	0	20	0	-17
2021	155	14	0	:	3	0	2	5	12	-12
2022	144	28	10	:	2	0	0	9	4	-11
YEAR	CURRENT EXPENSES	CAPITAL PAYMENTS	-	TOT OTHER JCC GIVING	TOTAL OCWM	OTHER GIFTS		BASIC SUPP% CURR LOCAL	TOTAL EXPEND	PLEDGES AND OFFERINGS
2012	\$84,586	\$11,481	\$3,692	\$673	\$4,365	\$346		4.36		\$80,654
2013	\$75,891	\$30,254	\$4,515	\$532	\$5,047	\$262		5.95	\$111,454	\$107,830
2014	\$81,127	\$13,289	\$3,293	\$428	\$3,721	\$397	\$4,118	4.06	\$98,534	\$85,202
2015	\$81,127	\$0	\$3,397	\$1,377	\$4,774	\$0	\$4,774	4.19	\$85,901	\$74,769
2016	\$80,945	\$0	\$3,275	\$1,293	\$4,568	\$171	\$4,739	4.05	\$85,684	\$99,754
2017	\$73,089	\$29,380	\$3,278	\$468	\$3,746	\$233	\$3,979	4.48	\$77,068	\$89,157
2018	\$56,217	\$8,897	\$3,629	\$900	\$4,529	\$274	\$4,803	6.46	\$61,020	\$76,078
2019	\$71,360	\$0	\$3,346	\$495	\$3,841	\$218	\$4,059	4.69	\$75,419	\$59,892
2020	\$78,160	\$0	\$1,476	\$300	\$1,776	\$0		1.89		\$44,997
2021	\$41,000	\$0	\$719	\$545	\$1,264	\$0		1.75		\$0
2022	\$71,000	\$0	\$1,433	\$1,635	\$3,068	\$384	\$3,452	2.02	\$74,452	\$0
% CHANGE	MEMBERS	AVG WEEKLY ATTENDANCE	CHR ED FAITH FORM			TOTAL OVALS	CURR LOCAL EXPENSES	TOTAL OCWM EX	TOTAL PENDITURE	
2017-2022	-24.61	-22.22	-62.9	6 0.00		550.00	-2.86	-18.10	-3.39	
2012-2022	-40.74	-56.92	-71.4	3 -71.43		62.50	-16.06	-29.71	-26.12	

ELEVEN YEAR CHURCH PROFILE BASED ON DATA REPORTED IN UCC YEARBOOKS



Assoc:	828	Schedule: 0	First Congrega	tional UCC			Owen	V	′I 54460	
YEAR	MEMBERS	AVG WEEKLY ATTENDANCE	CHR ED/ FAITH FORM	CONFIRMATIO	N CON	IFESSION	TRANSFER OR REAFFIRM	DEATHS OR TRANS OUT	OTHER LOSSES	NET MEMBS ADDS-REMOVED
2012	41	19	41		0	0	0	0	0	0
2013	29	15	0		0	0	0	0	12	-12
2014	26	14	18		0	0	0	3	0	-3
2015	22	16	18		0	2	0	6	0	-4
2016	22	18	2		0	0	0	0	0	0
2017	22	18	2		0	0	0	0	0	0
2018	19	20	3		0	1	0	4	0	-3
2019	19	20	3		0	0	0	0	0	0
2020	15	14	3		0	0	0	4	0	-4
2021	14	13	0		0	0	0	1	0	-1
2022	12	13	0		1	0	0	3	0	-2
YEAR	CURRENT EXPENSES	CAPITAL PAYMENTS		TOT OTHER JCC GIVING	TOTAL OCWM	OTHER GIFTS		BASIC SUPP%	TOTAL EXPEND	PLEDGES AND OFFERINGS
2012	\$26,255	\$0	\$1,000	\$210	\$1,210	\$162		3.81	\$27,627	\$17,715
2013	\$21,830	\$0	\$1,000	\$483	\$1,483	\$162	. ,	4.58	\$23,475	\$16,556
2014	\$20,964	\$0	\$1,000	\$1,190	\$2,190	\$375		4.77	\$23,529	\$20,425
2015	\$19,986	\$0	\$1,050	\$800	\$1,850	\$345	5 \$2,195	5.25	\$22,181	\$20,064
2016	\$21,152	\$0	\$1,050	\$276	\$1,326	\$106	\$1,432	4.96	\$22,584	\$19,186
2017	\$21,152	\$0	\$1,050	\$565	\$1,615	\$C) \$1,615	4.96	\$22,767	\$0
2018	\$22,721	\$700	\$1,050	\$692	\$1,742	\$339	9 \$2,081	4.62	\$24,802	\$23,471
2019	\$22,721	\$0	\$1,050	\$703	\$1,753	\$C) \$1,753	4.62	\$24,474	\$0
2020	\$28,637	\$0	\$1,050	\$380	\$1,430	\$392	2 \$1,822	3.67	\$30,459	\$20,781
2021	\$19,726	\$0	\$1,103	\$420	\$1,523	\$75	. ,	5.59	\$21,324	\$12,940
2022	\$28,478	\$0	\$600	\$4,066	\$4,666	\$531	\$5,197	2.11	\$33,675	\$11,529
% CHANGE	E MEMBERS	AVG WEEKLY ATTENDANCE	CHR ED FAITH FORM			TOTAL OVALS	CURR LOCAL EXPENSES	TOTAL OCWM EXI	TOTAL PENDITURE	
2017-2022	-45.45		-100.00			0.00	34.64	188.92	47.91	
2012-2022	-70.73	-31.58	-100.00	0 0.00		0.00	8.47	285.62	21.89	





Church#: 862170

Assoc:	836	Schedule: 0	Zwingli UCC			Paoli	WI	53508	
YEAR	MEMBERS	AVG WEEKLY ATTENDANCE	CHR ED/ FAITH FORM	CONFIRMATION	CONFESSION	TRANSFER OR REAFFIRM	DEATHS OR TRANS OUT	OTHER LOSSES	NET MEMBS ADDS-REMOVED
2012	124	78	23	0	0	0	0	0	0
2013	114	76	27	0	0	13	1	22	-10
2014	113	75	24	0	0	3	4	0	-1
2015	107	42	12	0	0	0	2	4	-6
2016	97	67	15	0	0	3	5	8	-10
2017	97	40	22	4	0	0	4	0	0
2018	104	40	22	0	0	9	2	0	7
2019	107	42	19	0	0	0	1	0	-1
2020	89	38	9	4	3	0	4	0	3
2021	88	28	4	0	0	0	1	0	-1
2022	86	22	0	0	0	0	2	0	-2
	CURRENT	CAPITAL	BASIC	TOT OTHER TO	OTAL OTHEI	R WIDER	BASIC SUPP%		PLEDGES AND

	CURRENT	CAPITAL	BASIC	TOT OTHER	TOTAL	OTHER	R WIDER	BASIC SUPP%		PLEDGES AND
YEAR	EXPENSES	PAYMENTS	SUPPORT	UCC GIVING	OCWM	GIFTS	6 MISSION	CURR LOCAL	TOTAL EXPEND	OFFERINGS
2012	\$76,300	\$0	\$5,400	\$240	\$5,640	\$C	\$5,640	7.08	\$81,940	\$0
2013	\$76,300	\$0	\$5,400	\$281	\$5,681	\$C	\$5,681	7.08	\$81,981	\$0
2014	\$88,148	\$0	\$5,400	\$5,575	\$10,975	\$C	\$10,975	6.13	\$99,123	\$72,000
2015	\$93,629	\$0	\$5,400	\$6,093	\$11,493	\$C) \$11,493	5.77	\$105,122	\$72,228
2016	\$9,632	\$0	\$4,000	\$3,169	\$7,169	\$C	\$7,169	41.53	\$16,801	\$67,375
2017	\$72,869	\$0	\$4,000	\$273	\$4,273	\$C	\$4,273	5.49	\$77,142	\$71,697
2018	\$59,500	\$0	\$5,000	\$1,054	\$6,054	\$C	\$6,054	8.40	\$65,554	\$65,400
2019	\$66,162	\$0	\$5,500	\$1,480	\$6,980	\$C	\$6,980	8.31	\$73,142	\$69,447
2020	\$64,163	\$0	\$6,000	\$536	\$6,536	\$C	\$6,536	9.35	\$70,699	\$65,392
2021	\$32,291	\$0	\$6,000	\$895	\$6,895	\$5,226	§ \$12,121	18.58	\$44,412	\$54,826
2022	\$62,682	\$0	\$5,000	\$680	\$5,680	\$700	\$6,380	7.98	\$69,062	\$48,094
		AVG WEEKLY	CHR E	D/ TOTAL		TOTAL	CURR LOCAL	TOTAL	TOTAL	
% CHANGE	MEMBERS	ATTENDANCE	FAITH FOR	M ADDITIONS	REM	IOVALS	EXPENSES	OCWM EX	PENDITURE	
2017-2022	-11.34	-45.00	-100.0	-100.00		-50.00	-13.98	32.93	-10.47	
2012-2022	-30.65	-71.79	-100.0	0.00		0.00	-17.85	0.71	-15.72	

ELEVEN YEAR CHURCH PROFILE BASED ON DATA REPORTED IN UCC YEARBOOKS




Church#: 862180

Assoc:	828	Schedule: 0	First Congregat	ional UCC			Park Falls	V	/I 54552	
YEAR	MEMBERS	AVG WEEKLY ATTENDANCE	CHR ED/ FAITH FORM	CONFIRMATION	N CONI	ESSION	TRANSFER OR REAFFIRM	DEATHS OR TRANS OUT	OTHER LOSSES	NET MEMBS ADDS-REMOVED
2012	217	40	22		7	0	2	2	0	7
2013	217	40	22	(0	0	0	0	0	0
2014	102	44	0		0	0	1	4	112	-115
2015	102	33	0		6	0	0	6	0	0
2016	71	33	5		0	0	1	3	29	-31
2017	35	29	0		0	0	1	9	0	-8
2018	34	27	0		0	0	2	3	0	-1
2019	33	24	0		0	0	0	1	0	-1
2020	31	24	0		0	0	0	2	0	-2
2021	30	24	0		1	0	0	2	0	-1
2022	30	24	0		0	0	0	0	0	0
	CURRENT	CAPITAL		OT OTHER	TOTAL	OTHER		BASIC SUPP%		PLEDGES AND
YEAR	EXPENSES	PAYMENTS		CC GIVING	OCWM	GIFTS			TOTAL EXPEND	OFFERINGS
2012	\$76,416	\$0	\$879	\$735	\$1,614	\$C		1.15		\$49,564
2013	\$76,416	\$0	\$378	\$403	\$781	\$0		0.49		\$0
2014	\$45,465	\$0	\$225	\$589	\$814	\$0		0.49		\$69,558
2015	\$56,485	\$0	\$0	\$0	\$0	\$0		0.00		\$48,294
2016	\$117,145	\$35,000	\$200	\$1,381	\$1,581	\$0		0.17		\$46,755
2017	\$79,866	\$0 \$0	\$264	\$842	\$1,106	\$0		0.33		
2018	\$72,748	\$0	\$200	\$1,084	\$1,284	\$0		0.27		\$49,574
2019	\$74,849	\$0 \$0	\$200	\$832	\$1,032	\$C		0.27		\$45,594
2020 2021	\$21,923	\$0 \$0	\$328 \$150	\$815 ¢477	\$1,143	\$C		1.50 0.22		\$35,556
2021 2022	\$69,526 \$69,526	\$0 \$0	\$150 \$200	\$477 \$504	\$627 \$704	\$C \$C		0.22		\$38,480 \$0
2022	\$09,520	φυ	\$200	\$ 504	Φ704	φι	φ/04	0.29	\$70,230	φΟ
% CHANGE	E MEMBERS	AVG WEEKLY ATTENDANCE	CHR ED/ FAITH FORM		T REMO		CURR LOCAL EXPENSES	TOTAL OCWM EX	TOTAL PENDITURE	
2017-2022	-14.29	-17.24	0.00	-100.00	-1	00.00	-12.95	-36.35	-13.27	
2012-2022	-86.18	-40.00	-100.00	-100.00	-1	00.00	-9.02	-56.38	-10.00	

ELEVEN YEAR CHURCH PROFILE BASED ON DATA REPORTED IN UCC YEARBOOKS




Assoc:	828	Schedule: 0	Phelps Congreg	gational UCC			Phelps	١	VI 54554	
YEAR	MEMBERS	AVG WEEKLY ATTENDANCE	CHR ED/ FAITH FORM	CONFIRMATION	N CON	FESSION	TRANSFER OR REAFFIRM	DEATHS OR TRANS OUT	OTHER LOSSES	NET MEMBS ADDS-REMOVED
2012	31	22	0	(0	2	0	1	0	1
2013	31	19	0	(0	0	0	0	0	0
2014	28	18	0	(0	0	0	1	2	-3
2015	26	15	0	(0	0	0	2	0	-2
2016	23	15	0	(0	0	0	3	0	-3
2017	21	18	10	(0	0	0	2	0	-2
2018	28	19	9	(0	2	0	0	0	2
2019	28	19	1	(0	0	0	0	0	0
2020	28	19	1	(0	0	0	0	0	0
2021	35	24	1	(0	0	0	0	0	0
2022	35	24	1	(0	0	0	0	0	0
	CURRENT	CAPITAL		OT OTHER	TOTAL	OTHER		BASIC SUPP%		PLEDGES AND
YEAR	EXPENSES	PAYMENTS		CC GIVING	OCWM	GIFTS			. TOTAL EXPEND	
2012	\$26,010	\$0	\$500	\$179	\$679	\$200		1.92		
2013	\$22,635	\$0	\$698	\$187	\$885	\$653		3.08		
2014	\$25,970	\$0	\$600	\$625	\$1,225	\$180	\$1,405	2.3	\$27,375	\$19,965
2015	\$26,120	\$0	\$600	\$170	\$770	\$C	\$770	2.30	\$26,890	\$20,757
2016	\$16,109	\$0	\$500	\$381	\$881	\$C	\$881	3.10	\$16,990	\$23,310
2017	\$22,673	\$9,553	\$500	\$589	\$1,089	\$C	\$1,089	2.2	\$23,762	\$24,074
2018	\$20,994	\$14,909	\$500	\$500	\$1,000	\$C	\$1,000	2.38	8 \$21,994	\$26,635
2019	\$21,300	\$14,909	\$400	\$500	\$900	\$C	\$900	1.88	\$\$22,200	\$26,950
2020	\$21,300	\$0	\$0	\$0	\$0	\$C	\$0	0.00	\$21,300	\$0
2021	\$16,361	\$0	\$0	\$0	\$0	\$C	\$0	0.00	\$16,361	\$30,378
2022	\$16,361	\$0	\$0	\$0	\$0	\$C	\$0	0.00	\$16,361	\$0
% CHANGE	E MEMBERS	AVG WEEKLY ATTENDANCE	CHR ED FAITH FORM		T REMO		CURR LOCAL EXPENSES	TOTAL OCWM EX	TOTAL PENDITURE	
2017-2022	66.67	33.33	-90.00	0.00	-1	100.00	-27.84	-100.00	-31.15	
2012-2022	12.90	9.09	0.00	-100.00	-1	100.00	-37.10	-100.00	-39.15	





Assoc:	828	Schedule: 0	United Church	of Christ			Pittsville	V	/I 54466	
YEAR	MEMBERS	AVG WEEKLY ATTENDANCE	CHR ED/ FAITH FORM	CONFIRMATION	N CO	NFESSION	TRANSFER OR REAFFIRM	DEATHS OR TRANS OUT	OTHER LOSSES	NET MEMBS ADDS-REMOVED
2012	97	24	16	(0	0	1	10	0	-9
2013	53	27	15	(0	0	2	2	44	-44
2014	54	27	17	:	2	0	0	1	0	1
2015	53	32	11	(0	2	2	1	4	-1
2016	59	34	11		1	2	3	0	0	6
2017	62	42	11	:	2	1	1	0	1	3
2018	53	40	11	(0	0	1	1	9	-9
2019	53	39	12	:	2	0	0	2	0	0
2020	63	27	12	2	2	0	0	3	0	-1
2021	63	27	12	(0	0	0	0	0	0
2022	63	27	12	(0	0	0	0	0	0
YEAR	CURRENT EXPENSES	CAPITAL PAYMENTS		TOT OTHER UCC GIVING	TOTAL OCWM	OTHER GIFTS		BASIC SUPP% CURR LOCAL	TOTAL EXPEND	PLEDGES AND OFFERINGS
2012	\$27,332	\$0	\$475	\$1,657	\$2,132	\$413	\$2,545	1.74	\$29,877	\$37,529
2013	\$48,238	\$0	\$1,665	\$1,679	\$3,344	\$1,245	5 \$4,589	3.45	\$52,827	\$45,459
2014	\$60,867	\$8,021	\$1,556	\$837	\$2,393	\$2,697	\$5,090	2.56	\$73,978	\$41,878
2015	\$59,985	\$0	\$1,611	\$4,437	\$6,048	\$1,607	\$7,655	2.69	\$67,640	\$41,754
2016	\$62,224	\$0	\$1,725	\$1,460	\$3,185	\$1,425	\$4,610	2.77	\$66,834	\$51,041
2017	\$89,185	\$0	\$1,820	\$3,425	\$5,245	\$1,599		2.04	\$96,029	\$54,858
2018	\$58,445	\$0	\$1,700	\$3,067	\$4,767	\$C		2.91	\$63,212	
2019	\$53,646	\$0	\$1,665	\$2,959	\$4,624	\$2,529		3.10	\$60,799	\$52,011
2020	\$40,313	\$0	\$1,465	\$1,244	\$2,709	\$971		3.63	\$43,993	\$48,192
2021	\$40,313	\$0	\$1,695	\$865	\$2,560	\$C		4.20	\$42,873	\$0
2022	\$40,313	\$0	\$1,440	\$230	\$1,670	\$C	\$1,670	3.57	\$41,983	\$0
% CHANGE			CHR EI FAITH FOR	M ADDITIONS		IOVALS	CURR LOCAL EXPENSES		TOTAL PENDITURE	
2017-2022	1.61		9.0			-100.00	-54.80	-68.16	-56.28	
2012-2022	-35.05	12.50	-25.0	-100.00		-100.00	47.49	-21.67	40.52	





Church#: 862230

Assoc:	836	Schedule: 0	First Congrega	tional UCC			Platteville	V	/I 53818	
YEAR	MEMBERS	AVG WEEKLY ATTENDANCE	CHR ED/ FAITH FORM	CONFIRMATIO	N COI	NFESSION	TRANSFER OR REAFFIRM	DEATHS OR TRANS OUT	OTHER LOSSES	NET MEMBS ADDS-REMOVED
2012	124	43	15		0	0	0	4	0	-4
2013	129	40	35		0	0	5	0	0	5
2014	132	45	35		0	1	5	3	0	3
2015	129	50	22		0	0	2	5	0	-3
2016	104	50	10		0	4	1	6	24	-25
2017	106	50	32		3	2	0	3	0	2
2018	108	42	27		0	1	4	2	1	2
2019	110	42	0		3	0	0	0	0	3
2020	111	37	0		0	0	4	4	0	0
2021	110	34	0		0	0	1	2	0	-1
2022	105	22	0		0	0	0	5	0	-5
	CURRENT	CAPITAL	BASIC	TOT OTHER	TOTAL	OTHER	WIDER	BASIC SUPP%		PLEDGES AND
YEAR	EXPENSES	PAYMENTS		JCC GIVING	OCWM	GIFTS	MISSION		TOTAL EXPEND	
2012	\$134,931	\$0	\$13,500	\$2,393	\$15,893	\$3,740		10.01		
2013	\$137,087	\$0	\$14,000	\$2,550	\$16,550	\$3,313	\$19,863	10.21	\$156,950	\$109,279
2014	\$14,426	\$0	\$14,500	\$4,928	\$19,428	\$2,699	\$22,127	100.51	\$36,553	\$105,014
2015	\$145,282	\$0	\$15,500	\$5,616	\$21,116	\$2,073	\$23,189	10.67	\$168,471	\$111,100
2016	\$137,356	\$0	\$14,000	\$2,315	\$16,315	\$2,004	\$18,319	10.19	\$155,675	\$118,462
2017	\$166,680	\$0	\$14,000	\$820	\$14,820	\$1,943	\$16,763	8.40	\$183,443	\$118,300
2018	\$169,296	\$0	\$10,000	\$3,725	\$13,725	\$3,766	\$17,491	5.91	\$186,787	\$106,333
2019	\$167,266	\$0	\$10,000	\$2,243	\$12,243	\$2,821	\$15,064	5.98	\$182,330	\$108,218
2020	\$162,218	\$0	\$10,000	\$13,411	\$23,411	\$420	\$23,831	6.16	\$186,049	
2021	\$160,411	\$0	\$8,333	\$1,975	\$10,308	\$1,583	\$11,891	5.19	\$172,302	
2022	\$153,651	\$0	\$9,202	\$2,877	\$12,079	\$0	\$12,079	5.99	\$165,730	\$127,548
% CHANGE	MEMBERS	AVG WEEKLY ATTENDANCE	CHR ED FAITH FORM			TOTAL OVALS	CURR LOCAL EXPENSES	TOTAL OCWM EX	TOTAL PENDITURE	
2017-2022	-0.94	-56.00	-100.0	0 -100.00		66.67	-7.82	-18.50	-9.66	
2012-2022	-15.32	-48.84	-100.0	0 0.00		25.00	13.87	-24.00	7.22	

ELEVEN YEAR CHURCH PROFILE BASED ON DATA REPORTED IN UCC YEARBOOKS



Assoc:	836	Schedule: 0	Mount Zion Cor	ngregational UCC			Cornelia	٧	VI 53818	
YEAR	MEMBERS	AVG WEEKLY ATTENDANCE	CHR ED/ FAITH FORM	CONFIRMATION		NFESSION	TRANSFER OR REAFFIRM	DEATHS OR TRANS OUT	OTHER LOSSES	NET MEMBS ADDS-REMOVED
2012	60	20	7		0	0	0	3	0	-3
2013	62	18	9	:	3	0	0	1	0	2
2014	60	18	9		0	0	0	2	0	-2
2015	57	18	9		0	0	0	3	0	-3
2016	56	14	0		0	0	0	1	0	-1
2017	56	14	0		1	0	0	1	0	0
2018	53	14	0		0	0	0	3	0	-3
2019	54	10	0	:	2	0	0	1	0	1
2020	53	10	0		0	0	0	1	0	-1
2021	52	8	0		0	0	0	1	0	-1
2022	52	8	0		0	0	0	0	0	0
YEAR	CURRENT EXPENSES	CAPITAL PAYMENTS	-	TOT OTHER	TOTAL OCWM	OTHER GIFTS			TOTAL EXPEND	PLEDGES AND OFFERINGS
2012	\$27,337	\$0	\$1,000	\$297	\$1,297	SIF 13 \$0		3.66		\$15,364
2012	\$24,640	\$0	\$1,000	\$476	\$1,476	\$C		4.06	. ,	\$15,822
2014	\$26,738	\$0	\$500	\$581	\$1,081	\$250		1.87		\$17,690
2015	\$26,509	\$0	\$500	\$770	\$1,270	\$650		1.89		\$19,928
2016	\$26,509	\$0	\$500	\$667	\$1,167	\$C		1.89		\$13,876
2017	\$27,976	\$0	\$500	\$98	\$598	\$C	\$598	1.79	\$28,574	\$18,588
2018	\$27,418	\$0	\$510	\$352	\$862	\$C	\$862	1.86	\$28,280	\$16,119
2019	\$25,169	\$0	\$510	\$358	\$868	\$C	\$868	2.03	\$\$26,037	\$15,096
2020	\$18,564	\$0	\$510	\$0	\$510	\$C	\$510	2.75	\$\$19,074	\$12,506
2021	\$19,179	\$0	\$510	\$35	\$545	\$C	\$545	2.66	\$\$19,724	\$14,178
2022	\$19,179	\$0	\$0	\$0	\$0	\$C	\$0	0.00	\$19,179	\$0
% CHANGE	E MEMBERS	AVG WEEKLY ATTENDANCE	CHR ED FAITH FORM			TOTAL OVALS	CURR LOCAL EXPENSES	TOTAL OCWM EX	TOTAL PENDITURE	
2017-2022	-7.14	-42.86	0.00	-100.00		-100.00	-31.44	-100.00	-32.88	
2012-2022	-13.33	-60.00	-100.00	0.00		-100.00	-29.84	-100.00	-33.02	

ELEVEN YEAR CHURCH PROFILE BASED ON DATA REPORTED IN UCC YEARBOOKS



Church#: 862250

Assoc:	824	Schedule: 0	First Congrega	ational UCC			Plymouth	١	VI 53073	
YEAR	MEMBERS	AVG WEEKLY ATTENDANCE	CHR ED/ FAITH FORM	CONFIRMATIO	N CO	NFESSION	TRANSFER OR REAFFIRM	DEATHS OR TRANS OUT	OTHER LOSSES	NET MEMBS ADDS-REMOVED
2012	165	73	69		2	0	11	6	0	7
2013	164	62	55		2	0	0	3	0	-1
2014	163	77	51		2	0	0	3	0	-1
2015	93	60	32		2	0	0	2	70	-70
2016	115	70	29		0	0	7	5	5	-3
2017	124	60	48		0	0	13	4	0	9
2018	145	66	32		7	7	10	2	1	21
2019	151	71	27		3	10	0	4	3	6
2020	139	39	29		0	0	0	2	12	-14
2021	136	32	8		0	0	1	0	4	-3
2022	147	44	13		0	7	7	1	2	11
YEAR	CURRENT EXPENSES	CAPITAL PAYMENTS	-	TOT OTHER UCC GIVING	TOTAL OCWM	OTHER GIFTS		BASIC SUPP%	, TOTAL EXPEND	PLEDGES AND OFFERINGS
2012	\$144,657	\$0	\$14,809	\$5,075	\$19,884	\$0		10.24		
2013	\$142,996	\$3,596	\$14,433	\$4,305	\$18,738	\$3,810		10.09		
2014	\$160,269	\$9,846	\$14,875	\$22,094	\$36,969	\$1,087		9.28		\$162,083
2015	\$159,685	\$7,341	\$11,953	\$22,465	\$34,418	\$5,891		7.49		\$117,531
2016	\$219,647	\$13,200	\$3,885	\$4,597	\$8,482	\$4,785	\$13,267	1.77	7 \$246,114	\$135,940
2017	\$111,539	\$6,800	\$11,024	\$5,309	\$16,333	\$4,673	\$\$21,006	9.88	\$132,545	\$128,691
2018	\$149,750	\$28,830	\$8,052	\$7,536	\$15,588	\$2,769	\$18,357	5.38	3 \$168,107	\$122,805
2019	\$159,621	\$170,289	\$7,540	\$4,538	\$12,078	\$5,484	\$17,562	4.72	2 \$177,183	\$135,034
2020	\$154,605	\$21,461	\$7,947	\$1,825	\$9,772	\$3,278	\$\$13,050	5.14	\$167,655	\$139,156
2021	\$137,357	\$7,623	\$7,239	\$2,935	\$10,174	\$4,380	\$14,554	5.27	7 \$151,911	\$128,398
2022	\$140,923	\$6,293	\$7,492	\$2,607	\$10,099	\$1,992	\$12,091	5.32	2 \$153,014	\$125,167
% CHANGE	MEMBERS	AVG WEEKLY ATTENDANCE	CHR EI FAITH FOR		REM	TOTAL IOVALS	CURR LOCAL EXPENSES	TOTAL OCWM EX	TOTAL PENDITURE	
2017-2022	18.55	-26.67	-72.9	92 7.69		-25.00	26.34	-38.17	15.44	
2012-2022	-10.91	-39.73	-81.1	16 7.69		-50.00	-2.58	-49.21	-7.01	



ELEVEN YEAR CHURCH PROFILE BASED ON DATA REPORTED IN UCC YEARBOOKS

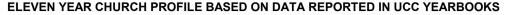
Assoc:	824	Schedule: 0	Immanuel UCC	;			Plymouth	V	/I 53073	
YEAR	MEMBERS	AVG WEEKLY ATTENDANCE	CHR ED/ FAITH FORM	CONFIRMATIO	N COI	NFESSION	TRANSFER OR REAFFIRM	DEATHS OR TRANS OUT	OTHER LOSSES	NET MEMBS ADDS-REMOVED
2012	298	90	50		4	0	0	10	4	-10
2013	251	120	63		8	0	0	1	59	-52
2014	227	105	54		4	0	0	8	20	-24
2015	234	110	45		8	0	7	8	0	7
2016	244	94	50		7	2	2	1	0	10
2017	234	105	37		5	0	0	6	0	-1
2018	237	95	40		4	0	2	3	0	3
2019	241	105	36		4	0	1	1	0	4
2020	239	75	30		5	1	0	5	3	-2
2021	234	75	8		0	1	1	7	0	-5
2022	230	45	10		3	0	0	5	2	-4
VEAD	CURRENT	CAPITAL			TOTAL	OTHER		BASIC SUPP%		PLEDGES AND
YEAR	EXPENSES	PAYMENTS			OCWM	GIFTS				OFFERINGS
2012 2013	\$114,247 \$101,304	\$0 \$0	\$7,303 \$8,290	\$715 \$1.214	\$8,018 \$9,604	\$0		6.39 8.18		\$107,745
2013	\$101,304 \$99,742	\$0 \$0	\$0,290 \$7,746	\$1,314 \$682	. ,	\$0 \$077				\$90,502 \$04,304
2014 2015	\$99,742 \$96,223	\$0 \$0	\$7,740 \$8,290	\$682 \$962	\$8,428 \$9,252	\$977 \$0		7.77 8.62		\$94,304 \$88,395
2013	\$99,320	\$0 \$0	\$8,696	\$902 \$11,030	\$9,232 \$19,726	۵۵ ۵۵ ۵۵		8.76		\$88,395 \$97,366
2010	\$103,227	\$0 \$0	\$10,655	\$1,801	\$12,456	\$1,537		10.32		\$103,042
2018	\$104,107	\$0 \$0	\$9,429	\$1,107	\$10,536	\$1,490		9.06		\$100,566
2019	\$105,986	\$55,162	\$9,720	\$1,195	\$10,915	\$3,674		9.17		\$97,463
2020	\$97,246	\$78,408	\$10,080	\$535	\$10,615	\$0		10.37		\$137,686
2021	\$111,821	\$0	\$7,538	\$600	\$8,138	\$0		6.74		\$103,797
2022	\$159,409	\$0	\$4,101	\$4,676	\$8,777	\$350	\$9,127	2.57	\$168,536	\$87,731
% CHANGE	E MEMBERS	AVG WEEKLY ATTENDANCE	CHR ED FAITH FORM			OVALS	CURR LOCAL EXPENSES	TOTAL OCWM EX	TOTAL PENDITURE	
2017-2022	-1.71	-57.14	-72.97			16.67	54.43	-29.54	43.78	
2012-2022	-22.82	-50.00	-80.00	-25.00		-50.00	39.53	9.47	37.84	





Church#: 862270

Assoc:	824	Schedule: 0	Salem United	Church of Christ			Plymouth	,	NI 53073	
YEAR	MEMBERS	AVG WEEKLY ATTENDANCE	CHR ED/ FAITH FORM	CONFIRMATIO	N COI	NFESSION	TRANSFER OR REAFFIRM	DEATHS OR TRANS OUT	-	NET MEMBS ADDS-REMOVED
2012	614	255	81		5	13	6	9	4	11
2013	608	229	80		2	0	5	10	3	-6
2014	591	225	80		2	0	4	14	9	-17
2015	576	217	111		4	0	4	16	7	-15
2016	424	196	70		3	0	8	17	146	-152
2017	384	178	56		2	0	0	11	31	-40
2018	316	171	54		3	2	3	20	56	-68
2019	244	157	52		5	0	4	8	0	1
2020	239	60	61		4	0	3	16	1	-10
2021	220	45	46		5	0	0	16	8	-19
2022	275	75	39		4	0	0	11	7	-14
YEAR	CURRENT EXPENSES	CAPITAL PAYMENTS	-	TOT OTHER JCC GIVING	TOTAL OCWM	OTHER GIFTS		BASIC SUPP% CURR LOCA	。 L TOTAL EXPEND	PLEDGES AND OFFERINGS
2012	\$256,392	\$0	\$14,248	\$3,236	\$17,484	\$918	\$\$18,402	5.5	6 \$274,794	\$286,314
2013	\$258,010	\$0	\$13,365	\$4,371	\$17,736	\$2,640	\$20,376	5.1	8 \$278,386	\$253,461
2014	\$268,520	\$0	\$13,536	\$1,903	\$15,439	\$15,030	\$30,469	5.0	4 \$298,989	\$262,024
2015	\$258,232	\$23,065	\$13,695	\$2,402	\$16,097	\$0	\$16,097	5.3	\$297,394	\$235,397
2016	\$240,849	\$0	\$14,822	\$5,078	\$19,900	\$260	\$20,160	6.1	5 \$261,009	\$213,458
2017	\$273,591	\$13,099	\$12,327	\$5,408	\$17,735	\$14,294	\$32,029	4.5	1 \$305,620	\$234,349
2018	\$256,994	\$13,843	\$15,300		\$22,418	\$2,750		5.9		
2019	\$251,261	\$7,700	\$15,710		\$36,416	\$2,500		6.2		
2020	\$249,867	\$10,179	\$10,706		\$12,736	\$5,412		4.2		
2021	\$228,755	\$2,617	\$10,757		\$13,977	\$15,965		4.7		
2022	\$203,678	\$2,339	\$9,792	\$15,247	\$25,039	\$8,801	\$33,840	4.8	1 \$237,518	\$158,306
% CHANGE			CHR ED FAITH FORM	ADDITIONS		OVALS	CURR LOCAL EXPENSES		TOTAL (PENDITURE	
2017-2022	-28.39		-30.3			-57.14	-25.55	41.18	-22.28	
2012-2022	-55.21	-70.59	-51.8	5 -83.33		38.46	-20.56	43.21	-13.57	





Church#: 862280

Assoc:	824	Schedule: 0	Salem Plankroa	ad UCC			Plymouth	V	/I 53073	
YEAR	MEMBERS	AVG WEEKLY ATTENDANCE	CHR ED/ FAITH FORM	CONFIRMATIO	N CON	FESSION	TRANSFER OR REAFFIRM	DEATHS OR TRANS OUT	OTHER LOSSES	NET MEMBS ADDS-REMOVED
2012	59	39	10		0	0	0	2	3	-5
2013	49	25	8		2	0	0	4	8	-10
2014	45	21	8		0	0	0	1	3	-4
2015	40	20	5		0	0	0	2	3	-5
2016	37	20	5		0	0	0	3	0	-3
2017	36	18	3		2	0	2	5	0	-1
2018	52	30	4		2	4	14	1	3	16
2019	58	35	5		0	4	4	2	0	6
2020	58	30	4		2	2	0	1	3	0
2021	70	36	4		0	0	19	1	6	12
2022	67	38	17		4	0	7	2	12	-3
	CURRENT	CAPITAL	BASIC 1	TOT OTHER	TOTAL	OTHER	R WIDER	BASIC SUPP%		PLEDGES AND
YEAR	EXPENSES	PAYMENTS		ICC GIVING	OCWM	GIFTS	6 MISSION	CURR LOCAL	TOTAL EXPEND	OFFERINGS
2012	\$41,805	\$0	\$2,378	\$586	\$2,964	\$100		5.69		\$32,300
2013	\$37,186	\$0	\$1,498	\$398	\$1,896	\$0	\$1,896	4.03	\$39,082	\$27,843
2014	\$51,097	\$0	\$1,375	\$1,924	\$3,299	\$0		2.69		\$27,015
2015	\$44,238	\$0	\$1,646	\$2,398	\$4,044	\$0		3.72		\$27,758
2016	\$65,202	\$0	\$1,818	\$2,618	\$4,436	\$0		2.79		\$26,739
2017	\$48,074	\$0	\$1,512	\$339	\$1,851	\$123		3.15		\$27,499
2018	\$33,213	\$0	\$1,483	\$651	\$2,134	\$300		4.47		\$31,201
2019	\$39,632	\$0	\$2,094	\$932	\$3,026	\$0		5.28		\$33,308
2020	\$49,343	\$0 \$0	\$2,246	\$3,194	\$5,440	\$(4.55		\$49,123
2021	\$45,390	\$0 \$0	\$5,206	\$6,480	\$11,686	\$0		11.47		\$49,535
2022	\$58,391	\$0	\$4,760	\$880	\$5,640	\$0) \$5,640	8.15	\$64,031	\$68,128
% CHANGE	E MEMBERS	AVG WEEKLY ATTENDANCE	CHR ED FAITH FORM			TOTAL OVALS	CURR LOCAL EXPENSES	TOTAL OCWM EX	TOTAL PENDITURE	
2017-2022	86.11	111.11	466.67	7 175.00		180.00	21.46	204.70	27.94	
2012-2022	13.56	-2.56	70.00	0.00		180.00	39.67	90.28	42.71	



ELEVEN YEAR CHURCH PROFILE BASED ON DATA REPORTED IN UCC YEARBOOKS

Assoc:	836	Schedule: 0	Trinity UCC			Portage	WI	53901	
YEAR	MEMBERS	AVG WEEKLY ATTENDANCE	CHR ED/ FAITH FORM	CONFIRMATION	CONFESSION	TRANSFER OR REAFFIRM	DEATHS OR TRANS OUT	OTHER LOSSES	NET MEMBS ADDS-REMOVED
2012	39	15	12	0	0	0	2	0	-2
2013	39	15	12	0	0	0	0	0	0
2014	38	18	10	2	0	0	3	0	-1
2015	38	14	8	0	0	0	0	0	0
2016	35	8	2	0	0	0	3	0	-3
2017	31	8	0	0	0	0	4	0	-4
2018	25	7	0	0	0	0	1	5	-6
2019	25	7	2	0	0	0	0	0	0
2020	13	6	0	0	0	0	0	12	-12
2021	12	5	0	0	0	0	1	0	-1
2022	8	5	0	0	0	0	1	3	-4

	CURRENT	CAPITAL	BASIC	TOT OTHER	TOTAL	OTHER	WIDER	BASIC SUPP%		PLEDGES AND
YEAR	EXPENSES	PAYMENTS	SUPPORT	UCC GIVING	OCWM	GIFTS	MISSION	CURR LOCAL	TOTAL EXPEND	OFFERINGS
2012	\$46,846	\$0	\$5,165	\$200	\$5,365	\$1,300	\$6,665	11.03	\$53,511	\$33,868
2013	\$46,846	\$0	\$5,165	\$0	\$5,165	\$C	\$5,165	11.03	\$52,011	\$0
2014	\$44,163	\$0	\$5,200	\$6,280	\$11,480	\$300	\$11,780	11.77	\$55,943	\$29,416
2015	\$46,587	\$0	\$5,200	\$0	\$5,200	\$113	\$\$,313	11.16	\$51,900	\$31,336
2016	\$36,723	\$0	\$4,000	\$900	\$4,900	\$C	\$4,900	10.89	\$41,623	\$31,189
2017	\$37,055	\$0	\$3,500	\$611	\$4,111	\$500	\$4,611	9.45	\$41,666	\$23,651
2018	\$35,856	\$0	\$3,000	\$568	\$3,568	\$150	\$3,718	8.37	\$39,574	\$26,331
2019	\$35,856	\$0	\$2,000	\$0	\$2,000	\$C	\$2,000	5.58	\$37,856	\$0
2020	\$13,848	\$0	\$0	\$0	\$0	\$C	\$0	0.00	\$13,848	\$0
2021	\$11,061	\$0	\$0	\$0	\$0	\$C	\$0	0.00	\$11,061	\$0
2022	\$13,000	\$0	\$0	\$0	\$0	\$C	\$0	0.00	\$13,000	\$10,500
		AVG WEEKLY	CHR E	D/ TOTAL		TOTAL	CURR LOCAL	TOTAL	TOTAL	
% CHANGE	MEMBERS	ATTENDANCE	FAITH FOR	ADDITIONS	REM	OVALS	EXPENSES	OCWM EX	PENDITURE	
2017-2022	-74.19	-37.50	0.0	0.00		0.00	-64.92	-100.00	-68.80	
2012-2022	-79.49	-66.67	-100.	0.00		100.00	-72.25	-100.00	-75.71	



ELEVEN YEAR CHURCH PROFILE BASED ON DATA REPORTED IN UCC YEARBOOKS

Assoc:	832	Schedule: 0	First Congregational Church UCC		2		Port Washin	gton	WI 53074	
YEAR	MEMBERS	AVG WEEKLY ATTENDANCE	CHR ED/ FAITH FORM	CONFIRMATIO	N COI	NFESSION	TRANSFER OR REAFFIRM	DEATHS OR TRANS OUT	-	NET MEMBS ADDS-REMOVED
2012	425	160	74		4	8	0	7	28	-23
2013	446	160	85		9	16	0	4	0	21
2014	416	160	75	1	2	12	0	6	48	-30
2015	417	150	55	1	2	10	0	6	15	1
2016	428	128	56	1	3	6	0	8	0	11
2017	423	120	59	1	1	15	0	6	25	-5
2018	417	140	48	1	6	0	0	3	0	13
2019	367	100	35	1	1	11	0	1	36	-15
2020	367	90	50	1	1	0	0	4	7	0
2021	351	50	12		8	0	0	12	0	-4
2022	318	59	12	1	4	7	0	31	23	-33
YEAR	CURRENT EXPENSES	CAPITAL PAYMENTS	-	TOT OTHER ICC GIVING	TOTAL OCWM	OTHER GIFTS		BASIC SUPP CURR LOCA	% L TOTAL EXPEND	PLEDGES AND OFFERINGS
2012	\$237,773	\$0	\$18,065	\$2,338	\$20,403	\$11,575		7.6		
2013	\$245,040	\$0	\$17,000	\$2,632	\$19,632	\$7,228	\$26,860	6.9	4 \$271,900	\$205,752
2014	\$215,103	\$0	\$18,150	\$8,596	\$26,746	\$5,949	\$32,695	8.4	4 \$247,798	\$216,756
2015	\$218,984	\$0	\$19,086	\$15,971	\$35,057	\$6,271	\$41,328	8.7	2 \$260,312	\$216,269
2016	\$243,829	\$0	\$17,599	\$5,048	\$22,647	\$6,004	\$28,651	7.2	2 \$272,480	\$201,961
2017	\$244,718	\$0	\$17,400	\$5,677	\$23,077	\$5,175	\$28,252	7.1	1 \$272,970	\$206,732
2018	\$239,226	\$0	\$17,685	\$4,647	\$22,332	\$6,788	\$29,120	7.3	9 \$268,346	\$206,732
2019	\$248,646	\$0	\$17,761	\$6,502	\$24,263	\$8,460		7.1		
2020	\$231,582	\$0	\$17,000	\$17,000	\$34,000	\$2,018		7.3		
2021	\$231,582	\$0	\$10,920	\$460	\$11,380	\$0		4.7		
2022	\$236,516	\$13,124	\$7,664	\$13,493	\$21,157	\$6,396	\$27,553	3.2	4 \$264,069	\$177,286
% CHANGE		AVG WEEKLY ATTENDANCE	CHR ED FAITH FORM	ADDITIONS		OVALS	CURR LOCAL EXPENSES		TOTAL KPENDITURE	
2017-2022	-24.82	-50.83	-79.66			74.19	-3.35	-8.32	-3.26	
2012-2022	-25.18	-63.13	-83.78	3 75.00		54.29	-0.53	3.70	-2.11	

ELEVEN YEAR CHURCH PROFILE BASED ON DATA REPORTED IN UCC YEARBOOKS



Assoc:	836	Schedule: 0	Davies Memoria	al UCC			Potosi	N	/I 53820	
YEAR	MEMBERS	AVG WEEKLY ATTENDANCE	CHR ED/ FAITH FORM	CONFIRMATIO	N CONI	ESSION	TRANSFER OR REAFFIRM	DEATHS OR TRANS OUT	OTHER LOSSES	NET MEMBS ADDS-REMOVED
2012	68	35	5	:	3	0	0	2	2	-1
2013	65	30	5		0	0	1	4	0	-3
2014	64	27	3		0	0	3	4	0	-1
2015	64	27	3		0	0	0	0	0	0
2016	55	18	0		0	6	0	0	15	-9
2017	52	18	0		1	0	0	4	0	-3
2018	52	18	0		0	0	0	0	0	0
2019	77	14	0		2	3	0	3	0	2
2020	73	10	0		0	0	0	4	0	-4
2021	69	12	0		0	0	0	5	0	-5
2022	48	12	0		0	0	0	1	20	-21
YEAR	CURRENT EXPENSES	CAPITAL PAYMENTS	-	OT OTHER CC GIVING	TOTAL OCWM	OTHER GIFTS		BASIC SUPP%	TOTAL EXPEND	PLEDGES AND OFFERINGS
2012	\$36,893	\$0	\$1,801	\$448	\$2,249	\$0		4.88	\$39,142	
2013	\$34,025	\$0	\$1,810	\$297	\$2,107	\$0		5.32		
2014	\$29,135	\$0	\$1,310	\$72	\$1,382	\$0) \$1,382	4.50	\$30,517	\$22,762
2015	\$29,135	\$0	\$1,271	\$57	\$1,328	\$0) \$1,328	4.36	\$30,463	\$0
2016	\$30,902	\$0	\$1,216	\$515	\$1,731	\$0) \$1,731	3.94	\$32,633	\$22,563
2017	\$24,923	\$0	\$1,619	\$268	\$1,887	\$0) \$1,887	6.50	\$26,810	\$23,350
2018	\$24,923	\$0	\$1,340	\$153	\$1,493	\$0) \$1,493	5.38	\$26,416	\$0
2019	\$23,788	\$0	\$1,302	\$124	\$1,426	\$312		5.47	\$25,526	\$20,115
2020	\$21,802	\$0	\$1,553	\$140	\$1,693	\$0		7.12		\$32,205
2021	\$24,965	\$0	\$1,315	\$70	\$1,385	\$0	. ,	5.27	\$26,350	\$25,908
2022	\$29,342	\$0	\$639	\$110	\$749	\$0) \$749	2.18	\$30,091	\$25,044
% CHANGE	E MEMBERS	AVG WEEKLY ATTENDANCE	CHR ED/ FAITH FORM		T REMO		CURR LOCAL EXPENSES	TOTAL OCWM EX	TOTAL PENDITURE	
2017-2022	-7.69	-33.33	0.00	-100.00	4	25.00	17.73	-60.31	12.24	
2012-2022	-29.41	-65.71	-100.00	-100.00	4	25.00	-20.47	-66.70	-23.12	





Church#: 862380

Assoc:	828	Schedule: 0	United Church	of Christ			Prescott	V	VI 54021	
YEAR	MEMBERS	AVG WEEKLY ATTENDANCE	CHR ED/ FAITH FORM	CONFIRMATIO	N CO	NFESSION	TRANSFER OR REAFFIRM	DEATHS OR TRANS OUT	OTHER LOSSES	NET MEMBS ADDS-REMOVED
2012	109	74	25		0	0	0	0	0	0
2013	106	58	20		0	1	1	5	0	-3
2014	220	64	27		8	0	6	5	0	9
2015	214	62	23		0	0	1	7	0	-6
2016	214	62	23		0	0	0	0	0	0
2017	82	62	23		0	0	0	10	122	-132
2018	79	35	7		4	0	0	7	0	-3
2019	78	31	7		0	0	0	1	0	-1
2020	67	34	7		0	0	2	10	3	-11
2021	61	16	6		0	0	0	4	2	-6
2022	52	18	8		0	0	0	9	0	-9
YEAR	CURRENT EXPENSES	CAPITAL PAYMENTS	-	TOT OTHER JCC GIVING	TOTAL OCWM	OTHER GIFTS		BASIC SUPP% CURR LOCAL	, TOTAL EXPEND	PLEDGES AND OFFERINGS
2012	\$146,786	\$0	\$3,570	\$1,641	\$5,211	\$0		2.43		\$0
2013	\$159,963	\$0	\$4,458	\$2,414	\$6,872	\$1,568	\$8,440	2.79	\$168,403	\$90,377
2014	\$193,103	\$0	\$3,999	\$1,706	\$5,705	\$2,388	\$8,093	2.07	\$201,196	\$94,589
2015	\$99,658	\$43,036	\$4,500	\$6,961	\$11,461	\$3,587	\$15,048	4.52	\$157,742	\$84,036
2016	\$99,658	\$0	\$2,925	\$1,577	\$4,502	\$0	\$4,502	2.94	\$104,160	\$0
2017	\$99,658	\$0	\$2,928	\$1,069	\$3,997	\$0	\$3,997	2.94	\$103,655	\$0
2018	\$99,658	\$0	\$2,977	\$1,344	\$4,321	\$0	\$4,321	2.99	\$103,979	\$0
2019	\$114,580	\$0	\$3,272	\$1,270	\$4,542	\$3,286	\$7,828	2.86	\$122,408	\$77,469
2020	\$87,578	\$0	\$2,858	\$700	\$3,558	\$2,234		3.26		\$70,160
2021	\$80,618	\$0	\$2,039	\$515	\$2,554	\$1,715		2.53	. ,	\$70,028
2022	\$97,151	\$0	\$3,004	\$6,929	\$9,933	\$1,773	\$11,706	3.09	9 \$108,857	\$28,292
% CHANGE	MEMBERS	AVG WEEKLY ATTENDANCE	CHR ED FAITH FOR		REM	TOTAL IOVALS	CURR LOCAL EXPENSES	TOTAL OCWM EX		
2017-2022	-36.59	-70.97	-65.2			-93.18	-2.52	148.51	5.02	
2012-2022	-52.29	-75.68	-68.0			0.00	-33.81	90.62	-28.38	




ELEVEN YEAR CHURCH PROFILE BASED ON DATA REPORTED IN UCC YEARBOOKS

Church#: 862440

Assoc:	832	Schedule: 0	St. John's UCC	2		Random Lał	ke WI	53075	
YEAR	MEMBERS	AVG WEEKLY ATTENDANCE	CHR ED/ FAITH FORM	CONFIRMATION	CONFESSION	TRANSFER OR REAFFIRM	DEATHS OR TRANS OUT	OTHER LOSSES	NET MEMBS ADDS-REMOVED
2012	150	60	13	2	0	10	1	23	-12
2013	147	58	26	1	0	0	4	0	-3
2014	132	50	22	4	0	1	12	8	-15
2015	128	39	25	0	0	0	3	1	-4
2016	126	38	17	1	0	0	3	0	-2
2017	120	41	16	2	0	1	9	0	-6
2018	117	44	10	0	0	0	3	0	-3
2019	119	47	5	3	0	0	1	0	2
2020	118	23	5	0	0	0	1	0	-1
2021	118	32	7	0	0	2	2	0	0
2022	119	31	2	1	0	13	8	5	1
VEAD			-				BASIC SUPP%		

EXPENSES	PAYMENTS								
		SUPPORT	UCC GIVING	OCWM	GIFTS	6 MISSION	CURR LOCAL	TOTAL EXPEND	OFFERINGS
\$76,442	\$48,543	\$10,000	\$2,260	\$12,260	\$2,314	\$14,574	13.08	\$139,559	\$173,830
\$74,207	\$36,838	\$10,000	\$4,869	\$14,869	\$1,588	\$16,457	13.48	\$127,502	\$115,755
\$85,842	\$139,770	\$10,100	\$4,537	\$14,637	\$1,013	\$15,650	11.77	\$241,262	\$100,335
\$90,982	\$16,934	\$10,000	\$5,421	\$15,421	\$2,241	\$17,662	10.99	\$125,578	\$95,050
\$69,269	\$22,482	\$10,000	\$3,642	\$13,642	\$1,167	\$14,809	14.44	\$106,560	\$98,019
\$63,770	\$38,096	\$10,000	\$6,006	\$16,006	\$1,375	5 \$17,381	15.68	\$81,151	\$105,169
\$75,267	\$18,173	\$10,500	\$5,776	\$16,276	\$912	2 \$17,188	13.95	\$92,455	\$73,000
\$78,941	\$18,090	\$13,336	\$2,291	\$15,627	\$1,584	\$17,211	16.89	\$96,152	\$109,206
\$70,620	\$33,395	\$10,000	\$530	\$10,530	\$60	\$10,590	14.16	\$81,210	\$107,033
\$65,677	\$30,788	\$8,400	\$3,236	\$11,636	\$625	\$12,261	12.79	\$77,938	\$111,189
\$71,609	\$46,007	\$8,400	\$9,781	\$18,181	\$125	5 \$18,306	11.73	\$89,915	\$131,535
	AVG WEEKLY	CHR EI	D/ TOTAL		TOTAL	CURR LOCAL	TOTAL	TOTAL	
MEMBERS	ATTENDANCE	FAITH FOR	M ADDITIONS	REM	OVALS	EXPENSES	OCWM EXI	PENDITURE	
-0.83	-24.39	-87.5	50 366.67		44.44	12.29	13.59	10.80	
-20.67	-48.33	-84.6	62 16.67		-45.83	-6.32	48.30	-35.57	
	\$74,207 \$85,842 \$90,982 \$69,269 \$63,770 \$75,267 \$78,941 \$70,620 \$65,677 \$71,609 MEMBERS -0.83	\$74,207 \$36,838 \$85,842 \$139,770 \$90,982 \$16,934 \$69,269 \$22,482 \$63,770 \$38,096 \$75,267 \$18,173 \$78,941 \$18,090 \$70,620 \$33,395 \$65,677 \$30,788 \$71,609 \$46,007 MEMBERS -0.83 -24.39	\$74,207 \$36,838 \$10,000 \$85,842 \$139,770 \$10,100 \$90,982 \$16,934 \$10,000 \$69,269 \$22,482 \$10,000 \$63,770 \$38,096 \$10,000 \$75,267 \$18,173 \$10,500 \$78,941 \$18,090 \$13,336 \$70,620 \$33,395 \$10,000 \$65,677 \$30,788 \$8,400 \$71,609 \$46,007 \$8,400 AVG WEEKLY CHR EI MEMBERS AVG WEEKLY CHR EI -0.83 -24.39 -87.5	\$74,207 \$36,838 \$10,000 \$4,869 \$85,842 \$139,770 \$10,100 \$4,537 \$90,982 \$16,934 \$10,000 \$5,421 \$69,269 \$22,482 \$10,000 \$3,642 \$63,770 \$38,096 \$10,000 \$6,006 \$75,267 \$18,173 \$10,500 \$5,776 \$78,941 \$18,090 \$13,336 \$2,291 \$70,620 \$33,395 \$10,000 \$530 \$65,677 \$30,788 \$8,400 \$3,236 \$71,609 \$46,007 \$8,400 \$9,781 MEMBERS AVG WEEKLY ATTENDANCE CHR ED/ FAITH FORM TOTAL ADDITIONS -0.83 -24.39 -87.50 366.67	\$74,207 \$36,838 \$10,000 \$4,869 \$14,869 \$85,842 \$139,770 \$10,100 \$4,537 \$14,637 \$90,982 \$16,934 \$10,000 \$5,421 \$15,421 \$69,269 \$22,482 \$10,000 \$3,642 \$13,642 \$63,770 \$38,096 \$10,000 \$6,006 \$16,006 \$75,267 \$18,173 \$10,500 \$5,776 \$16,276 \$78,941 \$18,090 \$13,336 \$2,291 \$15,627 \$70,620 \$33,395 \$10,000 \$530 \$10,530 \$65,677 \$30,788 \$8,400 \$3,236 \$11,636 \$71,609 \$46,007 \$8,400 \$9,781 \$18,181 MEMBERS AVG WEEKLY CHR ED/ TOTAL ADDITIONS REM -0.83 -24.39 -87.50 366.67 \$36.67 \$36.67	\$74,207 \$36,838 \$10,000 \$4,869 \$14,869 \$1,588 \$85,842 \$139,770 \$10,100 \$4,537 \$14,637 \$1,013 \$90,982 \$16,934 \$10,000 \$5,421 \$15,421 \$2,241 \$69,269 \$22,482 \$10,000 \$3,642 \$13,642 \$1,167 \$63,770 \$38,096 \$10,000 \$6,006 \$16,006 \$1,375 \$75,267 \$18,173 \$10,500 \$5,776 \$16,276 \$912 \$78,941 \$18,090 \$13,336 \$2,291 \$15,627 \$1,584 \$70,620 \$33,395 \$10,000 \$530 \$10,530 \$60 \$65,677 \$30,788 \$8,400 \$3,236 \$11,636 \$625 \$71,609 \$46,007 \$8,400 \$9,781 \$18,181 \$125 MEMBERS -0.83 -24.39 -87.50 366.67 44.44	\$74,207 \$36,838 \$10,000 \$4,869 \$14,869 \$1,588 \$16,457 \$85,842 \$139,770 \$10,100 \$4,537 \$14,637 \$1,013 \$15,650 \$90,982 \$16,934 \$10,000 \$5,421 \$15,421 \$2,241 \$17,662 \$69,269 \$22,482 \$10,000 \$3,642 \$13,642 \$1,167 \$14,809 \$63,770 \$38,096 \$10,000 \$6,006 \$16,006 \$1,375 \$17,381 \$75,267 \$18,173 \$10,500 \$5,776 \$16,276 \$912 \$17,188 \$78,941 \$18,090 \$13,336 \$2,291 \$15,627 \$1,584 \$17,211 \$70,620 \$33,395 \$10,000 \$530 \$10,530 \$60 \$10,590 \$65,677 \$30,788 \$8,400 \$3,236 \$11,636 \$625 \$12,261 \$71,609 \$46,007 \$8,400 \$9,781 \$18,181 \$125 \$18,306 MEMBERS -0.83 -24.39 -87.50 366.67 \$44.44 12.29	\$74,207 \$36,838 \$10,000 \$4,869 \$14,869 \$1,588 \$16,457 13.48 \$85,842 \$139,770 \$10,100 \$4,537 \$14,637 \$1,013 \$15,650 11.77 \$90,982 \$16,934 \$10,000 \$5,421 \$15,421 \$2,241 \$17,662 10.99 \$69,269 \$22,482 \$10,000 \$3,642 \$13,642 \$1,167 \$14,809 14.44 \$63,770 \$38,096 \$10,000 \$6,006 \$16,006 \$1,375 \$17,381 15.68 \$75,267 \$18,173 \$10,500 \$5,776 \$16,276 \$912 \$17,188 13.95 \$78,941 \$18,090 \$13,336 \$2,291 \$15,627 \$1,584 \$17,211 16.89 \$70,620 \$33,395 \$10,000 \$530 \$10,530 \$60 \$10,590 14.16 \$65,677 \$30,788 \$8,400 \$3,236 \$11,636 \$625 \$12,261 12.79 \$71,609 \$46,007 \$8,400 \$9,781 \$18,181 \$125 \$18,306 11.73 MEMBERS -24.39	\$74,207 \$36,838 \$10,000 \$4,869 \$14,869 \$1,588 \$16,457 13.48 \$127,502 \$85,842 \$139,770 \$10,100 \$4,537 \$14,637 \$1,013 \$15,650 11.77 \$241,262 \$90,982 \$16,934 \$10,000 \$5,421 \$15,421 \$2,241 \$17,662 10.99 \$125,578 \$69,269 \$22,482 \$10,000 \$3,642 \$13,642 \$1,167 \$14,809 14.44 \$106,560 \$63,770 \$38,096 \$10,000 \$6,006 \$16,006 \$1,375 \$17,381 15.68 \$81,151 \$75,267 \$18,173 \$10,500 \$5,776 \$16,276 \$912 \$17,188 13.95 \$92,455 \$78,941 \$18,090 \$13,336 \$2,291 \$15,627 \$1,584 \$17,211 16.89 \$96,152 \$70,620 \$33,395 \$10,000 \$530 \$10,530 \$60 \$10,590 14.16 \$81,210 \$65,677 \$30,788 \$8,400 \$3,236 \$11,636 \$625 \$12,261 12.79 \$77,938 \$71,609 <td< td=""></td<>





Assoc:	832	Schedule: 0	Raymond Com	munity Church UC	C		Franksville	V	VI 53126	
YEAR	MEMBERS	AVG WEEKLY ATTENDANCE	CHR ED/ FAITH FORM	CONFIRMATION	N COI	NFESSION	TRANSFER OR REAFFIRM	DEATHS OR TRANS OUT	OTHER LOSSES	NET MEMBS ADDS-REMOVED
2012	114	45	18		7	0	2	2	0	7
2013	101	40	15		0	0	5	5	13	-13
2014	98	38	17		1	0	0	4	0	-3
2015	80	40	18		0	0	2	3	17	-18
2016	77	42	24		0	1	2	3	3	-3
2017	72	35	18		1	0	0	6	0	-5
2018	78	34	18	:	2	1	3	0	0	6
2019	78	34	18		0	0	0	0	0	0
2020	86	40	25		6	0	2	0	0	8
2021	79	35	23		0	0	2	7	0	-5
2022	86	45	30		0	11	0	2	2	7
	CURRENT	CAPITAL	-	TOT OTHER	TOTAL	OTHER		BASIC SUPP%		PLEDGES AND
YEAR	EXPENSES	PAYMENTS			OCWM	GIFTS				OFFERINGS
2012	\$67,488	\$12,000	\$3,350	\$501	\$3,851	\$300		4.96	. ,	\$67,393
2013	\$67,847	\$9,725	\$3,067	\$479	\$3,546	\$300		4.52		\$60,375
2014	\$75,009	\$7,335	\$4,200	\$561	\$4,761	\$200		5.60		\$56,492
2015	\$70,810 \$73,212	\$7,336 \$7,510	\$2,614 \$1,250	\$626 \$825	\$3,240 \$2,085	\$300 \$100		3.69 1.71		\$52,010 \$52,000
2016 2017	\$73,313 \$72,410	\$7,510 \$6,549	\$1,250 \$2,400	\$835 \$535	\$2,065 \$2,935	\$100		3.31	. ,	\$52,000 \$51,050
2017	\$65,671	\$0,549 \$0	\$2,400 \$2,450	\$335 \$822	\$2,935 \$3,272	۶240 \$1,000		3.73		\$56,021
2010	\$65,671	\$0 \$0	\$2,450 \$2,450	\$156	\$2,606	\$1,000		3.73		\$00,021 \$0
2010	\$65,418	\$0 \$0	\$1,767	\$457	\$2,224	\$700		2.70		
2020	\$53,215	\$0 \$0	\$0	\$2,217	\$2,217	¢, ec \$(0.00		
2022	\$53,215	\$0	\$2,966	\$1,079	\$4,045	\$0		5.57		\$63,278
% CHANGE	E MEMBERS	AVG WEEKLY ATTENDANCE	CHR ED FAITH FORM			TOTAL OVALS	CURR LOCAL EXPENSES	TOTAL OCWM EX	TOTAL PENDITURE	
2017-2022	19.44	28.57	66.67			-33.33	-26.51	37.82	-24.25	
2012-2022	-24.56	0.00	66.67	7 22.22		100.00	-21.15	5.04	-31.54	





Church#: 862460

Assoc:	824	Schedule: 0	First Congrega	ational UCC			Redgranite	V	/I 54970	
YEAR	MEMBERS	AVG WEEKLY ATTENDANCE	CHR ED/ FAITH FORM	CONFIRMATION	N CO	NFESSION	TRANSFER OR REAFFIRM	DEATHS OR TRANS OUT	OTHER LOSSES	NET MEMBS ADDS-REMOVED
2012	82	39	19		0	0	3	6	0	-3
2013	79	37	7		0	1	0	4	0	-3
2014	78	34	3		0	1	0	2	0	-1
2015	74	35	3		0	0	7	9	2	-4
2016	60	35	3		0	6	1	1	20	-14
2017	61	35	0	:	2	0	2	3	0	1
2018	64	33	0		0	0	4	1	0	3
2019	57	32	0		0	0	0	1	6	-7
2020	56	35	0		0	0	0	1	0	-1
2021	54	14	3		0	3	0	5	0	-2
2022	50	33	0		0	0	0	4	0	-4
YEAR	CURRENT EXPENSES	CAPITAL PAYMENTS	-	TOT OTHER UCC GIVING	TOTAL OCWM	OTHER GIFTS		BASIC SUPP% CURR LOCAL	TOTAL EXPEND	PLEDGES AND OFFERINGS
2012	\$79,689	\$0	\$2,782	\$1,508	\$4,290	\$11,476	\$15,766	3.49	\$95,455	\$77,179
2013	\$83,327	\$0	\$3,403	\$1,560	\$4,963	\$1,022	\$5,985	4.08	\$89,312	\$80,998
2014	\$84,584	\$0	\$2,894	\$1,106	\$4,000	\$978	\$4,978	3.42	\$89,562	\$62,908
2015	\$72,518	\$0	\$3,176	\$1,062	\$4,238	\$2,076	\$6,314	4.38	\$78,832	\$65,940
2016	\$97,566	\$0	\$3,000	\$4,059	\$7,059	\$0	\$7,059	3.07	\$104,625	\$74,904
2017	\$97,566	\$0	\$2,974	\$4,968	\$7,942	\$1,289		3.05	\$106,797	\$53,066
2018	\$97,566	\$0	\$3,596	\$1,780	\$5,376	\$0		3.69	\$102,942	
2019	\$56,780	\$0	\$3,330	\$1,263	\$4,593	\$344		5.86	\$61,717	\$76,987
2020	\$75,198	\$0	\$3,725	\$2,640	\$6,365	\$4,545		4.95	\$86,108	\$73,237
2021	\$63,028	\$0	\$3,200	\$20	\$3,220	\$4,625		5.08	\$70,873	\$66,976
2022	\$69,282	\$0	\$2,620	\$572	\$3,192	\$500	\$3,692	3.78	\$72,974	\$59,080
% CHANGE			CHR ED FAITH FOR	M ADDITIONS		OVALS	CURR LOCAL EXPENSES		TOTAL PENDITURE	
2017-2022	-18.03		0.0			33.33	-28.99	-59.81	-31.67	
2012-2022	-39.02	-15.38	-100.0	-100.00		-33.33	-13.06	-25.59	-23.55	





Assoc:	836	Schedule: 0	First United Ch	urch of Christ			Reeseville	V	VI 53579	
YEAR	MEMBERS	AVG WEEKLY ATTENDANCE	CHR ED/ FAITH FORM	CONFIRMATION	N CONFE	SSION	TRANSFER OR REAFFIRM	DEATHS OR TRANS OUT	OTHER LOSSES	NET MEMBS ADDS-REMOVED
2012	33	8	5	(C	0	0	0	2	-2
2013	31	7	5	(C	0	0	2	0	-2
2014	25	7	5	(C	0	0	3	3	-6
2015	24	10	5	(C	0	0	1	0	-1
2016	24	10	5	(C	0	0	0	0	0
2017	28	16	0	4	4	0	0	0	0	4
2018	28	10	0	(0	0	0	0	0	0
2019	28	10	0	(C	0	0	0	0	0
2020	26	10	0	(C	0	0	1	1	-2
2021	21	8	0	(0	0	0	0	4	-4
2022	20	10	0	(C	0	0	0	0	0
	CURRENT	CAPITAL	-	OT OTHER	TOTAL	OTHER		BASIC SUPP%		PLEDGES AND
YEAR	EXPENSES	PAYMENTS		CC GIVING	OCWM	GIFTS			TOTAL EXPEND	OFFERINGS
2012	\$82,000	\$0	\$1,000	\$266	\$1,266	\$0		1.22	. ,	
2013	\$45,468	\$0	\$1,000	\$236	\$1,236	\$0		2.20		\$34,123
2014	\$53,000	\$0	\$1,000	\$25	\$1,025	\$0		1.89		\$21,000
2015	\$53,000	\$0 \$0	\$1,000	\$155	\$1,155	\$0		1.89		\$21,000
2016	\$53,000	\$0 \$0	\$1,000	\$300	\$1,300	\$0		1.89		\$0
2017	\$30,900	\$0 \$0	\$1,000	\$10 ¢oc	\$1,010	\$126		3.24		\$26,000
2018 2019	\$30,900 \$37,700	\$0 \$0	\$1,000 \$1,000	\$95	\$1,095	\$0 ¢0		3.24		\$21,000
2019	\$27,700 \$28,000	\$0 \$0	\$1,000 \$1,000	\$118 \$0	\$1,118 \$1,000	\$0 \$0		3.61 3.57		\$0 \$0
2020	\$28,000 \$6,422	\$0 \$0	\$1,000 \$0	\$0 \$156	\$1,000 \$156	\$0 \$0		0.00		\$0 \$400
2021	\$33,000	\$0 \$0	\$0 \$0	\$130 \$0	\$130 \$0	\$0 \$0		0.00		\$26,000
% CHANGE		AVG WEEKLY	CHR ED	TOTAL	TO REMOV		CURR LOCAL EXPENSES	TOTAL OCWM EX	TOTAL PENDITURE	
2017-2022	-28.57	-37.50	0.00	-100.00	(00.0	6.80	-100.00	3.01	
2012-2022	-39.39	25.00	-100.00	0.00	-100	00.0	-59.76	-100.00	-60.37	





Church#: 862490

Assoc:	828	Schedule: 0	First Congrega	tional UCC			Rhinelander	١	VI 54501	
YEAR	MEMBERS	AVG WEEKLY ATTENDANCE	CHR ED/ FAITH FORM	CONFIRMATIO	N CO	NFESSION	TRANSFER OR REAFFIRM	DEATHS OR TRANS OUT	OTHER LOSSES	NET MEMBS ADDS-REMOVED
2012	346	100	20		0	7	0	2	136	-131
2013	274	81	28		0	1	2	8	67	-72
2014	280	76	32		0	9	0	3	0	6
2015	276	70	40		0	0	2	5	1	-4
2016	272	72	25		0	2	4	10	0	-4
2017	268	71	19		0	2	0	6	0	-4
2018	270	79	20		0	12	2	12	0	2
2019	257	77	20		3	9	0	2	24	-14
2020	245	74	20		0	4	0	18	0	-14
2021	226	37	0		0	0	0	6	13	-19
2022	198	37	10		0	0	0	10	18	-28
YEAR	CURRENT EXPENSES	CAPITAL PAYMENTS	-	TOT OTHER JCC GIVING	TOTAL OCWM	OTHER GIFTS		BASIC SUPP% CURR LOCAL	, TOTAL EXPEND	PLEDGES AND OFFERINGS
2012	\$194,080	\$0	\$22,367	\$2,570	\$24,937	\$2,550	\$27,487	11.52	\$221,567	\$213,695
2013	\$193,855	\$0	\$17,949	\$3,443	\$21,392	\$4,421	\$25,813	9.26	\$	\$203,538
2014	\$101,483	\$0	\$12,420	\$4,142	\$16,562	\$5,864	\$22,426	12.24	\$123,909	\$160,078
2015	\$180,777	\$0	\$14,000	\$1,568	\$15,568	\$4,369	\$19,937	7.74	\$200,714	\$156,505
2016	\$162,404	\$0	\$12,000	\$3,625	\$15,625	\$1,951	\$17,576	7.39	9 \$179,980	\$180,098
2017	\$155,850	\$0	\$12,833	\$3,028	\$15,861	\$3,552	\$19,413	8.23		\$172,974
2018	\$169,111	\$0	\$16,333	\$4,513	\$20,846	\$1,020		9.66		\$149,666
2019	\$187,549	\$0	\$14,000	\$3,044	\$17,044	\$4,857		7.46	. ,	\$197,933
2020	\$199,101	\$0	\$14,000	\$901	\$14,901	\$2,181		7.03		\$186,702
2021	\$181,659	\$0	\$14,000	\$1,575	\$15,575	\$1,000		7.7	. ,	\$177,623
2022	\$188,185	\$0	\$14,000	\$2,198	\$16,198	\$1,000	\$17,198	7.44	\$205,383	\$171,120
% CHANGE	MEMBERS	AVG WEEKLY ATTENDANCE	CHR ED FAITH FORM	ADDITIONS	REM	IOVALS	CURR LOCAL EXPENSES		TOTAL PENDITURE	
2017-2022	-26.12	-47.89	-47.3			366.67	20.75	2.12	17.19	
2012-2022	-42.77	-63.00	-50.0	0 -100.00		-79.71	-3.04	-35.04	-7.30	

ELEVEN YEAR CHURCH PROFILE BASED ON DATA REPORTED IN UCC YEARBOOKS



Church#: 862530

Assoc:	824	Schedule: 0	First Congrega	tional Church of R	ipon UCC		Ripon	V	/I 54971	
YEAR	MEMBERS	AVG WEEKLY ATTENDANCE	CHR ED/ FAITH FORM	CONFIRMATIO	N COI	NFESSION	TRANSFER OR REAFFIRM	DEATHS OR TRANS OUT	OTHER LOSSES	NET MEMBS ADDS-REMOVED
2012	103	51	37		0	0	0	7	0	-7
2013	103	51	37		0	0	0	0	0	0
2014	112	55	0		7	0	6	4	0	9
2015	122	58	40		7	13	0	1	0	19
2016	120	65	40		0	0	0	0	2	-2
2017	128	68	42		0	10	0	2	0	8
2018	128	68	42		0	0	0	0	0	0
2019	134	66	62		3	0	5	2	2	4
2020	135	60	35		0	0	4	2	1	1
2021	137	60	55		0	11	0	9	0	2
2022	133	57	30		0	0	6	4	0	2
YEAR	CURRENT EXPENSES	CAPITAL PAYMENTS		TOT OTHER	TOTAL OCWM	OTHER GIFTS		BASIC SUPP% CURR LOCAL	TOTAL EXPEND	PLEDGES AND OFFERINGS
2012	\$156,258	\$179,934	\$7,365	\$1,719	\$9,084	\$2,606		4.71	\$347,882	\$132,857
2013	\$156,258	\$0	\$4,913	\$2,456	\$7,369	\$0	\$7,369	3.14	\$163,627	\$0
2014	\$156,258	\$0	\$3,250	\$1,661	\$4,911	\$0	\$4,911	2.08	\$161,169	\$0
2015	\$172,655	\$0	\$18,983	\$30,890	\$49,873	\$1,823	\$51,696	10.99	\$224,351	\$160,214
2016	\$176,191	\$17,847	\$8,299	\$20,667	\$28,966	\$2,000	\$30,966	4.71	\$225,004	\$170,991
2017	\$183,303	\$252,568	\$16,081	\$3,539	\$19,620	\$604	\$20,224	8.77	\$203,527	\$192,525
2018	\$193,183	\$138,135	\$12,188		\$15,763	\$0		6.31	\$208,946	\$147,889
2019	\$221,800	\$38,000	\$15,296	\$9,226	\$24,522	\$0	\$24,522	6.90	\$246,322	
2020	\$160,466	\$0	\$0		\$12,934	\$0	\$12,934	0.00		\$173,234
2021	\$234,956	\$12,274	\$18,002	\$22,291	\$40,293	\$0	\$40,293	7.66	\$275,249	\$149,288
2022	\$203,094	\$0	\$10,000	\$2,860	\$12,860	\$21,245	\$34,105	4.92	\$237,199	\$198,143
% CHANGE			CHR ED FAITH FORM	ADDITIONS		OVALS	CURR LOCAL EXPENSES		TOTAL PENDITURE	
2017-2022	3.91	-16.18	-28.57			100.00	10.80	-34.45	16.54	
2012-2022	29.13	11.76	-18.92	2 0.00		-42.86	29.97	41.57	-31.82	

ELEVEN YEAR CHURCH PROFILE BASED ON DATA REPORTED IN UCC YEARBOOKS



Church#: 862540

Assoc:	824	Schedule: 0	Our Saviour's	UCC			Ripon	٧	/I 54971	
YEAR	MEMBERS	AVG WEEKLY ATTENDANCE	CHR ED/ FAITH FORM	CONFIRMATIO	N CO	NFESSION	TRANSFER OR REAFFIRM	DEATHS OR TRANS OUT	OTHER LOSSES	NET MEMBS ADDS-REMOVED
2012	534	203	73		6	0	13	18	3	-2
2013	536	200	53		6	8	0	12	0	2
2014	534	151	44		6	0	4	12	0	-2
2015	513	157	41		6	0	0	27	0	-21
2016	499	145	52		3	0	0	17	0	-14
2017	480	133	37		2	0	2	18	5	-19
2018	470	120	40		4	0	5	19	0	-10
2019	460	119	29		2	0	2	14	0	-10
2020	453	117	27		3	0	0	10	0	-7
2021	448	33	18		2	0	2	9	0	-5
2022	437	33	13		1	0	2	14	0	-11
YEAR	CURRENT EXPENSES	CAPITAL PAYMENTS	-	TOT OTHER UCC GIVING	TOTAL OCWM	OTHER GIFTS		BASIC SUPP% CURR LOCAL	TOTAL EXPEND	PLEDGES AND OFFERINGS
2012	\$212,548	\$14,640	\$18,110	\$2,686	\$20,796	\$0		8.52		\$229,542
2013	\$238,354	\$4,392	\$15,462	\$2,545	\$18,007	\$16,831		6.49		\$195,181
2014	\$239,422	\$51,546	\$17,824	\$13,610	\$31,434	\$1,000		7.44	\$323,402	\$194,680
2015	\$236,925	\$0	\$14,730	\$27,670	\$42,400	\$1,000	\$43,400	6.22	\$280,325	\$205,614
2016	\$247,900	\$58,873	\$18,591	\$15,891	\$34,482	\$750	\$35,232	7.50	\$342,005	\$189,180
2017	\$241,896	\$67,073	\$14,918	\$2,278	\$17,196	\$1,972	\$19,168	6.17	\$261,064	\$179,109
2018	\$247,295	\$0	\$15,355	\$1,931	\$17,286	\$1,550	\$18,836	6.21	\$266,131	\$184,009
2019	\$260,831	\$0	\$15,789	\$715	\$16,504	\$1,000	\$17,504	6.05	\$278,335	\$197,006
2020	\$366,036	\$0	\$13,802	\$16,060	\$29,862	\$0	\$29,862	3.77	\$395,898	\$191,282
2021	\$256,815	\$0	\$10,568	\$4,185	\$14,753	\$0	\$14,753	4.12	\$271,568	\$180,210
2022	\$460,542	\$0	\$13,961	\$14,650	\$28,611	\$0	\$28,611	3.03	\$489,153	\$84,281
% CHANGE	MEMBERS	AVG WEEKLY ATTENDANCE	CHR EI FAITH FOR		REM	TOTAL IOVALS	CURR LOCAL EXPENSES	TOTAL OCWM EX	TOTAL PENDITURE	
2017-2022	-8.96	-75.19	-64.8	-25.00		-39.13	90.39	66.38	87.37	
2012-2022	-18.16	-83.74	-82.1	9 -84.21		-33.33	116.68	37.58	97.25	





Church#: 862550

Assoc:	828	Schedule: 0	First Congrega	tional UCC			River Falls	W	/I 54022	
YEAR	MEMBERS	AVG WEEKLY ATTENDANCE	CHR ED/ FAITH FORM	CONFIRMATIO	N CO	NFESSION	TRANSFER OR REAFFIRM	DEATHS OR TRANS OUT	OTHER LOSSES	NET MEMBS ADDS-REMOVED
2012	602	240	155		0	10	26	5	0	31
2013	575	295	164	1	7	8	20	3	69	-27
2014	590	295	185	1	1	0	11	7	0	15
2015	608	259	105		9	3	30	12	12	18
2016	611	250	120	1	3	0	4	14	0	3
2017	634	260	130	1	2	10	10	9	0	23
2018	644	255	114	1	2	2	2	6	0	10
2019	653	240	112		8	14	0	13	0	9
2020	657	240	110	1	1	8	0	15	0	4
2021	652	150	110	1	1	0	0	16	0	-5
2022	660	150	100		5	8	0	5	0	8
YEAR	CURRENT EXPENSES	CAPITAL PAYMENTS	-	TOT OTHER JCC GIVING	TOTAL OCWM	OTHER GIFTS		BASIC SUPP% CURR LOCAL	TOTAL EXPEND	PLEDGES AND OFFERINGS
2012	\$317,000	\$107,040	\$24,136	\$28,058	\$52,194	\$29,600		7.61	\$505,834	\$0
2013	\$366,000	\$287,000	\$25,000	\$12,811	\$37,811	\$21,450		6.83	\$712,261	\$598,000
2014	\$352,000	\$102,000	\$26,500	\$35,164	\$61,664	\$32,500	\$94,164	7.53	\$548,164	\$469,000
2015	\$404,000	\$106,800	\$27,000	\$38,479	\$65,479	\$29,800	\$95,279	6.68	\$606,079	\$480,000
2016	\$379,000	\$105,600	\$28,000	\$9,123	\$37,123	\$31,491	\$68,614	7.39	\$553,214	\$398,000
2017	\$332,000	\$93,600	\$28,500	\$29,301	\$57,801	\$41,000	\$98,801	8.58	\$430,801	\$425,456
2018	\$345,000	\$99,840	\$29,000	\$26,219	\$55,219	\$64,500	\$119,719	8.41	\$464,719	\$447,000
2019	\$345,000	\$98,400	\$29,000	\$34,859	\$63,859	\$45,000		8.41	\$453,859	\$482,763
2020	\$320,000	\$39,600	\$30,000	\$25,400	\$55,400	\$82,150		9.38	\$457,550	\$461,617
2021	\$356,000	\$40,000	\$22,000	\$38,000	\$60,000	\$88,000		6.18		\$470,204
2022	\$50,800	\$20,000	\$23,000	\$35,000	\$58,000	\$65,000	\$123,000	45.28	\$173,800	\$498,908
% CHANGE		AVG WEEKLY ATTENDANCE	CHR ED FAITH FORM	ADDITIONS	REM	OVALS	CURR LOCAL EXPENSES		TOTAL PENDITURE	
2017-2022	4.10		-23.08			-44.44	-84.70	0.34	-59.66	
2012-2022	9.63	-37.50	-35.48	-63.89		0.00	-83.97	11.12	-65.64	

ELEVEN YEAR CHURCH PROFILE BASED ON DATA REPORTED IN UCC YEARBOOKS



Assoc:	828	Schedule: 0	Roberts Congre	egational UCC			Roberts		WI 54023	
YEAR	MEMBERS	AVG WEEKLY ATTENDANCE	CHR ED/ FAITH FORM	CONFIRMATIO	N COI	NFESSION	TRANSFER OR REAFFIRM	DEATHS OF TRANS OUT		NET MEMBS ADDS-REMOVED
2012	262	98	45		9	8	0	5	0	12
2013	245	112	30		0	21	8	3	43	-17
2014	231	99	28	:	5	4	0	6	17	-14
2015	231	99	28		0	0	0	C	0	0
2016	210	74	30		0	0	0	2	19	-21
2017	208	74	22		0	6	0	8	0	-2
2018	215	75	31		0	0	11	4	0	7
2019	216	74	34		0	0	6	5	0	1
2020	214	22	34		0	0	0	2	0	-2
2021	205	51	21	:	3	0	0	6	6	-9
2022	173	44	53	:	3	0	5	7	33	-32
	CURRENT	CAPITAL	-	TOT OTHER	TOTAL	OTHER		BASIC SUPP		PLEDGES AND
YEAR	EXPENSES	PAYMENTS		ICC GIVING	OCWM	GIFTS			L TOTAL EXPEND	
2012	\$145,678	\$109,465	\$3,500	\$330	\$3,830	\$C		2.4		\$209,732
2013	\$204,908	\$112,219	\$2,013	\$643	\$2,656	\$C	\$2,656	0.9	8 \$319,783	\$241,285
2014	\$125,941	\$110,761	\$2,000	\$415	\$2,415	\$C	\$2,415	1.5	9 \$239,117	\$191,776
2015	\$125,941	\$0	\$2,400	\$544	\$2,944	\$C	\$2,944	1.9	1 \$128,885	\$0
2016	\$126,374	\$88,500	\$3,000	\$1,559	\$4,559	\$C	\$4,559	2.3	7 \$219,433	\$174,660
2017	\$114,507	\$88,500	\$3,050	\$424	\$3,474	\$5,004	\$8,478	2.6	6 \$122,985	\$171,678
2018	\$196,499	\$88,500	\$3,000	\$5,149	\$8,149	\$3,484	\$11,633	1.5	3 \$208,132	\$193,709
2019	\$187,247	\$88,500	\$3,000	\$3,935	\$6,935	\$3,167	\$10,102	1.6	0 \$197,349	\$150,442
2020	\$202,917	\$38,419	\$3,000	\$290	\$3,290	\$3,967	\$7,257	1.4	8 \$210,174	\$118,304
2021	\$245,132	\$108,455	\$3,210	\$4,431	\$7,641	\$964	\$8,605	1.3	1 \$253,737	\$199,632
2022	\$254,418	\$88,500	\$3,000	\$4,338	\$7,338	\$1,034	\$8,372	1.1	8 \$262,790	\$193,919
% CHANGE	E MEMBERS	AVG WEEKLY ATTENDANCE	CHR ED FAITH FORM			TOTAL OVALS	CURR LOCAL EXPENSES	TOTAL OCWM E	TOTAL KPENDITURE	
2017-2022	-16.83		140.91			400.00	122.19	111.23	113.68	
2012-2022	-33.97	-55.10	17.78	-52.94		700.00	74.64	91.59	1.47	





Assoc:	824	Schedule: 0	United Church	of Christ			Rosendale	V	VI 54974	
YEAR	MEMBERS	AVG WEEKLY ATTENDANCE	CHR ED/ FAITH FORM	CONFIRMATION	N CON	IFESSION	TRANSFER OR REAFFIRM	DEATHS OR TRANS OUT	OTHER LOSSES	NET MEMBS ADDS-REMOVED
2012	197	55	8		0	0	0	0	0	0
2013	190	55	11		0	0	0	2	5	-7
2014	189	55	23		0	0	0	1	0	-1
2015	193	60	18		0	7	0	3	0	4
2016	198	65	20	:	3	3	0	1	0	5
2017	197	52	15		0	0	0	1	0	-1
2018	198	48	13	:	3	0	0	2	0	1
2019	197	57	13		0	0	0	1	0	-1
2020	190	15	6		0	0	0	7	0	-7
2021	190	25	10		1	0	0	1	0	0
2022	184	35	0		0	0	0	6	0	-6
YEAR	CURRENT EXPENSES	CAPITAL PAYMENTS	-	TOT OTHER JCC GIVING	TOTAL OCWM	OTHEF GIFTS		BASIC SUPP% CURR LOCAL	TOTAL EXPEND	PLEDGES AND OFFERINGS
2012	\$74,924	\$0	\$1,600	\$1,756	\$3,356	\$0	\$3,356	2.14	\$78,280	\$0
2013	\$58,520	\$0	\$1,600	\$3,220	\$4,820	\$2,546	\$ \$7,366	2.73	\$65,886	\$68,261
2014	\$67,921	\$0	\$2,000	\$900	\$2,900	\$1,540	\$4,440	2.94	\$72,361	\$67,777
2015	\$79,649	\$20,566	\$2,500	\$5,947	\$8,447	\$406	\$8,853	3.14	\$109,068	\$67,937
2016	\$85,595	\$0	\$2,500	\$4,450	\$6,950	\$0	\$6,950	2.92	\$92,545	\$67,892
2017	\$78,707	\$0	\$2,500	\$368	\$2,868	\$1,774		3.18		\$69,158
2018	\$78,859	\$0	\$2,500	\$3,771	\$6,271	\$0		3.17		\$70,687
2019	\$79,877	\$0	\$2,550	\$356	\$2,906	\$0		3.19		\$68,324
2020	\$74,923	\$0	\$2,550	\$0	\$2,550	\$0		3.40		\$68,153
2021	\$79,315	\$0	\$2,500	\$0	\$2,500	\$0	. ,	3.15		\$65,014
2022	\$82,530	\$0	\$2,500	\$2,505	\$5,005	\$0) \$5,005	3.03	\$87,535	\$62,990
% CHANGE	E MEMBERS	AVG WEEKLY ATTENDANCE	CHR ED FAITH FORM			TOTAL OVALS	CURR LOCAL EXPENSES	TOTAL OCWM EX	TOTAL PENDITURE	
2017-2022	-6.60		-100.0			500.00	4.86	74.51	5.02	
2012-2022	-6.60	-36.36	-100.0	0 0.00		0.00	10.15	49.14	11.82	



ELEVEN YEAR CHURCH PROFILE BASED ON DATA REPORTED IN UCC YEARBOOKS

Church#: 862600

Assoc:	828	Schedule: 0	Community U	ICC		Saint Germa	in V	VI 54558	
YEAR	MEMBERS	AVG WEEKLY ATTENDANCE	CHR ED/ FAITH FORM	CONFIRMATION	CONFESSION	TRANSFER OR REAFFIRM	DEATHS OR TRANS OUT	OTHER LOSSES	NET MEMBS ADDS-REMOVED
2012	162	100	25	3	6	0	3	4	2
2013	137	61	21	0	0	0	9	16	-25
2014	128	50	17	0	1	0	4	6	-9
2015	133	57	25	0	0	9	4	0	5
2016	136	57	29	0	0	5	2	0	3
2017	116	52	25	0	0	3	5	18	-20
2018	113	47	34	3	0	0	6	0	-3
2019	90	42	21	0	0	2	7	18	-23
2020	94	31	14	0	0	4	0	0	4
2021	89	25	10	0	0	0	5	0	-5
2022	90	25	11	0	0	2	1	0	1
VEAD			BASIC		OTAL OTHER		BASIC SUPP%		
YEAR	EXPENSES	PAYMENTS	SUPPORT		CWM GIFTS				OFFERINGS
2012	\$155,479	\$0	\$6,420		57,608 \$71		4.13		\$89,424
2013	\$165 038	02	\$6 504	\$747 4	CT 251 \$1 48	6 \$8,737	3 02	\$174 675	\$110 812

ILAR	EAFENSES	PATIVIENTS	SUFFURI			GILIS		CORR LOCAL	IUTAL EXPEND	OFFERINGS
2012	\$155,479	\$0	\$6,420	\$1,188	\$7,608	\$710	\$8,318	4.13	\$163,797	\$89,424
2013	\$165,938	\$0	\$6,504	\$747	\$7,251	\$1,486	\$8,737	3.92	\$174,675	\$119,812
2014	\$113,414	\$0	\$6,504	\$160	\$6,664	\$5,935	\$12,599	5.73	\$126,013	\$108,875
2015	\$127,556	\$0	\$4,367	\$8,867	\$13,234	\$11,670	\$24,904	3.42	\$152,460	\$125,737
2016	\$116,690	\$0	\$4,020	\$1,094	\$5,114	\$916	\$6,030	3.45	\$122,720	\$126,755
2017	\$154,996	\$0	\$4,070	\$1,452	\$5,522	\$5,931	\$11,453	2.63	\$166,449	\$134,164
2018	\$142,189	\$0	\$4,404	\$912	\$5,316	\$6,780	\$12,096	3.10	\$154,285	\$132,027
2019	\$112,475	\$0	\$4,404	\$1,506	\$5,910	\$3,818	\$9,728	3.92	\$122,203	\$132,278
2020	\$120,673	\$0	\$4,836	\$525	\$5,361	\$5,094	\$10,455	4.01	\$131,128	\$148,748
2021	\$123,945	\$0	\$4,600	\$0	\$4,600	\$7,549	\$12,149	3.71	\$136,094	\$134,010
2022	\$142,498	\$0	\$4,750	\$70	\$4,820	\$3,666	\$8,486	3.33	\$150,984	\$137,839
		AVG WEEKLY	CHR E	D/ TOTAL	٦	TOTAL	CURR LOCAL	TOTAL	TOTAL	
% CHANGE	MEMBERS	ATTENDANCE	FAITH FOR	M ADDITIONS	REMO	OVALS	EXPENSES	OCWM EX	PENDITURE	
2017-2022	-22.41	-51.92	-56.0	-33.33		-95.65	-8.06	-12.71	-9.29	
2012-2022	-44.44	-75.00	-56.0	-77.78		-85.71	-8.35	-36.65	-7.82	

ELEVEN YEAR CHURCH PROFILE BASED ON DATA REPORTED IN UCC YEARBOOKS




Assoc:	836	Schedule: 0	First United Cl	hurch of Christ			Sauk City	V	VI 53583	
YEAR	MEMBERS	AVG WEEKLY ATTENDANCE	CHR ED/ FAITH FORM	CONFIRMATIO	N CO	NFESSION	TRANSFER OR REAFFIRM	DEATHS OR TRANS OUT	OTHER LOSSES	NET MEMBS ADDS-REMOVED
2012	473	150	77		7	9	0	8	0	8
2013	461	135	78		4	2	0	16	0	-10
2014	464	139	82		8	0	2	7	0	3
2015	459	125	76		9	2	2	9	9	-5
2016	456	130	78		4	2	0	9	0	-3
2017	452	130	82		9	0	0	13	0	-4
2018	450	130	62		9	2	0	7	6	-2
2019	327	125	59		8	4	0	12	123	-123
2020	325	126	59		7	5	0	14	0	-2
2021	327	40	27		4	0	0	2	0	2
2022	327	40	27		0	0	0	0	0	0
YEAR	CURRENT EXPENSES	CAPITAL PAYMENTS	-	TOT OTHER UCC GIVING	TOTAL OCWM	OTHER GIFTS		BASIC SUPP% CURR LOCAL	TOTAL EXPEND	PLEDGES AND OFFERINGS
2012	\$159,958	\$21,534	\$19,317	\$1,659	\$20,976	\$1,754		12.08		\$196,088
2013	\$166,556	\$11,595	\$19,414	\$1,327	\$20,741	\$2,330	\$23,071	11.66	\$201,222	\$186,540
2014	\$220,267	\$0	\$19,203	\$1,428	\$20,631	\$1,390	\$22,021	8.72	\$242,288	\$200,608
2015	\$203,150	\$0	\$19,350	\$2,217	\$21,567	\$1,664	\$23,231	9.52	\$226,381	\$196,200
2016	\$214,910	\$0	\$19,311	\$7,895	\$27,206	\$0	\$27,206	8.99	\$242,116	\$195,000
2017	\$208,175	\$0	\$19,340	\$8,751	\$28,091	\$2,463	\$30,554	9.29	\$238,729	\$186,376
2018	\$212,670	\$0	\$19,128	\$20,353	\$39,481	\$1,850		8.99	\$254,001	\$182,000
2019	\$214,375	\$0	\$18,000	\$730	\$18,730	\$4,516		8.40		\$198,657
2020	\$215,920	\$0	\$18,000	\$749	\$18,749	\$4,516		8.34		\$198,182
2021	\$223,926	\$0	\$18,325	\$15,525	\$33,850	\$0		8.18		\$173,191
2022	\$223,926	\$0	\$6,325	\$462	\$6,787	\$0	\$6,787	2.82	\$230,713	\$0
% CHANGE			CHR EI FAITH FORI	M ADDITIONS	REM	IOVALS	CURR LOCAL EXPENSES		TOTAL PENDITURE	
2017-2022	-27.65		-67.0			-100.00	7.57	-75.84	-3.36	
2012-2022	-30.87	-73.33	-64.9	-100.00		-100.00	39.99	-67.64	12.97	

ELEVEN YEAR CHURCH PROFILE BASED ON DATA REPORTED IN UCC YEARBOOKS




Assoc:	832	Schedule: 0	Parkside Comr	nunity UCC			Saukville	٧	VI 53080	
YEAR	MEMBERS	AVG WEEKLY ATTENDANCE	CHR ED/ FAITH FORM	CONFIRMATIO	N CO	NFESSION	TRANSFER OR REAFFIRM	DEATHS OR TRANS OUT	OTHER LOSSES	NET MEMBS ADDS-REMOVED
2012	197	103	0		0	0	0	0	0	0
2013	202	65	30		2	0	7	4	0	5
2014	208	80	37		2	2	5	3	0	6
2015	199	56	35		0	0	3	12	0	-9
2016	110	56	35		0	0	0	0	0	0
2017	120	38	15		4	0	0	4	0	0
2018	118	39	9		0	0	4	6	0	-2
2019	94	33	12		0	0	2	2	24	-24
2020	90	32	12		0	0	0	4	0	-4
2021	90	29	10		0	0	3	2	1	0
2022	94	28	14		5	0	0	2	1	2
YEAR	CURRENT EXPENSES	CAPITAL PAYMENTS		TOT OTHER JCC GIVING	TOTAL OCWM	OTHER GIFTS		BASIC SUPP% CURR LOCAL	TOTAL EXPEND	PLEDGES AND OFFERINGS
2012	\$159,880	\$0	\$10,249	\$2,294	\$12,543	\$C		6.41		
2013	\$173,313	\$0	\$9,238	\$4,213	\$13,451	\$3,056	\$\$16,507	5.33	\$189,820	\$164,049
2014	\$169,009	\$6,264	\$8,178	\$4,619	\$12,797	\$1,643	3 \$14,440	4.84	\$189,713	\$170,970
2015	\$169,428	\$0	\$6,670	\$1,100	\$7,770	\$6,308	\$14,078	3.94	\$183,506	\$170,447
2016	\$169,428	\$0	\$1,508	\$1,792	\$3,300	\$C	\$3,300	0.89	\$172,728	\$0
2017	\$108,822	\$0	\$2,548	\$3,229	\$5,777	\$6,374	\$12,151	2.34	\$120,973	\$0
2018	\$147,418	\$0	\$3,964	\$2,582	\$6,546	\$3,221	\$9,767	2.69	. ,	\$51,920
2019	\$138,048	\$0	\$4,056	\$1,956	\$6,012	\$8,402	2 \$14,414	2.94	\$152,462	\$88,829
2020	\$138,048	\$0	\$3,630	\$1,118	\$4,748	\$3,226		2.63		
2021	\$135,888	\$0	\$3,541	\$1,191	\$4,732	\$6,912		2.61		
2022	\$128,315	\$0	\$3,495	\$1,000	\$4,495	\$6,482	2 \$10,977	2.72	\$139,292	\$65,284
% CHANGE	MEMBERS	AVG WEEKLY ATTENDANCE	CHR ED FAITH FORM		REM	TOTAL IOVALS	CURR LOCAL EXPENSES	TOTAL OCWM EX	TOTAL PENDITURE	
2017-2022	-21.67	-26.32	-6.6			-25.00	17.91	-22.19	15.14	
2012-2022	-52.28	-72.82	0.0	0 0.00		0.00	-19.74	-64.16	-19.21	





Assoc:	828	Schedule: 0	Peace United	Church of Christ			Schofield	١	VI 54476	
YEAR	MEMBERS	AVG WEEKLY ATTENDANCE	CHR ED/ FAITH FORM	CONFIRMATIO	N CO	NFESSION	TRANSFER OR REAFFIRM	DEATHS OR TRANS OUT	OTHER LOSSES	NET MEMBS ADDS-REMOVED
2012	253	111	46		5	10	0	10	52	-47
2013	250	102	46		3	1	3	9	1	-3
2014	247	111	37		6	0	2	11	0	-3
2015	233	86	26		6	3	0	23	0	-14
2016	212	82	60		5	1	0	27	4	-25
2017	202	80	79		6	0	1	6	11	-10
2018	212	74	72		4	0	6	0	0	10
2019	215	86	60		3	0	7	7	0	3
2020	217	62	60		2	0	5	4	1	2
2021	218	24	54		2	0	3	4	0	1
2022	212	24	54		4	0	0	11	0	-7
YEAR	CURRENT EXPENSES	CAPITAL PAYMENTS	-	TOT OTHER JCC GIVING	TOTAL OCWM	OTHER GIFTS		BASIC SUPP% CURR LOCAI	, TOTAL EXPEND	PLEDGES AND OFFERINGS
2012	\$245,642	\$0	\$12,592	\$926	\$13,518	\$2,010		5.13	8 \$261,170	\$188,792
2013	\$241,509	\$0	\$11,139	\$1,894	\$13,033	\$2,190	\$15,223	4.6	\$256,732	\$188,582
2014	\$347,189	\$0	\$10,907	\$2,025	\$12,932	\$2,748	\$15,680	3.14	\$362,869	\$174,662
2015	\$297,945	\$8,178	\$9,880	\$120	\$10,000	\$0	\$10,000	3.32	\$316,123	\$305,500
2016	\$242,304	\$909	\$5,865	\$938	\$6,803	\$130	\$6,933	2.42	\$250,146	\$165,694
2017	\$225,825	\$0	\$5,521	\$4,205	\$9,726	\$268		2.44		\$183,170
2018	\$194,155	\$0	\$6,564		\$13,048	\$887		3.38		
2019	\$194,881	\$0	\$6,886		\$14,470	\$841		3.53		
2020	\$192,334	\$0	\$5,563	\$3,789	\$9,352	\$638		2.89		\$173,627
2021	\$176,579	\$0	\$5,737	\$2,543	\$8,280	\$2,210		3.2		
2022	\$191,872	\$0	\$6,190	\$4,461	\$10,651	\$1,887	\$12,538	3.23	3 \$204,410	\$182,376
% CHANGE		AVG WEEKLY ATTENDANCE	CHR ED FAITH FOR	M ADDITIONS	REN	IOVALS	CURR LOCAL EXPENSES		TOTAL PENDITURE	
2017-2022	4.95		-31.6			-35.29	-15.04	9.51	-13.32	
2012-2022	-16.21	-78.38	17.3	9 -73.33		-82.26	-21.89	-21.21	-21.73	





Assoc:	824	Schedule: 0	Peace United	Church of Christ			Shawano	V	VI 54166	
YEAR	MEMBERS	AVG WEEKLY ATTENDANCE	CHR ED/ FAITH FORM	CONFIRMATIO	N COI	NFESSION	TRANSFER OR REAFFIRM	DEATHS OR TRANS OUT	OTHER LOSSES	NET MEMBS ADDS-REMOVED
2012	300	131	50		0	0	8	15	29	-36
2013	275	125	52		7	0	1	12	21	-25
2014	274	125	52		3	0	5	9	0	-1
2015	261	116	50		3	10	3	2	27	-13
2016	254	101	34		3	0	3	11	2	-7
2017	234	103	38		3	0	7	5	25	-20
2018	229	92	35		6	0	0	5	6	-5
2019	211	83	43		0	0	2	14	6	-18
2020	208	39	20		9	0	1	13	0	-3
2021	182	43	15		0	0	2	7	12	-17
2022	176	64	20		0	0	6	7	6	-7
YEAR	CURRENT EXPENSES	CAPITAL PAYMENTS	-	TOT OTHER JCC GIVING	TOTAL OCWM	OTHER GIFTS		BASIC SUPP% CURR LOCAL	, . TOTAL EXPEND	PLEDGES AND OFFERINGS
2012	\$180,066	\$0	\$8,000	\$2,058	\$10,058	\$5,442		4.44		
2013	\$171,100	\$0	\$10,241	\$1,699	\$11,940	\$3,550	\$15,490	5.99	\$186,590	\$178,934
2014	\$171,479	\$1,976	\$8,766	\$17,835	\$26,601	\$2,955	\$29,556	5.11	\$203,011	\$163,692
2015	\$184,325	\$0	\$8,873	\$19,862	\$28,735	\$4,708	\$33,443	4.81	\$217,768	\$177,773
2016	\$182,855	\$0	\$9,000	\$18,421	\$27,421	\$3,651	\$31,072	4.92	\$213,927	\$166,632
2017	\$187,074	\$0	\$9,037	\$22,352	\$31,389	\$5,690	\$37,079	4.83	\$\$224,153	\$169,295
2018	\$186,486	\$0	\$7,328	\$19,296	\$26,624	\$7,155	\$33,779	3.93	\$\$220,265	\$178,348
2019	\$190,158	\$0	\$4,477	\$5,990	\$10,467	\$2,727		2.35		
2020	\$185,200	\$0	\$7,429	\$1,609	\$9,038	\$2,660		4.01		\$148,593
2021	\$158,541	\$0	\$2,661	\$1,068	\$3,729	\$2,300		1.68		\$128,660
2022	\$182,010	\$0	\$1,943	\$1,261	\$3,204	\$1,839	\$5,043	1.07	\$187,053	\$120,494
% CHANGE	E MEMBERS	AVG WEEKLY ATTENDANCE	CHR ED FAITH FORM			TOTAL OVALS	CURR LOCAL EXPENSES	TOTAL OCWM EX	TOTAL PENDITURE	
2017-2022	-24.79	-37.86	-47.3			-56.67	-2.71	-89.79	-16.55	
2012-2022	-41.33	-51.15	-60.0	0 -25.00		-70.45	1.08	-68.14	-4.35	





Church#: 862670

Assoc:	824	Schedule: 0	Ebenezer UCC	,			Sheboygan	١	VI 53081	
YEAR	MEMBERS	AVG WEEKLY ATTENDANCE	CHR ED/ FAITH FORM	CONFIRMATIO	N COI	NFESSION	TRANSFER OR REAFFIRM	DEATHS OR TRANS OUT	OTHER LOSSES	NET MEMBS ADDS-REMOVED
2012	524	222	295		3	0	16	14	0	5
2013	534	204	323		7	5	11	13	0	10
2014	534	224	297		6	2	7	15	0	0
2015	530	178	160		5	5	0	14	0	-4
2016	363	166	160		5	11	3	12	174	-167
2017	366	154	120		6	10	1	14	0	3
2018	345	149	73		7	6	0	10	24	-21
2019	349	148	55		6	18	0	20	0	4
2020	333	150	54		7	0	0	9	14	-16
2021	284	79	45	1	0	0	1	7	53	-49
2022	279	91	47		4	10	0	8	11	-5
VEAD	CURRENT	CAPITAL	-		TOTAL	OTHER		BASIC SUPP		PLEDGES AND
YEAR 2012	EXPENSES	PAYMENTS				GIFTS		4.54		OFFERINGS
	\$242,079	\$89,775	\$11,000		\$12,050	\$4,692			. ,	
2013	\$239,776	\$63,300	\$11,409		\$17,367	\$3,539		4.76		
2014	\$238,409	\$74,150	\$11,000		\$14,390	\$3,847		4.6		\$220,552
2015	\$233,600	\$63,300	\$11,000		\$15,755	\$0		4.7		\$315,249
2016	\$239,379	\$63,300	\$12,000		\$19,715	\$0		5.01		\$306,417
2017	\$248,418	\$63,300	\$12,600		\$17,394	\$3,000		5.07		
2018	\$218,169	\$579,616	\$12,625	\$2,821	\$15,446	\$5,000	\$20,446	5.79	\$238,615	\$284,343
2019	\$240,429	\$30,048	\$12,600	\$2,938	\$15,538	\$5,000	\$20,538	5.24	\$260,967	\$299,568
2020	\$200,262	\$15,738	\$13,500	\$1,561	\$15,061	\$0	\$15,061	6.74	\$215,323	\$238,577
2021	\$198,451	\$16,882	\$13,500	\$2,287	\$15,787	\$500	\$16,287	6.80	\$214,738	\$224,729
2022	\$220,508	\$15,738	\$13,500	\$1,813	\$15,313	\$8,552	\$23,865	6.12	\$244,373	\$234,073
% CHANGE	E MEMBERS	AVG WEEKLY ATTENDANCE	CHR ED FAITH FORM			TOTAL OVALS	CURR LOCAL EXPENSES	TOTAL OCWM EX	TOTAL PENDITURE	
2017-2022	-23.77	-40.91	-60.83	3 -17.65		35.71	-11.24	-11.96	-9.09	
2012-2022	-46.76	-59.01	-84.0	7 -26.32		35.71	-8.91	27.08	-29.90	



ELEVEN YEAR CHURCH PROFILE BASED ON DATA REPORTED IN UCC YEARBOOKS

Assoc:	824	Schedule: 0	First Congrega	ational UCC			Sheboygan	V	VI 53081	
YEAR	MEMBERS	AVG WEEKLY ATTENDANCE	CHR ED/ FAITH FORM	CONFIRMATIO	N CO	NFESSION	TRANSFER OR REAFFIRM	DEATHS OR TRANS OUT	OTHER LOSSES	NET MEMBS ADDS-REMOVED
2012	520	180	140		7	0	31	5	13	20
2013	509	180	120		8	0	16	10	25	-11
2014	509	220	165		4	11	14	11	19	-1
2015	495	200	165		6	0	18	6	32	-14
2016	477	160	120		7	0	9	4	30	-18
2017	482	160	115		8	0	22	12	14	4
2018	492	179	225	1	0	0	23	13	10	10
2019	490	160	184		0	0	16	5	13	-2
2020	495	147	120		4	0	11	9	1	5
2021	443	90	100		0	0	13	2	64	-53
2022	445	108	100		6	0	28	7	25	2
YEAR	CURRENT EXPENSES	CAPITAL PAYMENTS	-	TOT OTHER UCC GIVING	TOTAL OCWM	OTHER GIFTS		BASIC SUPP%	TOTAL EXPEND	PLEDGES AND OFFERINGS
2012	\$372,541	\$0	\$19,400	\$6,962	\$26,362	\$60,490		5.21		\$345,425
2013	\$380,133	\$0	\$19,400	\$9,313	\$28,713	\$50,618		5.10		\$337,575
2014	\$392,218	\$0	\$19,400	\$8,803	\$28,203	\$43,392		4.95		\$362,590
2015	\$389,074	\$0	\$20,400	\$6,839	\$27,239	\$49,109	\$76,348	5.24	\$465,422	\$389,142
2016	\$386,726	\$300,755	\$21,000	\$47,930	\$68,930	\$56,017	\$124,947	5.43	\$812,428	\$657,840
2017	\$397,995	\$236,835	\$22,000	\$37,696	\$59,696	\$61,231	\$120,927	5.53	\$518,922	\$603,437
2018	\$402,523	\$57,344	\$22,440	\$28,700	\$51,140	\$58,320	\$109,460	5.57	\$511,983	\$570,128
2019	\$408,901	\$18,723	\$22,500	\$31,738	\$54,238	\$54,081	\$108,319	5.50	\$517,220	\$489,371
2020	\$388,044	\$11,315	\$22,860	\$8,037	\$30,897	\$86,789		5.89		\$448,581
2021	\$356,072	\$103,979	\$23,000	\$11,384	\$34,384	\$94,763	\$129,147	6.46	\$485,219	\$458,946
2022	\$416,913	\$1,451	\$23,000	\$13,190	\$36,190	\$103,442	\$139,632	5.52	\$556,545	\$445,563
% CHANGE			CHR ED FAITH FORM	M ADDITIONS		OVALS	CURR LOCAL EXPENSES		TOTAL PENDITURE	
2017-2022	-7.68		-13.0			23.08	4.75	-39.38	7.25	
2012-2022	-14.42	-40.00	-28.5	-10.53		77.78	11.91	37.28	21.15	





Assoc:	824	Schedule: 0	Saint John's U	СС			Sheboygan	V	VI 53081	
YEAR	MEMBERS	AVG WEEKLY ATTENDANCE	CHR ED/ FAITH FORM	CONFIRMATIO	N COI	NFESSION	TRANSFER OR REAFFIRM	DEATHS OR TRANS OUT	OTHER LOSSES	NET MEMBS ADDS-REMOVED
2012	578	212	55		6	3	2	17	47	-53
2013	563	154	47		3	4	0	22	0	-15
2014	560	189	40		2	14	0	11	8	-3
2015	440	151	44		5	0	8	17	116	-120
2016	424	149	29		6	0	0	10	12	-16
2017	423	157	33		7	0	0	8	0	-1
2018	420	139	22		3	0	4	10	0	-3
2019	409	122	26		2	0	0	13	0	-11
2020	403	122	32		0	2	0	8	0	-6
2021	384	57	22		5	0	0	11	13	-19
2022	372	64	18		0	0	3	11	0	-8
YEAR	CURRENT EXPENSES	CAPITAL PAYMENTS	-	TOT OTHER JCC GIVING	TOTAL OCWM	OTHER GIFTS		BASIC SUPP%	TOTAL EXPEND	PLEDGES AND OFFERINGS
2012	\$186,808	\$0	\$9,000		\$11,814	\$8,808		4.82		\$176,032
2013	\$181,080	\$2,210	\$2,431	\$3,994	\$6,425	\$8,497		1.34	\$198,212	\$171,330
2014	\$182,863	\$0	\$7,000	\$770	\$7,770	\$900	\$8,670	3.83	\$191,533	\$172,572
2015	\$192,758	\$0	\$7,000	\$11,800	\$18,800	\$0	\$18,800	3.63	\$211,558	\$182,054
2016	\$191,653	\$0	\$8,000	\$3,350	\$11,350	\$8,165	\$19,515	4.17	\$211,168	\$170,634
2017	\$183,839	\$0	\$8,000	\$10,228	\$18,228	\$8,423	\$26,651	4.35	\$210,490	\$159,777
2018	\$180,069	\$0	\$7,500	\$8,639	\$16,139	\$3,897	\$20,036	4.17	\$200,105	\$163,539
2019	\$211,269	\$0	\$8,000	\$360	\$8,360	\$0		3.79		\$159,475
2020	\$190,297	\$0	\$6,500	\$3,690	\$10,190	\$0		3.42		\$148,369
2021	\$165,138	\$0	\$7,000		\$11,400	\$0		4.24		\$149,756
2022	\$176,563	\$0	\$8,000	\$8,740	\$16,740	\$6,935	\$23,675	4.53	\$200,238	\$165,572
% CHANGE	E MEMBERS	AVG WEEKLY ATTENDANCE	CHR ED FAITH FORM			TOTAL OVALS	CURR LOCAL EXPENSES	TOTAL OCWM EX	TOTAL PENDITURE	
2017-2022	-12.06		-45.4			37.50	-3.96	-8.16	-4.87	
2012-2022	-35.64	-69.81	-67.2	7 -72.73		-82.81	-5.48	41.70	-3.47	





Assoc:	824	Schedule: 0	Saint Paul's UC	CC			Sheboygan	V	/I 53081	
YEAR	MEMBERS	AVG WEEKLY ATTENDANCE	CHR ED/ FAITH FORM	CONFIRMATION		FESSION	TRANSFER OR REAFFIRM	DEATHS OR TRANS OUT	OTHER LOSSES	NET MEMBS ADDS-REMOVED
2012	284	87	24	:	3	7	0	11	0	-1
2013	282	60	26	:	2	0	2	6	0	-2
2014	152	84	29		1	0	0	7	124	-130
2015	152	87	27		6	3	0	5	4	0
2016	155	98	24		1	0	8	6	0	3
2017	146	92	27	:	2	0	3	14	0	-9
2018	150	96	32	:	2	5	3	6	0	4
2019	153	98	22	:	2	0	11	3	7	3
2020	148	95	22	:	2	0	2	9	0	-5
2021	139	42	20		4	0	0	2	11	-9
2022	134	65	10		1	0	1	2	5	-5
YEAR	CURRENT EXPENSES	CAPITAL PAYMENTS		TOT OTHER JCC GIVING	TOTAL OCWM	OTHER GIFTS		BASIC SUPP% CURR LOCAL	TOTAL EXPEND	PLEDGES AND OFFERINGS
2012	\$118,431	\$0	\$100	\$1,910	\$2,010	\$1,912	\$3,922	0.08	\$122,353	\$123,667
2013	\$114,863	\$13,488	\$100	\$773	\$873	\$1,677	\$2,550	0.09	\$130,901	\$108,547
2014	\$114,467	\$2,592	\$100	\$1,826	\$1,926	\$852	\$2,778	0.09	\$119,837	\$106,010
2015	\$96,111	\$0	\$205	\$959	\$1,164	\$1,249	\$2,413	0.21	\$98,524	\$92,566
2016	\$118,926	\$0	\$125	\$1,256	\$1,381	\$0	\$1,381	0.11	\$120,307	\$103,765
2017	\$128,850	\$0	\$0	\$0	\$0	\$600	\$600	0.00	\$129,450	\$105,192
2018	\$131,746	\$0	\$1,000	\$0	\$1,000	\$275	. ,	0.76		\$116,150
2019	\$167,283	\$0	\$780	\$0	\$780	\$396		0.47	\$168,459	\$130,068
2020	\$144,373	\$0	\$1,080	\$0	\$1,080	\$0		0.75		\$113,955
2021	\$159,773	\$251,175	\$1,358	\$894	\$2,252	\$55	\$2,307	0.85	\$162,080	\$120,911
2022	\$159,773	\$0	\$1,455	\$310	\$1,765	\$0	\$1,765	0.91	\$161,538	\$123,205
% CHANGE		AVG WEEKLY ATTENDANCE	CHR ED FAITH FORM	ADDITIONS		OVALS	CURR LOCAL EXPENSES		TOTAL PENDITURE	
2017-2022	-8.22		-62.90			-50.00	24.00	0.00	24.79	
2012-2022	-52.82	-25.29	-58.33	3 -80.00		-36.36	34.91	-12.19	32.03	



ELEVEN YEAR CHURCH PROFILE BASED ON DATA REPORTED IN UCC YEARBOOKS

Assoc:	824	Schedule: 0	Saron United Church of Christ			Sheboygan Falls WI		VI 53085		
YEAR	MEMBERS	AVG WEEKLY ATTENDANCE	CHR ED/ FAITH FORM	CONFIRMATIO	N COI	NFESSION	TRANSFER OR REAFFIRM	DEATHS OR TRANS OUT	OTHER LOSSES	NET MEMBS ADDS-REMOVED
2012	595	247	193	1	1	0	20	8	2	21
2013	599	232	179		8	0	13	17	0	4
2014	607	230	179	1	0	0	14	11	5	8
2015	611	213	175	1	1	0	0	7	0	4
2016	531	214	174		8	0	11	6	93	-80
2017	555	204	163	1	3	0	12	1	0	24
2018	558	184	140	1	5	0	9	12	9	3
2019	516	163	142		7	0	0	11	28	-32
2020	509	73	125		6	0	2	12	3	-7
2021	509	79	103		8	0	2	3	7	0
2022	507	86	84	1	5	0	1	9	9	-2
YEAR	CURRENT EXPENSES	CAPITAL PAYMENTS	-	TOT OTHER UCC GIVING	TOTAL OCWM	OTHER GIFTS		BASIC SUPP%	, . TOTAL EXPEND	PLEDGES AND OFFERINGS
2012	\$245,671	\$0	\$21,680	\$6,105	\$27,785	\$10,718		8.82		\$279,038
2013	\$220,106	\$0	\$21,875	\$5,578	\$27,453	\$10,123		9.94	\$257,682	
2014	\$258,728	\$0	\$19,966	\$5,506	\$25,472	\$6,980	\$32,452	7.72	\$291,180	\$246,018
2015	\$213,515	\$0	\$16,667	\$4,680	\$21,347	\$8,488	\$29,835	7.81	\$243,350	\$246,299
2016	\$163,581	\$0	\$18,000	\$7,629	\$25,629	\$9,861	\$35,490	11.00	\$199,071	\$239,738
2017	\$164,625	\$0	\$19,188	\$6,267	\$25,455	\$8,444	\$33,899	11.66	. ,	\$235,948
2018	\$200,358	\$0	\$19,200	\$9,009	\$28,209	\$8,842	\$37,051	9.58	\$\$237,409	\$230,201
2019	\$200,791	\$0	\$19,500	\$8,259	\$27,759	\$12,220		9.71		\$228,979
2020	\$188,965	\$0	\$16,720	\$7,338	\$24,058	\$0		8.85		\$232,518
2021	\$171,851	\$0	\$16,611	\$2,604	\$19,215	\$4,036		9.67		
2022	\$185,971	\$0	\$19,499	\$2,818	\$22,317	\$12,374	\$34,691	10.48	\$\$220,662	\$200,556
% CHANGE	E MEMBERS	AVG WEEKLY ATTENDANCE	CHR EI FAITH FORI			TOTAL OVALS	CURR LOCAL EXPENSES	TOTAL OCWM EX	TOTAL PENDITURE	
2017-2022	-8.65	-57.84	-48.4	-7 -36.00		1700.00	12.97	-12.33	11.15	
2012-2022	-14.79	-65.18	-56.4	-48.39		80.00	-24.30	-19.68	-22.35	



ELEVEN YEAR CHURCH PROFILE BASED ON DATA REPORTED IN UCC YEARBOOKS

Church#: 862745

Assoc:	824	Schedule: 0	Trinity UCC			Shiocton	WI	54170	
YEAR	MEMBERS	AVG WEEKLY ATTENDANCE	CHR ED/ FAITH FORM	CONFIRMATION	CONFESSION	TRANSFER OR REAFFIRM	DEATHS OR TRANS OUT	OTHER LOSSES	NET MEMBS ADDS-REMOVED
2012	78	51	6	0	0	0	0	0	0
2013	78	51	6	0	0	0	0	0	0
2014	62	42	6	4	0	3	3	20	-16
2015	54	45	8	0	0	0	4	4	-8
2016	57	35	5	4	0	0	1	0	3
2017	57	37	8	1	0	0	1	0	0
2018	55	36	14	0	0	0	2	0	-2
2019	52	30	14	0	0	1	4	0	-3
2020	49	30	14	0	0	0	3	0	-3
2021	48	25	0	1	0	0	2	0	-1
2022	47	30	0	0	0	0	1	0	-1

YEAR	CURRENT EXPENSES	CAPITAL PAYMENTS	BASIC SUPPORT	TOT OTHER UCC GIVING	TOTAL OCWM	OTHEF GIFTS		BASIC SUPP CURR LOCA	% L TOTAL EXPEND	PLEDGES AND OFFERINGS
2012	\$39,977	\$0	\$1,600	\$500	\$2,100	\$0	\$2,100	4.	00 \$42,077	\$0
2013	\$39,977	\$0	\$1,600	\$0	\$1,600	\$0	\$1,600	4.	00 \$41,577	\$0
2014	\$37,780	\$0	\$1,600	\$0	\$1,600	\$1,400	\$3,000	4.	24 \$40,780	\$40,113
2015	\$40,484	\$0	\$1,600	\$0	\$1,600	\$0	\$1,600	3.	95 \$42,084	\$37,537
2016	\$40,788	\$0	\$1,600	\$581	\$2,181	\$2,100	\$4,281	3.	92 \$45,069	\$34,915
2017	\$44,721	\$0	\$1,600	\$0	\$1,600	\$2,100	\$3,700	3.	58 \$48,421	\$31,786
2018	\$38,797	\$0	\$1,600	\$0	\$1,600	\$0	\$1,600	4.	2 \$40,397	\$32,024
2019	\$34,926	\$0	\$1,600	\$0	\$1,600	\$2,100	\$3,700	4.	58 \$38,626	\$31,294
2020	\$37,431	\$0	\$1,600	\$0	\$1,600	\$0	\$1,600	4.	\$39,031	\$30,467
2021	\$29,082	\$0	\$1,600	\$220	\$1,820	\$2,305	5 \$4,125	5.	50 \$33,207	\$34,608
2022	\$30,595	\$0	\$1,600	\$0	\$1,600	\$2,200	\$3,800	5.	23 \$34,395	\$33,499
		AVG WEEKLY	CHR E	D/ TOTAL		TOTAL	CURR LOCAL	TOTAL	TOTAL	
% CHANGE	MEMBERS	ATTENDANCE	FAITH FOR	M ADDITIONS	REM	OVALS	EXPENSES	OCWM E	XPENDITURE	
2017-2022	-17.54	-18.92	-100.0	-100.00		0.00	-31.59	0.00	-28.97	
2012-2022	-39.74	-41.18	-100.0	0.00		0.00	-23.47	-23.81	-18.26	

ELEVEN YEAR CHURCH PROFILE BASED ON DATA REPORTED IN UCC YEARBOOKS



Assoc:	832	Schedule: 0	Faith United C	Church of Christ			Slinger	V	VI 53086	
YEAR	MEMBERS	AVG WEEKLY ATTENDANCE	CHR ED/ FAITH FORM	CONFIRMATION	N CO	NFESSION	TRANSFER OR REAFFIRM	DEATHS OR TRANS OUT	OTHER LOSSES	NET MEMBS ADDS-REMOVED
2012	128	53	25	:	3	0	2	1	0	4
2013	131	49	34	;	3	0	3	3	0	3
2014	131	49	22	(0	0	0	0	0	0
2015	135	52	30	;	3	0	2	1	0	4
2016	131	52	22		1	0	1	4	0	-2
2017	131	52	22	(0	0	0	0	0	0
2018	131	52	22	(0	0	0	0	0	0
2019	122	42	21	(0	1	2	6	0	-3
2020	117	30	18		1	2	0	1	7	-5
2021	117	30	18	(0	0	0	0	0	0
2022	117	30	18	(0	0	0	0	0	0
YEAR	CURRENT EXPENSES	CAPITAL PAYMENTS	-	TOT OTHER UCC GIVING	TOTAL OCWM	OTHER GIFTS		BASIC SUPP% CURR LOCAL	TOTAL EXPEND	PLEDGES AND OFFERINGS
2012	\$124,722	\$0	\$1,665	\$1,010	\$2,675	\$4,923	\$\$7,598	1.33	\$132,320	\$80,204
2013	\$115,789	\$0	\$1,500	\$837	\$2,337	\$4,603	\$6,940	1.30	\$122,729	\$75,544
2014	\$115,789	\$0	\$1,567	\$765	\$2,332	\$C	\$2,332	1.35	\$118,121	\$0
2015	\$102,503	\$0	\$1,433	\$5,580	\$7,013	\$1,361	\$8,374	1.40	\$110,877	\$0
2016	\$114,454	\$0	\$1,500	\$1,484	\$2,984	\$3,098	\$6,082	1.31	\$120,536	\$0
2017	\$114,454	\$0	\$1,500	\$612	\$2,112	\$C	\$2,112	1.31	\$116,566	\$0
2018	\$114,454	\$0	\$1,500	\$735	\$2,235	\$C		1.31		\$0
2019	\$110,288	\$4,923	\$1,500	\$912	\$2,412	\$5,697	\$8,109	1.36	\$118,397	\$90,869
2020	\$105,741	\$24,899	\$1,500	\$7,193	\$8,693	\$C	. ,	1.42		\$79,740
2021	\$105,741	\$0	\$1,625	\$505	\$2,130	\$C		1.54		\$0
2022	\$105,741	\$0	\$1,500	\$155	\$1,655	\$C	\$1,655	1.42	\$107,396	\$0
% CHANGE			CHR EI FAITH FOR	M ADDITIONS	REM	IOVALS	CURR LOCAL EXPENSES		TOTAL PENDITURE	
2017-2022	-10.69		-18.1			0.00	-7.61	-21.64	-7.87	
2012-2022	-8.59	-43.40	-28.0	-100.00		-100.00	-15.22	-38.13	-18.84	



ELEVEN YEAR CHURCH PROFILE BASED ON DATA REPORTED IN UCC YEARBOOKS

Assoc:	832	Schedule: 0	First Congrega	tional UCC			South Milwa	ukee \	VI 53172	
YEAR	MEMBERS	AVG WEEKLY ATTENDANCE	CHR ED/ FAITH FORM	CONFIRMATIO	N CO	NFESSION	TRANSFER OR REAFFIRM	DEATHS OR TRANS OUT	OTHER LOSSES	NET MEMBS ADDS-REMOVED
2012	282	115	56		0	7	0	1	0	6
2013	294	110	63		5	0	10	2	1	12
2014	295	115	61		0	0	5	3	1	1
2015	248	100	61		2	0	9	4	54	-47
2016	253	100	42		0	0	8	1	2	5
2017	224	125	103		3	0	4	2	34	-29
2018	227	87	66		3	0	5	4	1	3
2019	243	69	94		0	0	19	6	0	13
2020	225	69	42		4	0	4	6	20	-18
2021	189	45	49		0	3	1	3	0	1
2022	189	45	49		0	0	0	0	0	0
YEAR	CURRENT EXPENSES	CAPITAL PAYMENTS	-	TOT OTHER JCC GIVING	TOTAL OCWM	OTHER GIFTS		BASIC SUPP%	, TOTAL EXPEND	PLEDGES AND OFFERINGS
2012	\$141,026	\$0	\$24,017	\$4,081	\$28,098	\$3,058		17.03		
2013	\$150,695	\$0	\$24,000	\$3,954	\$27,954	\$3,340		15.93		
2014	\$159,100	\$22,000	\$25,000	\$3,535	\$28,535	\$3,400	\$31,935	15.7 <i>°</i>	1 \$213,035	\$160,000
2015	\$162,300	\$4,200	\$26,819	\$3,981	\$30,800	\$5,300	\$36,100	16.52	\$202,600	\$179,600
2016	\$168,600	\$0	\$25,076	\$5,899	\$30,975	\$5,820	\$36,795	14.87	\$205,395	\$186,900
2017	\$165,500	\$0	\$26,059	\$4,914	\$30,973	\$4,500	\$35,473	15.75	5 \$200,973	\$187,450
2018	\$166,760	\$0	\$26,806	\$3,635	\$30,441	\$4,567	\$35,008	16.07	\$201,768	\$145,884
2019	\$162,448	\$0	\$27,248	\$3,085	\$30,333	\$3,769	\$34,102	16.77	7 \$196,550	\$113,634
2020	\$137,841	\$0	\$26,130	\$2,747	\$28,877	\$4,945		18.96		\$136,320
2021	\$198,066	\$0	\$24,501	\$5,627	\$30,128	\$5,375		12.37		\$163,650
2022	\$198,066	\$0	\$24,143	\$4,288	\$28,431	\$0	\$28,431	12.19	9 \$226,497	\$0
% CHANGE	MEMBERS	AVG WEEKLY ATTENDANCE	CHR ED FAITH FORM			TOTAL OVALS	CURR LOCAL EXPENSES	TOTAL OCWM E>	TOTAL PENDITURE	
2017-2022	-15.63	-64.00	-52.4	3 -100.00		-100.00	19.68	-8.21	12.70	
2012-2022	-32.98	-60.87	-12.5	0 -100.00		-100.00	40.45	1.19	31.55	



ELEVEN YEAR CHURCH PROFILE BASED ON DATA REPORTED IN UCC YEARBOOKS

Church#: 862810

Assoc: 832

Schedule: 0 St. Luke's UCC

YEAR	MEMBERS	AVG WEEKLY ATTENDANCE	CHR ED/ FAITH FORM	CONFIRMATION	CONFESSION	TRANSFER OR REAFFIRM	DEATHS OR TRANS OUT	OTHER LOSSES	NET MEMBS ADDS-REMOVED
2012	164	88	32	0	5	0	3	51	-49
2013	203	89	35	7	9	2	4	0	14
2014	204	80	36	0	0	4	3	0	1
2015	143	80	36	8	3	0	3	69	-61
2016	139	60	36	8	3	0	2	13	-4
2017	133	65	26	0	2	2	2	8	-6
2018	133	60	26	3	2	0	6	0	-1
2019	141	35	5	0	0	0	29	0	-29
2020	105	40	49	1	0	0	1	0	0
2021	43	17	3	0	0	0	17	45	-62
2022	36	11	0	0	0	1	8	0	-7

YEAR	CURRENT EXPENSES	CAPITAL PAYMENTS	BASIC SUPPORT	TOT OTHER UCC GIVING	TOTAL OCWM	OTHER GIFTS		BASIC SUPP CURR LOC	% AL TOTAL EXPEND	PLEDGES AND OFFERINGS
2012	\$92,454	\$0	\$1,560	\$523	\$2,083	\$918	\$3,001	1.	69 \$95,455	\$81,009
2013	\$114,138	\$0	\$1,794	\$864	\$2,658	\$1,359	\$4,017	1.	57 \$118,155	\$68,265
2014	\$118,637	\$0	\$1,410	\$871	\$2,281	\$1,052	\$3,333	1.	19 \$121,970	\$71,445
2015	\$118,637	\$0	\$1,439	\$836	\$2,275	\$0	\$2,275	1.	21 \$120,912	\$0
2016	\$126,101	\$0	\$1,489	\$1,582	\$3,071	\$214	\$3,285	1.	18 \$129,386	\$94,298
2017	\$121,442	\$0	\$1,752	\$3,221	\$4,973	\$863	\$5,836	1.	44 \$127,278	\$92,900
2018	\$119,192	\$0	\$142	\$1,125	\$1,267	\$732	\$1,999	0.	12 \$121,191	\$64,271
2019	\$102,735	\$0	\$299	\$1,332	\$1,631	\$160	\$1,791	0.	29 \$104,526	\$58,922
2020	\$79,149	\$0	\$175	\$0	\$175	\$125	\$300	0.	22 \$79,449	\$35,904
2021	\$67,015	\$0	\$1,000	\$0	\$1,000	\$C	\$1,000	1.	49 \$68,015	\$4,943
2022	\$81,781	\$0	\$1,040	\$1,580	\$2,620	\$2,585	\$5,205	1.	27 \$86,986	\$9,838
		AVG WEEKLY	CHR E	D/ TOTAL		TOTAL	CURR LOCAL	TOTAL	TOTAL	
% CHANGE	MEMBERS	ATTENDANCE	FAITH FOR	M ADDITIONS	REM	OVALS	EXPENSES	OCWM E	XPENDITURE	
2017-2022	-72.93	-83.08	-100.0	-75.00		-20.00	-32.66	-47.32	-31.66	
2012-2022	-78.05	-87.50	-100.0	-80.00		-85.19	-11.54	25.78	-8.87	

ELEVEN YEAR CHURCH PROFILE BASED ON DATA REPORTED IN UCC YEARBOOKS




Assoc:	828	Schedule: 0	Congregationa	IUCC			Sparta	V	VI 54656	
YEAR	MEMBERS	AVG WEEKLY ATTENDANCE	CHR ED/ FAITH FORM	CONFIRMATION	N CON	FESSION	TRANSFER OR REAFFIRM	DEATHS OR TRANS OUT	OTHER LOSSES	NET MEMBS ADDS-REMOVED
2012	159	50	18		0	1	0	6	16	-21
2013	132	30	20	:	5	0	2	2	14	-9
2014	76	30	20		0	0	0	0	56	-56
2015	73	30	12	:	3	0	0	5	1	-3
2016	68	32	11		0	7	1	1	13	-6
2017	58	29	13		1	4	0	9	6	-10
2018	55	25	15		1	0	1	3	2	-3
2019	45	20	5	:	2	0	0	2	10	-10
2020	39	15	17		0	0	0	2	4	-6
2021	39	15	30		0	0	0	0	0	0
2022	39	15	30		0	0	0	0	0	0
	CURRENT	CAPITAL	-	TOT OTHER	TOTAL	OTHER		BASIC SUPP%		PLEDGES AND
YEAR	EXPENSES	PAYMENTS		JCC GIVING	OCWM	GIFTS			TOTAL EXPEND	OFFERINGS
2012	\$95,025	\$0	\$1,980	\$1,215	\$3,195	\$C		2.08	. ,	\$62,408
2013	\$97,956	\$0	\$1,576	\$1,203	\$2,779	\$C		1.61		
2014	\$97,956	\$0	\$1,000	\$673	\$1,673	\$C		1.02	. ,	\$50,437
2015	\$60,490	\$0	\$1,330	\$651	\$1,981	\$450		2.20		\$50,919
2016	\$50,830	\$0	\$1,375	\$2,050	\$3,425	\$C		2.71	. ,	\$48,136
2017	\$69,899	\$0	\$1,376	\$983	\$2,359	\$18,043		1.97		\$53,446
2018	\$69,899	\$0 ©0	\$1,091	\$613	\$1,704	\$C		1.56		\$46,201
2019	\$65,305	\$0 ©0	\$1,125 \$1,100	\$1,550	\$2,675	\$C		1.72		\$48,651
2020 2021	\$46,278 \$42,269	\$0 \$0	\$1,400 \$1,400	\$490 \$2,244	\$1,890 \$3,644	\$C \$C		3.03 3.31		\$39,971 \$41,566
2021	\$42,269 \$42,269	\$0 \$0	\$1,400 \$1,400	\$459	\$3,044 \$1,859	\$C \$C		3.31		\$41,500 \$0
2022	φ 4 2,209	φυ	\$1,400	\$ 4 55	φ1,009	φυ	φ1,009	5.51	φ 44 ,120	φΟ
% CHANGE	E MEMBERS	AVG WEEKLY ATTENDANCE	CHR ED FAITH FORM			TOTAL OVALS	CURR LOCAL EXPENSES	TOTAL OCWM EX	TOTAL PENDITURE	
2017-2022	-32.76	-48.28	130.7	7 -100.00	-*	100.00	-39.53	-21.20	-51.13	
2012-2022	-75.47	-70.00	66.6	7 -100.00	-*	100.00	-55.52	-41.82	-55.07	



ELEVEN YEAR CHURCH PROFILE BASED ON DATA REPORTED IN UCC YEARBOOKS

Assoc:	828	Schedule: 0	Peace United (Church of Christ			Stevens Poir	nt V	/I 54481	
YEAR	MEMBERS	AVG WEEKLY ATTENDANCE	CHR ED/ FAITH FORM	CONFIRMATION	N COI	NFESSION	TRANSFER OR REAFFIRM	DEATHS OR TRANS OUT	OTHER LOSSES	NET MEMBS ADDS-REMOVED
2012	134	37	20	ł	5	0	0	6	0	-1
2013	132	38	32	(C	0	1	3	0	-2
2014	129	33	30	(C	0	0	3	0	-3
2015	127	33	32	(C	0	0	2	0	-2
2016	90	36	21	(C	0	0	5	32	-37
2017	85	42	19	(C	0	0	2	3	-5
2018	80	40	20	(C	0	0	0	5	-5
2019	68	28	23	(C	2	0	8	6	-12
2020	49	25	6	(C	0	0	3	0	-3
2021	39	21	2	(C	0	2	0	0	2
2022	37	21	16	(C	0	3	1	4	-2
	CURRENT	CAPITAL	-	TOT OTHER	TOTAL	OTHER		BASIC SUPP%		PLEDGES AND
YEAR	EXPENSES	PAYMENTS		JCC GIVING	OCWM	GIFTS			TOTAL EXPEND	OFFERINGS
2012	\$61,679	\$1,504	\$528	\$510	\$1,038	\$1,572		0.86		\$68,675
2013	\$56,912	\$1,134	\$1,709	\$2,313	\$4,022	\$1,628		3.00		\$55,400
2014	\$52,940	\$0	\$1,450	\$832	\$2,282	\$0		2.74		
2015	\$52,940	\$0	\$1,600	\$997	\$2,597	\$0		3.02		\$51,229
2016	\$57,646	\$0	\$1,600	\$1,979	\$3,579	\$0		2.78	. ,	\$44,892
2017	\$60,404	\$0	\$1,313	\$619	\$1,932	\$0		2.17		\$43,883
2018	\$60,404	\$0	\$1,956	\$2,191	\$4,147	\$0		3.24		\$72,955
2019	\$67,070	\$0	\$1,856	\$1,330	\$3,186	\$1,934		2.77		\$61,753
2020	\$61,424	\$0	\$1,839	\$1,235	\$3,074	\$1,852		2.99		\$60,493
2021	\$55,678	\$859	\$1,364	\$2,630	\$3,994	\$1,724		2.45		\$54,151
2022	\$73,378	\$71,576	\$2,088	\$1,144	\$3,232	\$2,779	\$6,011	2.85	\$79,389	\$66,653
% CHANGE	E MEMBERS	AVG WEEKLY ATTENDANCE	CHR ED FAITH FORM			TOTAL OVALS	CURR LOCAL EXPENSES	TOTAL OCWM EX	TOTAL PENDITURE	
2017-2022	-56.47	-50.00	-15.7	9 0.00		0.00	21.48	67.29	27.36	
2012-2022	-72.39	-43.24	-20.0	0 -40.00		-16.67	18.97	211.37	20.66	





Church#: 862860

Assoc:	828	Schedule: 0	Ebenezer UCC				Stratford	٧	VI 54484	
YEAR	MEMBERS	AVG WEEKLY ATTENDANCE	CHR ED/ FAITH FORM	CONFIRMATION	N CON	IFESSION	TRANSFER OR REAFFIRM	DEATHS OR TRANS OUT	OTHER LOSSES	NET MEMBS ADDS-REMOVED
2012	89	35	22		1	0	1	3	0	-1
2013	59	30	0		4	0	0	3	31	-30
2014	64	30	0	:	3	0	3	1	0	5
2015	64	30	0		0	0	0	0	0	0
2016	64	30	0		0	0	0	0	0	0
2017	86	18	7		4	0	0	3	0	1
2018	70	15	3		0	0	0	5	11	-16
2019	66	15	2		0	1	0	2	2	-3
2020	57	15	0		0	0	0	0	9	-9
2021	52	13	0		0	0	0	5	0	-5
2022	50	9	0		1	0	0	3	0	-2
	CURRENT	CAPITAL	-		TOTAL	OTHER		BASIC SUPP%		PLEDGES AND
YEAR 2012	EXPENSES \$36,800	PAYMENTS \$0	SUPPORT U \$1,000	ICC GIVING \$332	OCWM \$1,332	GIFTS \$400		2.72	2 TOTAL EXPEND \$38,532	OFFERINGS \$0
2012	\$36,800 \$36,800	\$0 \$0	\$1,000 \$1,190	\$332 \$390	\$1,332 \$1,580	\$400 \$0		3.23		\$0 \$0
2013	\$36,800	\$0 \$0	\$1,190 \$1,090	\$390 \$460	\$1,550 \$1,550	\$0 \$0		2.96		\$0 \$0
2014	\$36,800	\$0 \$0	\$1,000	\$400 \$0	\$1,000	\$0 \$0		2.72		\$0 \$0
2016	\$36,800	\$0	\$500	\$475	\$975	\$0 \$0		1.36		\$0
2017	\$44,475	\$0	\$1,000	\$1,925	\$2,925	\$2,657		2.25		\$0
2018	\$48,681	\$0	\$1,000	\$410	\$1,410	\$1,000		2.05		\$45,840
2019	\$46,416	\$0	\$1,000	\$503	\$1,503	\$0	\$1,503	2.15	5 \$47,919	\$28,198
2020	\$42,970	\$0	\$1,125	\$100	\$1,225	\$175	\$1,400	2.62	\$44,370	\$27,831
2021	\$41,079	\$0	\$1,005	\$321	\$1,326	\$275	\$1,601	2.45	\$42,680	\$30,079
2022	\$41,079	\$0	\$1,130	\$297	\$1,427	\$0	\$1,427	2.75	\$42,506	\$0
% CHANGE	E MEMBERS	AVG WEEKLY ATTENDANCE	CHR ED FAITH FORM			TOTAL DVALS	CURR LOCAL EXPENSES	TOTAL OCWM EX	TOTAL PENDITURE	
2017-2022	-41.86	-50.00	-100.00	-75.00		0.00	-7.64	-51.21	-15.08	
2012-2022	-43.82	-74.29	-100.00	-50.00		0.00	11.63	7.13	10.31	



ELEVEN YEAR CHURCH PROFILE BASED ON DATA REPORTED IN UCC YEARBOOKS

Assoc:	824	Schedule: 0	Hope United Cl	hurch of Christ			Sturgeon Bay	w W	/I 54235	
YEAR	MEMBERS	AVG WEEKLY ATTENDANCE	CHR ED/ FAITH FORM	CONFIRMATIO	N CO	NFESSION	TRANSFER OR REAFFIRM	DEATHS OR TRANS OUT	OTHER LOSSES	NET MEMBS ADDS-REMOVED
2012	206	89	42		4	0	9	4	1	8
2013	203	85	45		0	0	7	1	9	-3
2014	208	82	42		0	0	10	3	2	5
2015	214	70	36		0	0	9	3	0	6
2016	214	67	36		0	0	6	5	1	0
2017	218	76	22		4	0	6	5	1	4
2018	219	68	27		0	0	8	7	0	1
2019	218	54	34		0	4	0	5	0	-1
2020	218	54	34		0	0	0	0	0	0
2021	204	53	9		0	3	0	7	0	-4
2022	204	53	9		0	0	0	0	0	0
YEAR	CURRENT EXPENSES	CAPITAL PAYMENTS		TOT OTHER JCC GIVING	TOTAL OCWM	OTHER GIFTS		BASIC SUPP%	TOTAL EXPEND	PLEDGES AND OFFERINGS
2012	\$140,276	\$0	\$2,378	\$3,441	\$5,819	\$2,913		1.70	\$149,008	\$134,165
2013	\$144,829	\$0	\$2,750	\$860	\$3,610	\$3,328		1.90	\$151,767	\$142,796
2014	\$147,425	\$0	\$0	\$2,556	\$2,556	\$2,418		0.00	\$152,399	\$136,502
2015	\$144,793	\$0	\$2,214	\$1,615	\$3,829	\$2,463	\$6,292	1.53	\$151,085	\$134,471
2016	\$145,919	\$0	\$1,500	\$658	\$2,158	\$0) \$2,158	1.03	\$148,077	\$144,134
2017	\$149,256	\$0	\$1,950	\$1,171	\$3,121	\$6,870	\$9,991	1.31	\$159,247	\$146,328
2018	\$165,610	\$0	\$3,100	\$682	\$3,782	\$1,289	\$5,071	1.87	\$170,681	\$163,183
2019	\$161,441	\$0	\$3,600	\$3,509	\$7,109	\$0	\$7,109	2.23	\$168,550	\$157,731
2020	\$161,441	\$0	\$3,600	\$2,719	\$6,319	\$0	\$6,319	2.23	\$167,760	\$0
2021	\$176,927	\$0	\$5,475	\$7,250	\$12,725	\$0	\$12,725	3.09	\$189,652	\$161,651
2022	\$176,927	\$0	\$4,200	\$3,254	\$7,454	\$0) \$7,454	2.37	\$184,381	\$0
% CHANGE	E MEMBERS	AVG WEEKLY ATTENDANCE	CHR ED FAITH FORM			TOTAL IOVALS	CURR LOCAL EXPENSES	TOTAL OCWM EXI	TOTAL PENDITURE	
2017-2022	-6.42		-59.09	9 -100.00		-100.00	18.54	138.83	15.78	
2012-2022	-0.97	-40.45	-78.57	7 -100.00		-100.00	26.13	28.10	23.74	



ELEVEN YEAR CHURCH PROFILE BASED ON DATA REPORTED IN UCC YEARBOOKS

Assoc:	832	Schedule: 0	Redeemer UCC	2			Menomonee	Falls	WI	53051	
YEAR	MEMBERS	AVG WEEKLY ATTENDANCE	CHR ED/ FAITH FORM	CONFIRMATIO	N COI	NFESSION	TRANSFER OR REAFFIRM	DEATHS OF		OTHER LOSSES	NET MEMBS ADDS-REMOVED
2012	413	131	76		0	0	21	7	7	0	14
2013	338	118	110		0	0	4		1	78	-75
2014	345	122	89		5	0	12	8	8	2	7
2015	266	107	98		0	0	9	1 [.]	1	77	-79
2016	256	116	52		8	1	0	1:	3	6	-10
2017	244	104	66		0	1	4	(6	11	-12
2018	244	102	47		0	0	7	7	7	0	0
2019	262	105	51		7	0	14	;	3	0	18
2020	261	100	97		0	0	6	-	7	0	-1
2021	257	40	45		4	0	1	ç	9	0	-4
2022	259	54	35		0	0	6	2	4	0	2
YEAR	CURRENT EXPENSES	CAPITAL PAYMENTS		TOT OTHER	TOTAL OCWM	OTHER GIFTS		BASIC SUPP CURR LOCA		OTAL EXPEND	PLEDGES AND OFFERINGS
2012	\$230,993	\$99,571	\$16,777	\$2,795	\$19,572	\$9,776		7.2	26	\$359,912	\$331,754
2013	\$224,306	\$99,280	\$16,909	\$2,709	\$19,618	\$8,142	\$27,760	7.5	54	\$351,346	\$343,230
2014	\$199,687	\$99,280	\$19,152	\$4,312	\$23,464	\$10,499	\$33,963	9.5	59	\$332,930	\$297,434
2015	\$98,534	\$96,294	\$19,111	\$24,236	\$43,347	\$12,266	\$55,613	19.4	10	\$250,441	\$298,497
2016	\$257,097	\$75,269	\$18,913	\$15,016	\$33,929	\$8,175	\$42,104	7.3	36	\$374,470	\$296,183
2017	\$196,379	\$90,324	\$19,239	\$3,364	\$22,603	\$6,918		9.8	30	\$225,900	\$264,348
2018	\$214,944	\$64,301	\$9,517	\$13,333	\$22,850	\$9,777	\$32,627	4.4	13	\$247,571	\$305,876
2019	\$222,533	\$134,514	\$9,123		\$12,658	\$10,385		4.1		\$245,576	\$369,546
2020	\$190,271	\$49,585	\$7,813	\$2,499	\$10,312	\$4,887		4.1		\$205,470	\$237,614
2021	\$210,140	\$46,955	\$5,130	\$12,824	\$17,954	\$871		2.4		\$228,965	\$244,330
2022	\$224,331	\$46,955	\$5,628	\$9,669	\$15,297	\$3,443	\$18,740	2.5	51	\$243,071	\$243,269
% CHANGE		AVG WEEKLY ATTENDANCE	CHR ED FAITH FORM	ADDITIONS		OVALS	CURR LOCAL EXPENSES		XPEN	TOTAL NDITURE	
2017-2022	6.15	-48.08	-46.97			-76.47	14.23	-32.32		7.60	
2012-2022	-37.29	-58.78	-53.95	5 -71.43		-42.86	-2.88	-21.84		-32.46	



ELEVEN YEAR CHURCH PROFILE BASED ON DATA REPORTED IN UCC YEARBOOKS

Assoc:	828	Schedule: 0	Union Congre	gational Church UC	С		Three Lakes	V	VI 54562	
YEAR	MEMBERS	AVG WEEKLY ATTENDANCE	CHR ED/ FAITH FORM	CONFIRMATION		FESSION	TRANSFER OR REAFFIRM	DEATHS OR TRANS OUT	OTHER LOSSES	NET MEMBS ADDS-REMOVED
2012	46	31	7	C)	0	0	1	1	-2
2013	43	29	0	C)	0	0	0	3	-3
2014	41	30	6	C)	0	0	2	0	-2
2015	40	29	6	C)	1	0	2	0	-1
2016	39	25	9	C)	0	1	2	0	-1
2017	41	25	11	C)	0	0	0	0	0
2018	38	20	0	C)	3	0	6	0	-3
2019	38	20	0	C)	0	0	0	0	0
2020	38	20	0	C)	0	0	0	0	0
2021	35	13	0	C)	0	0	1	0	-1
2022	31	12	0	C)	0	0	3	1	-4
	CURRENT	CAPITAL	-		TOTAL	OTHER		BASIC SUPP%		PLEDGES AND
YEAR	EXPENSES	PAYMENTS			OCWM	GIFTS				OFFERINGS
2012	\$55,961	\$0	\$492	\$401	\$893	\$0		0.88		\$42,380
2013	\$51,497	\$0	\$250	\$1,096	\$1,346	\$1,060		0.49		\$36,600
2014	\$49,754	\$0 ©0	\$250	\$2,270	\$2,520	\$1,331		0.50		\$40,044
2015	\$46,870	\$0 ©0	\$300 \$300	\$2,689	\$2,989	\$650		0.64		\$39,346
2016 2017	\$44,577 \$43,600	\$0 ¢0	\$300 \$300	\$948 \$442	\$1,248 \$742	\$C		0.67		\$40,010 \$28,250
2017 2018	\$43,600 \$39,108	\$0 \$0	\$300 \$650	\$442 \$620	_{\$1,270}	\$0 \$1,000		0.69 1.66		\$38,250 \$39,345
2018	\$39,108	\$0 \$0	\$030 \$325	\$540	\$865	\$1,000 \$0		0.83		\$39,343 \$0
2019	\$39,108	\$0 \$0	\$650	\$297	\$947	\$C \$C		1.66		\$0 \$0
2020	\$43,899	\$0 \$0	\$650	\$821	\$1,471	\$C \$C		1.48		\$27,113
2022	\$27,219	\$0 \$0	\$600	\$1,852	\$2,452	\$C		2.20		\$22,787
% CHANGE		AVG WEEKLY ATTENDANCE	CHR E			TOTAL DVALS	CURR LOCAL EXPENSES	TOTAL OCWM EX	TOTAL PENDITURE	
2017-2022	-24.39	-52.00	-100.0	0.00		0.00	-37.57	230.46	-33.09	
2012-2022	-32.61	-61.29	-100.0	0.00		100.00	-51.36	174.58	-47.81	

ELEVEN YEAR CHURCH PROFILE BASED ON DATA REPORTED IN UCC YEARBOOKS



Assoc:	828	Schedule: 0	First Congrega	ational UCC			Tomah		WI	54660	
YEAR	MEMBERS	AVG WEEKLY ATTENDANCE	CHR ED/ FAITH FORM	CONFIRMATIO	N COI	NFESSION	TRANSFER OR REAFFIRM	DEATHS O TRANS OU		OTHER LOSSES	NET MEMBS ADDS-REMOVED
2012	277	85	30		0	0	0		0	0	0
2013	277	85	30		0	0	0		0	0	0
2014	277	85	30		0	0	0		0	0	0
2015	204	60	24		0	0	8		4	77	-73
2016	190	57	15		3	0	8		8	17	-14
2017	192	56	18		0	6	0		4	0	2
2018	179	40	23		0	1	0	1	4	0	-13
2019	180	40	21		3	0	1		3	0	1
2020	170	40	10		0	0	0		2	8	-10
2021	128	30	12		0	0	0		8	34	-42
2022	120	30	30		0	0	0		8	0	-8
	CURRENT	CAPITAL	BASIC	TOT OTHER	TOTAL	OTHER	R WIDER	BASIC SUPF	9%		PLEDGES AND
YEAR	EXPENSES	PAYMENTS		UCC GIVING	OCWM	GIFTS				OTAL EXPEND	OFFERINGS
2012	\$61,692	\$0	\$5,000	\$0	\$5,000	\$0	\$5,000	8.	10	\$66,692	\$0
2013	\$61,692	\$0	\$10,000	\$0	\$10,000	\$0	\$10,000	16.	21	\$71,692	\$0
2014	\$61,692	\$0	\$4,331	\$0	\$4,331	\$0) \$4,331	7.	02	\$66,023	\$0
2015	\$148,373	\$0	\$5,000	\$1,215	\$6,215	\$0	\$6,215	3.	37	\$154,588	\$122,182
2016	\$172,128	\$0	\$5,000	\$3,216	\$8,216	\$0	\$8,216	2.	90	\$180,344	\$124,241
2017	\$146,709	\$0	\$6,000	\$0	\$6,000	\$0			09	\$152,709	\$119,260
2018	\$123,513	\$0	\$6,120	\$4,125	\$10,245	\$800			95	\$134,558	\$83,003
2019	\$117,691	\$0	\$6,500	\$0	\$6,500	\$500			52	\$124,691	\$104,820
2020	\$145,579	\$0	\$6,500	\$1,830	\$8,330	\$8,080			46	\$161,989	\$111,917
2021	\$135,557	\$0	\$6,750	\$730	\$7,480	\$7,523			98	\$150,560	\$84,633
2022	\$134,043	\$0	\$6,750	\$305	\$7,055	\$0) \$7,055	5.	04	\$141,098	\$133,023
% CHANGE	E MEMBERS	AVG WEEKLY ATTENDANCE	CHR EE FAITH FORI			TOTAL OVALS	CURR LOCAL EXPENSES	TOTAL OCWM B	EXPE	TOTAL NDITURE	
2017-2022	-37.50	-46.43	66.6	-100.00		100.00	-8.63	17.58		-7.60	
2012-2022	-56.68	-64.71	0.0	0.00		0.00	117.28	41.10		111.57	





Assoc:	832	Schedule: 0	Calvary Congr	egational UCC			Twin Lakes	٧	VI 53181	
YEAR	MEMBERS	AVG WEEKLY ATTENDANCE	CHR ED/ FAITH FORM	CONFIRMATION		IFESSION	TRANSFER OR REAFFIRM	DEATHS OR TRANS OUT	OTHER LOSSES	NET MEMBS ADDS-REMOVED
2012	124	35	24	(C	0	0	1	0	-1
2013	118	30	16	()	0	0	6	0	-6
2014	118	30	16	()	0	0	0	0	0
2015	120	35	18	(C	0	3	1	0	2
2016	119	38	14	(D	0	0	1	0	-1
2017	118	35	12	(C	1	0	2	0	-1
2018	120	35	15	2	2	2	0	2	0	2
2019	121	35	16	()	1	0	0	0	1
2020	120	30	12	4	4	0	0	5	0	-1
2021	105	15	0	()	0	0	0	15	-15
2022	105	15	0	(C	0	0	0	0	0
	CURRENT	CAPITAL	BASIC	TOT OTHER	TOTAL	OTHER	R WIDER	BASIC SUPP%		PLEDGES AND
YEAR	EXPENSES	PAYMENTS		JCC GIVING	OCWM	GIFTS			, TOTAL EXPEND	OFFERINGS
2012	\$64,864	\$0	\$1,000	\$853	\$1,853	\$0) \$1,853	1.54	\$66,717	\$45,740
2013	\$60,207	\$7,292	\$1,000	\$376	\$1,376	\$C	\$1,376	1.66	\$68,875	\$56,723
2014	\$60,207	\$0	\$1,000	\$325	\$1,325	\$C) \$1,325	1.66	\$61,532	\$0
2015	\$60,061	\$9,040	\$1,000	\$2,003	\$3,003	\$C	\$3,003	1.66	\$\$72,104	\$51,788
2016	\$65,987	\$0	\$500	\$1,332	\$1,832	\$C) \$1,832	0.76	\$67,819	\$33,600
2017	\$60,336	\$0	\$550	\$1,668	\$2,218	\$360		0.91	\$62,914	\$44,177
2018	\$59,384	\$0	\$700	\$1,376	\$2,076	\$C	\$2,076	1.18		\$32,160
2019	\$62,562	\$0	\$1,000	\$750	\$1,750	\$C		1.60		
2020	\$66,870	\$0	\$0	\$0	\$0	\$C		0.00		\$34,870
2021	\$55,000	\$0	\$0	\$0	\$0	\$C		0.00	. ,	\$20,000
2022	\$55,000	\$0	\$0	\$0	\$0	\$C	\$0	0.00	\$55,000	\$0
% CHANGE	E MEMBERS	AVG WEEKLY ATTENDANCE	CHR EE FAITH FORI			TOTAL OVALS	CURR LOCAL EXPENSES	TOTAL OCWM EX	TOTAL PENDITURE	
2017-2022	-11.02	-57.14	-100.0	0 -100.00	-	100.00	-8.84	-100.00	-12.58	
2012-2022	-15.32	-57.14	-100.0	0 0.00	-	100.00	-15.21	-100.00	-17.56	





Church#: 862970

Assoc:	824	Schedule: 0	Grace Congre	egational UCC			Two Rivers	v	VI 54241	
YEAR	MEMBERS	AVG WEEKLY ATTENDANCE	CHR ED/ FAITH FORM	CONFIRMAT	ION COI	NFESSION	TRANSFER OR REAFFIRM	DEATHS OR TRANS OUT	OTHER LOSSES	NET MEMBS ADDS-REMOVED
2012	643	259	95		8	1	15	10	15	-1
2013	644	250	95		9	1	20	14	16	0
2014	644	250	95		0	0	0	0	0	0
2015	644	250	95		7	0	19	14	12	0
2016	601	225	95		12	0	15	20	50	-43
2017	593	225	95		4	0	20	7	25	-8
2018	575	225	95		17	0	26	11	50	-18
2019	563	215	95		3	0	18	13	20	-12
2020	559	120	105		9	0	15	10	18	-4
2021	524	170	86		4	0	7	17	29	-35
2022	488	150	75		14	0	2	9	43	-36
	CURRENT	CAPITAL		TOT OTHER	TOTAL	OTHER		BASIC SUPP%		PLEDGES AND
YEAR	EXPENSES	PAYMENTS		UCC GIVING	OCWM	GIFTS			TOTAL EXPEND	OFFERINGS
2012	\$319,291	\$0	\$35,500	\$9,644	\$45,144	\$53,420		11.12		
2013	\$343,080	\$0	\$41,200	\$9,257	\$50,457	\$120,815		12.01		
2014	\$361,683	\$0	\$37,000	\$44,290	\$81,290	\$7,809	\$89,099	10.23	\$450,782	\$361,530
2015	\$376,175	\$0	\$41,000	\$16,036	\$57,036	\$0	\$57,036	10.90	\$433,211	\$364,762
2016	\$404,014	\$0	\$41,500	\$87,213	\$128,713	\$0	\$128,713	10.27	\$532,727	\$362,150
2017	\$396,364	\$41,110	\$42,074	\$12,079	\$54,153	\$4,445	\$58,598	10.61	\$454,962	\$386,703
2018	\$346,380	\$0	\$43,820	\$13,039	\$56,859	\$6,000	\$62,859	12.65	\$409,239	\$382,770
2019	\$393,422	\$0	\$43,000	\$23,717	\$66,717	\$13,816	\$80,533	10.93	\$473,955	\$392,766
2020	\$381,847	\$0	\$43,000	\$7,862	\$50,862	\$54,822	\$105,684	11.26	\$487,531	\$393,193
2021	\$400,985	\$0	\$43,500	\$10,104	\$53,604	\$17,797	\$71,401	10.85	\$472,386	\$402,811
2022	\$414,266	\$0	\$43,000	\$16,147	\$59,147	\$15,992	\$75,139	10.38	\$489,405	\$407,864
% CHANGE	E MEMBERS	AVG WEEKLY ATTENDANCE	CHR E FAITH FOR			TOTAL OVALS	CURR LOCAL EXPENSES	TOTAL OCWM EX	TOTAL PENDITURE	
2017-2022	-17.71	-33.33	-21.0	05 -33.3	33	62.50	4.52	9.22	7.57	
2012-2022	-24.11	-42.08	-21.0		33	108.00	29.75	31.02	17.12	





Church#: 862980

Assoc:	832	Schedule: 0	Union Grove C	Congregational UCC	;		Union Grove	١	VI 53182	
YEAR	MEMBERS	AVG WEEKLY ATTENDANCE	CHR ED/ FAITH FORM	CONFIRMATION	N CO	NFESSION	TRANSFER OR REAFFIRM	DEATHS OR TRANS OUT	OTHER LOSSES	NET MEMBS ADDS-REMOVED
2012	74	35	8		1	0	4	0	0	5
2013	72	33	12	(0	0	0	2	0	-2
2014	75	32	13	2	2	0	6	2	3	3
2015	80	35	10	(0	0	5	0	0	5
2016	79	29	12	(0	0	0	1	0	-1
2017	77	30	10	(0	0	0	2	0	-2
2018	75	25	6		1	0	1	2	2	-2
2019	82	28	3	(0	5	0	1	0	4
2020	79	25	18	(0	0	0	3	0	-3
2021	74	25	12	(0	0	1	3	0	-2
2022	54	30	17	(0	0	1	2	19	-20
	CURRENT	CAPITAL		TOT OTHER	TOTAL	OTHER		BASIC SUPP%		PLEDGES AND
YEAR	EXPENSES	PAYMENTS		JCC GIVING	OCWM	GIFTS			TOTAL EXPEND	
2012	\$64,134	\$0	\$2,200	\$563	\$2,763	\$300		3.43		
2013	\$59,209	\$0	\$2,400	\$314	\$2,714	\$200		4.05		
2014	\$73,523	\$0	\$2,400	\$598	\$2,998	\$200		3.20		
2015	\$75,456	\$0 \$0	\$2,400	\$755	\$3,155	\$300		3.18		
2016	\$75,456	\$0	\$2,400	\$862	\$3,262	\$100	. ,	3.18		
2017	\$85,180	\$0 ¢0	\$2,200	\$318	\$2,518	\$176		2.58		
2018 2019	\$155,506 \$83,730	\$0 \$0	\$2,600 \$2,400	\$520 \$025	\$3,120	\$200		1.67 2.87	. ,	
2019	\$03,730 \$115,007	\$0 \$0	\$2,400 \$2,400	\$925 \$40	\$3,325 \$2,440	\$940 \$0		2.09		
2020	\$115,007 \$67,140	\$0 \$0	\$2,400 \$2,400	\$3,651	\$2,440 \$6,051	\$C \$C		3.57		
2021	\$71,345	\$0 \$0	\$2,400 \$2,400	\$600	\$3,000	\$630		3.30		
2022	<i>\\\\\\\\\\\\\</i>									\$ 10,100
% CHANGE	E MEMBERS	AVG WEEKLY ATTENDANCE	CHR EE FAITH FORI			TOTAL IOVALS	CURR LOCAL EXPENSES	TOTAL OCWM EX	TOTAL PENDITURE	
2017-2022	-29.87	0.00	70.0	0.00		950.00	-16.24	19.14	-14.68	
2012-2022	-27.03	-14.29	112.5	-80.00		0.00	11.24	8.58	11.57	

ELEVEN YEAR CHURCH PROFILE BASED ON DATA REPORTED IN UCC YEARBOOKS



Assoc:	836	Schedule: 0	Salem United 0	Church of Christ			Verona	V	/I 53593	
YEAR	MEMBERS	AVG WEEKLY ATTENDANCE	CHR ED/ FAITH FORM	CONFIRMATIO	N CON	NFESSION	TRANSFER OR REAFFIRM	DEATHS OR TRANS OUT	OTHER LOSSES	NET MEMBS ADDS-REMOVED
2012	470	119	62		7	0	5	10	0	2
2013	465	116	70		3	0	2	5	5	-5
2014	280	104	49		2	0	0	5	182	-185
2015	286	99	46		7	0	3	2	2	6
2016	277	92	52		3	0	0	7	5	-9
2017	284	96	42		6	0	9	8	0	7
2018	284	82	41		2	0	3	5	0	0
2019	283	89	38		3	0	2	6	0	-1
2020	280	83	31		3	0	0	6	0	-3
2021	279	70	24		4	0	5	10	0	-1
2022	277	66	23		3	0	0	5	0	-2
YEAR	CURRENT EXPENSES	CAPITAL PAYMENTS		TOT OTHER JCC GIVING	TOTAL OCWM	OTHER GIFTS		BASIC SUPP% CURR LOCAL	TOTAL EXPEND	PLEDGES AND OFFERINGS
2012	\$239,771	\$48,416	\$18,000	\$5,479	\$23,479	\$8,500		7.51		\$435,414
2013	\$250,615	\$189,785	\$21,125	\$5,848	\$26,973	\$1,200	\$28,173	8.43	\$468,573	\$443,813
2014	\$252,552	\$202,300	\$17,875	\$4,381	\$22,256	\$1,650	\$23,906	7.08	\$478,758	\$402,310
2015	\$280,210	\$59,931	\$22,000	\$5,105	\$27,105	\$3,828	\$30,933	7.85	\$371,074	\$423,610
2016	\$236,267	\$59,931	\$23,000	\$8,315	\$31,315	\$1,036	\$32,351	9.73	\$328,549	\$332,856
2017	\$345,431	\$59,931	\$24,750	\$9,494	\$34,244	\$2,385	\$36,629	7.16	\$382,060	\$342,045
2018	\$282,483	\$60,000	\$25,000	\$7,072	\$32,072	\$6,710	\$38,782	8.85	\$321,265	\$309,656
2019	\$342,475	\$154,303	\$25,000	\$3,423	\$28,423	\$2,657		7.30		\$543,995
2020	\$310,925	\$95,872	\$18,458	\$3,162	\$21,620	\$13,073		5.94		\$454,114
2021	\$308,214	\$115,513	\$18,333	\$4,908	\$23,241	\$11,179		5.95		\$439,289
2022	\$271,403	\$75,780	\$23,333	\$2,236	\$25,569	\$6,970	\$32,539	8.60	\$303,942	\$393,820
% CHANGE	E MEMBERS	AVG WEEKLY ATTENDANCE	CHR ED FAITH FORM			TOTAL OVALS	CURR LOCAL EXPENSES	TOTAL OCWM EX	TOTAL PENDITURE	
2017-2022	-2.46	-31.25	-45.24			-37.50	-21.43	-25.33	-20.45	
2012-2022	-41.06	-44.54	-62.90	0 -75.00		-50.00	13.19	8.90	-5.07	



ELEVEN YEAR CHURCH PROFILE BASED ON DATA REPORTED IN UCC YEARBOOKS

Assoc:	832	Schedule: 0	Immanuel UCC	2			Walworth	V	VI 53184	
YEAR	MEMBERS	AVG WEEKLY ATTENDANCE	CHR ED/ FAITH FORM	CONFIRMATION	N CON	IFESSION	TRANSFER OR REAFFIRM	DEATHS OR TRANS OUT	OTHER LOSSES	NET MEMBS ADDS-REMOVED
2012	72	55	11	:	2	3	0	4	6	-5
2013	74	50	12		0	6	0	4	0	2
2014	71	41	3		0	3	0	3	3	-3
2015	65	40	3		0	0	0	6	0	-6
2016	43	40	6		0	0	0	5	17	-22
2017	48	40	0		0	0	2	2	4	-4
2018	44	39	5		0	1	0	2	3	-4
2019	36	33	7		0	0	0	8	0	-8
2020	40	25	5		0	0	0	3	2	-5
2021	38	30	6		0	0	0	2	0	-2
2022	40	30	20		0	6	0	4	0	2
	CURRENT	CAPITAL		TOT OTHER	TOTAL	OTHER		BASIC SUPP%		PLEDGES AND
YEAR	EXPENSES	PAYMENTS			OCWM	GIFTS				OFFERINGS
2012	\$76,734	\$0 \$0	\$295	\$965	\$1,260	\$7,328		0.38		
2013	\$73,843	\$0 \$0	\$331	\$1,067	\$1,398	\$6,186		0.45	. ,	\$56,906
2014 2015	\$84,274 \$42,809	\$0 \$0	\$300 \$300	\$1,791 \$482	\$2,091 \$782	\$6,758 \$20,566		0.36 0.70		\$58,357 \$65,060
2015	\$42,809 \$84,856	\$0 \$0	\$300 \$0	\$482 \$1,300	3782 \$1,300	\$20,500 \$3,420		0.00		\$05,000 \$57,989
2010	\$88,152	\$0 \$0	\$0 \$0	\$934	\$934	\$5,420 \$6,855		0.00		\$72,718
2018	\$75,453	\$0 \$0	\$0 \$0	\$1,824	\$1,824	\$4,554		0.00		\$60,910
2019	\$77,561	\$0	\$200	\$1,286	\$1,486	\$7,425		0.26	. ,	
2020	\$55,730	\$0	\$0	\$527	\$527	\$5,000		0.00		\$55,029
2021	\$54,251	\$0	\$0	\$1,483	\$1,483	\$7,425		0.00		\$61,668
2022	\$59,403	\$0	\$0	\$1,668	\$1,668	\$3,520		0.00		\$52,765
% CHANGE	E MEMBERS	AVG WEEKLY ATTENDANCE	CHR ED FAITH FORM			TOTAL	CURR LOCAL EXPENSES	TOTAL OCWM EX	TOTAL PENDITURE	
2017-2022	-16.67	-25.00	0.0	0 200.00		-33.33	-32.61	78.59	-32.68	
2012-2022	-44.44	-45.45	81.82	2 20.00		-60.00	-22.59	32.38	-24.30	





Church#: 863020

Assoc:	832	Schedule: 0	First Congregat	tional UCC			Watertown	W	/I 53094	
YEAR	MEMBERS	AVG WEEKLY ATTENDANCE	CHR ED/ FAITH FORM	CONFIRMATIO	N CO	NFESSION	TRANSFER OR REAFFIRM	DEATHS OR TRANS OUT	OTHER LOSSES	NET MEMBS ADDS-REMOVED
2012	452	142	84		6	0	0	10	2	-6
2013	429	136	70		0	0	18	23	18	-23
2014	397	125	44		4	0	10	47	0	-33
2015	369	93	38		0	0	8	18	18	-28
2016	286	90	31		6	0	3	29	62	-82
2017	260	96	36		0	0	2	11	17	-26
2018	272	93	30		6	0	7	12	0	1
2019	263	70	38		0	0	4	11	2	-9
2020	251	71	20		0	0	0	11	0	-11
2021	254	37	19		6	0	0	4	0	2
2022	175	50	17		0	0	2	6	75	-79
YEAR	CURRENT EXPENSES	CAPITAL PAYMENTS	-	TOT OTHER	TOTAL OCWM	OTHER GIFTS		BASIC SUPP% CURR LOCAL	TOTAL EXPEND	PLEDGES AND OFFERINGS
2012	\$280,136	\$19,500	\$14,950	\$1,573	\$16,523	\$11,407		5.34	\$327,566	
2013	\$318,745	\$0	\$16,000	\$1,839	\$17,839	\$9,758	\$\$27,597	5.02	\$346,342	\$270,519
2014	\$156,980	\$0	\$8,000	\$1,713	\$9,713	\$2,117	\$11,830	5.10	\$168,810	\$214,108
2015	\$156,980	\$0	\$2,559	\$2,451	\$5,010	\$0	\$5,010	1.63	\$161,990	\$0
2016	\$194,149	\$9,520	\$0	\$10,041	\$10,041	\$7,049	\$17,090	0.00	\$220,759	\$202,277
2017	\$195,708	\$7,500	\$6,557	\$6,414	\$12,971	\$16,402	\$29,373	3.35		\$244,865
2018	\$237,104	\$7,570	\$5,657	\$9,405	\$15,062	\$6,184		2.39		\$213,870
2019	\$240,313	\$213,821	\$6,000	\$3,965	\$9,965	\$10,429	. ,	2.50		\$439,748
2020	\$205,780	\$0	\$7,500	\$2,815	\$10,315	\$17,417		3.64	\$233,512	\$806,345
2021	\$192,390	\$0	\$7,520	\$3,580	\$11,100	\$11,120		3.91	\$214,610	\$744,139
2022	\$252,933	\$0	\$7,500	\$15,887	\$23,387	\$36,000	\$59,387	2.97	\$312,320	\$243,104
% CHANGE			CHR ED FAITH FORM	ADDITIONS	REM	OVALS	CURR LOCAL EXPENSES		TOTAL PENDITURE	
2017-2022	-32.69		-52.78			189.29	29.24	80.30	38.76	
2012-2022	-61.28	-64.79	-79.76	6 -66.67		575.00	-9.71	41.54	-4.65	





Church#: 863050


Assoc:	832	Schedule: 0	Evangelical & R	eformed UCC			Waukesha	W	/I 53186	
YEAR	MEMBERS	AVG WEEKLY ATTENDANCE	CHR ED/ FAITH FORM	CONFIRMATIO	N COI	NFESSION	TRANSFER OR REAFFIRM	DEATHS OR TRANS OUT	OTHER LOSSES	NET MEMBS ADDS-REMOVED
2012	443	125	52		3	0	11	11	0	3
2013	443	125	52		0	0	0	0	0	0
2014	443	125	52		0	0	0	0	0	0
2015	443	125	52		0	0	0	0	0	0
2016	371	136	47		4	0	7	16	26	-31
2017	373	134	65		5	0	13	10	6	2
2018	347	124	56		3	0	4	10	0	-3
2019	329	118	72		3	0	4	12	13	-18
2020	296	54	61		2	0	0	13	22	-33
2021	296	54	61		0	0	0	0	0	0
2022	273	93	75		4	0	0	16	11	-23
YEAR	CURRENT EXPENSES	CAPITAL PAYMENTS	-	OT OTHER CC GIVING	TOTAL OCWM	OTHER GIFTS		BASIC SUPP% CURR LOCAL	TOTAL EXPEND	PLEDGES AND OFFERINGS
2012	\$210,073	\$154,000	\$4,200	\$687	\$4,887	\$6,000		2.00	\$374,960	\$199,363
2013	\$210,073	\$0	\$3,600	\$732	\$4,332	\$0	\$4,332	1.71	\$214,405	\$0
2014	\$210,073	\$0	\$3,900	\$1,380	\$5,280	\$0	\$5,280	1.86	\$215,353	\$0
2015	\$210,073	\$0	\$4,182	\$800	\$4,982	\$C	\$4,982	1.99	\$215,055	\$0
2016	\$210,073	\$0	\$4,000	\$3,004	\$7,004	\$C	\$7,004	1.90	\$217,077	\$0
2017	\$313,158	\$0	\$4,000	\$4,134	\$8,134	\$0	\$8,134	1.28	\$321,292	\$149,098
2018	\$320,589	\$0	\$4,000	\$1,859	\$5,859	\$17,368	\$\$23,227	1.25	\$343,816	\$126,959
2019	\$328,753	\$0	\$6,000	\$1,872	\$7,872	\$41,303		1.83		\$181,181
2020	\$295,796	\$0	\$6,000	\$1,780	\$7,780	\$0		2.03		\$158,987
2021	\$295,796	\$0	\$6,450	\$810	\$7,260	\$0		2.18		\$0
2022	\$281,341	\$0	\$6,000	\$22,140	\$28,140	\$C	\$28,140	2.13	\$309,481	\$108,318
% CHANGE	MEMBERS	AVG WEEKLY ATTENDANCE	CHR ED/ FAITH FORM			OVALS	CURR LOCAL EXPENSES	TOTAL OCWM EX	TOTAL PENDITURE	
2017-2022	-26.81	-30.60	15.38			68.75	-10.16	245.96	-3.68	
2012-2022	-38.37	-25.60	44.23	-71.43		145.45	33.93	475.81	-17.46	

ELEVEN YEAR CHURCH PROFILE BASED ON DATA REPORTED IN UCC YEARBOOKS



Church#: 863060

Assoc:	832	Schedule: 0	First Congregat	tional UCC			Waukesha		WI	53186	
YEAR	MEMBERS	AVG WEEKLY ATTENDANCE	CHR ED/ FAITH FORM	CONFIRMATIO	N CO	NFESSION	TRANSFER OR REAFFIRM	DEATHS OF		OTHER LOSSES	NET MEMBS ADDS-REMOVED
2012	251	90	47		7	5	2		7	61	-54
2013	245	88	45		0	1	0	:	3	4	-6
2014	249	85	40		0	0	10		4	2	4
2015	251	82	35		5	4	0	:	3	4	2
2016	241	73	52		0	0	1	1	1	0	-10
2017	245	74	50		0	9	0		C	5	4
2018	246	67	40		3	4	1	:	3	4	1
2019	241	68	72		0	4	0	:	2	7	-5
2020	231	40	25		0	0	0	1	C	0	-10
2021	232	45	35		0	0	1	:	3	0	-2
2022	229	51	40		7	0	0	:	8	0	-1
YEAR	CURRENT EXPENSES	CAPITAL PAYMENTS	-	TOT OTHER JCC GIVING	TOTAL OCWM	OTHER GIFTS		BASIC SUPP CURR LOCA			PLEDGES AND OFFERINGS
2012	\$237,591	\$0	\$17,532	\$2,585	\$20,117	\$0		7.3		\$257,708	\$185,443
2013	\$227,325	\$25,626	\$18,250	\$4,116	\$22,366	\$4,528		8.0		\$279,845	\$271,384
2014	\$269,400	\$12,005	\$17,000	\$3,151	\$20,151	\$3,545		6.3	31	\$305,101	\$192,927
2015	\$227,361	\$26,503	\$14,000	\$39,406	\$53,406	\$10,225	\$63,631	6.1	16	\$317,495	\$283,388
2016	\$253,760	\$16,903	\$18,533	\$11,697	\$30,230	\$6,790	\$37,020	7.3	30	\$307,683	\$224,562
2017	\$239,789	\$19,272	\$17,500	\$5,784	\$23,284	\$5,649	\$28,933	7.3	30	\$268,722	\$190,197
2018	\$250,300	\$49,666	\$18,000	\$4,705	\$22,705	\$3,958	\$\$26,663	7.1	19	\$276,963	\$215,044
2019	\$235,662	\$261,967	\$17,000	\$8,767	\$25,767	\$10,821	\$36,588	7.2	21	\$272,250	\$407,637
2020	\$224,832	\$132,155	\$12,750	\$4,690	\$17,440	\$2,455		5.6	67	\$244,727	\$315,942
2021	\$219,375	\$81,227	\$22,250	\$28,763	\$51,013	\$5,885	\$56,898	10.1	4	\$276,273	\$285,678
2022	\$234,833	\$51,283	\$18,000	\$29,536	\$47,536	\$7,212	\$54,748	7.6	67	\$289,581	\$271,394
% CHANGE			CHR ED FAITH FORM	ADDITIONS		OVALS	CURR LOCAL EXPENSES		TC XPENDIT		
2017-2022	-6.53		-20.00			60.00	-2.07	104.16		7.76	
2012-2022	-8.76	-43.33	-14.89	9 -50.00		-88.24	-1.16	136.30	·	12.37	






Assoc:	824	Schedule: 0	Union-Congreg	ational Church			Waupun	W	/I 53963	
YEAR	MEMBERS	AVG WEEKLY ATTENDANCE	CHR ED/ FAITH FORM	CONFIRMATIO	N CO	NFESSION	TRANSFER OR REAFFIRM	DEATHS OR TRANS OUT	OTHER LOSSES	NET MEMBS ADDS-REMOVED
2012	292	97	35		7	3	6	14	54	-52
2013	291	88	46		1	0	4	4	2	-1
2014	284	104	37		1	2	1	6	5	-7
2015	298	97	38		6	11	0	3	0	14
2016	247	110	52		6	4	7	8	49	-40
2017	267	111	67		8	1	15	2	2	20
2018	262	107	82		7	5	0	2	12	-2
2019	268	110	54		6	1	3	4	0	6
2020	262	80	25		0	0	2	8	0	-6
2021	259	48	36		0	0	0	3	0	-3
2022	255	55	21		0	0	0	4	0	-4
YEAR	CURRENT EXPENSES	CAPITAL PAYMENTS		TOT OTHER JCC GIVING	TOTAL OCWM	OTHER GIFTS		BASIC SUPP% CURR LOCAL	TOTAL EXPEND	PLEDGES AND OFFERINGS
2012	\$29,178	\$0	\$16,899	\$4,136	\$21,035	\$0		57.92	\$50,213	\$183,673
2013	\$213,178	\$0	\$15,122	\$3,820	\$18,942	\$0	\$18,942	7.09	\$232,120	\$126,943
2014	\$222,390	\$0	\$15,000	\$20,272	\$35,272	\$0	\$35,272	6.74	\$257,662	\$180,335
2015	\$181,913	\$0	\$16,177	\$6,096	\$22,273	\$0	\$22,273	8.89	\$204,186	\$168,772
2016	\$272,575	\$0	\$15,502	\$3,372	\$18,874	\$0	\$18,874	5.69	\$291,449	\$181,860
2017	\$218,365	\$0	\$16,170	\$605	\$16,775	\$0	. ,	7.41	\$235,140	\$181,194
2018	\$213,859	\$12,000	\$15,526	\$22,480	\$38,006	\$10,197		7.26	\$262,062	
2019	\$198,483	\$34,400	\$15,500	\$17,013	\$32,513	\$1,319		7.81	\$232,315	
2020	\$41,500	\$90,288	\$10,000	\$4,995	\$14,995	\$2,980		24.10	\$59,475	\$182,131
2021	\$191,146	\$12,000	\$10,628	\$5,045	\$15,673	\$0	\$15,673	5.56	\$206,819	\$151,122
2022	\$236,021	\$24,773	\$10,531	\$7,883	\$18,414	\$0	\$18,414	4.46	\$254,435	\$161,038
% CHANGE		AVG WEEKLY ATTENDANCE	CHR ED FAITH FORM	ADDITIONS	REM	OVALS	CURR LOCAL EXPENSES		TOTAL PENDITURE	
2017-2022	-4.49		-68.66			0.00	8.09	9.77	8.21	
2012-2022	-12.67	-43.30	-40.00	-100.00		-94.12	708.90	-12.46	406.71	

ELEVEN YEAR CHURCH PROFILE BASED ON DATA REPORTED IN UCC YEARBOOKS



Assoc:	828	Schedule: 0	Grace United (Church of Christ			Wausau	V	/I 54401	
YEAR	MEMBERS	AVG WEEKLY ATTENDANCE	CHR ED/ FAITH FORM	CONFIRMATIO	N CO	NFESSION	TRANSFER OR REAFFIRM	DEATHS OR TRANS OUT	OTHER LOSSES	NET MEMBS ADDS-REMOVED
2012	234	64	24		1	0	3	9	2	-7
2013	223	56	24		2	0	0	9	4	-11
2014	199	56	12		3	0	1	6	22	-24
2015	188	52	12		0	0	1	5	7	-11
2016	181	52	34		0	0	8	8	7	-7
2017	181	49	27		3	0	5	8	0	0
2018	181	49	27		0	0	0	0	0	0
2019	186	44	20		0	0	4	15	0	-11
2020	173	40	20		0	0	0	14	1	-15
2021	170	21	27		0	0	0	3	0	-3
2022	169	37	32		2	0	1	4	0	-1
YEAR	CURRENT EXPENSES	CAPITAL PAYMENTS		TOT OTHER UCC GIVING	TOTAL OCWM	OTHER GIFTS		BASIC SUPP% CURR LOCAL	TOTAL EXPEND	PLEDGES AND OFFERINGS
2012	\$154,694	\$0	\$2,040	\$2,550	\$4,590	\$0		1.32		\$155,630
2013	\$168,323	\$0	\$2,200	\$4,649	\$6,849	\$258	\$ \$7,107	1.31	\$175,430	\$145,217
2014	\$227,583	\$0	\$2,500	\$11,805	\$14,305	\$553		1.10	\$242,441	\$142,955
2015	\$183,361	\$0	\$2,600	\$3,625	\$6,225	\$1,104	\$7,329	1.42	\$190,690	\$144,184
2016	\$149,435	\$0	\$3,000	\$6,238	\$9,238	\$329	\$9,567	2.01	\$159,002	\$138,749
2017	\$175,795	\$0	\$3,200	\$4,833	\$8,033	\$1,306	\$9,339	1.82	\$185,134	\$149,133
2018	\$175,795	\$0	\$4,000	\$1,691	\$5,691	\$C	\$5,691	2.28	\$181,486	\$0
2019	\$171,149	\$0	\$4,000	\$5,702	\$9,702	\$3,309	\$13,011	2.34	\$184,160	\$146,640
2020	\$175,890	\$0	\$4,000	\$4,740	\$8,740	\$3,375		2.27		\$170,101
2021	\$166,402	\$0	\$4,000	\$4,795	\$8,795	\$2,934		2.40		\$121,634
2022	\$184,820	\$0	\$250	\$3,366	\$3,616	\$10,362	\$13,978	0.14	\$198,798	\$143,556
% CHANGE	E MEMBERS	AVG WEEKLY ATTENDANCE	CHR EI FAITH FORI		REM	TOTAL IOVALS	CURR LOCAL EXPENSES	TOTAL OCWM EX	TOTAL PENDITURE	
2017-2022	-6.63		18.5			-50.00	5.13	-54.99	7.38	
2012-2022	-27.78	-42.19	33.3	-25.00		-63.64	19.47	-21.22	24.81	





Assoc:	828	Schedule: 0	Saint Paul's U	CC			Wausau	V	/I 54403	
YEAR	MEMBERS	AVG WEEKLY ATTENDANCE	CHR ED/ FAITH FORM	CONFIRMATIO	N COI	NFESSION	TRANSFER OR REAFFIRM	DEATHS OR TRANS OUT	OTHER LOSSES	NET MEMBS ADDS-REMOVED
2012	773	245	152		5	0	27	31	0	1
2013	811	245	76	1	0	0	53	25	0	38
2014	829	245	80		5	0	33	20	0	18
2015	643	198	133		3	0	23	48	164	-186
2016	635	164	101		6	0	12	26	0	-8
2017	621	164	104		1	0	11	26	0	-14
2018	620	165	64		4	0	3	8	0	-1
2019	615	154	95		3	0	4	12	0	-5
2020	590	82	53		5	0	0	30	0	-25
2021	587	77	50		6	0	2	11	0	-3
2022	552	77	50		4	0	0	39	0	-35
YEAR	CURRENT EXPENSES	CAPITAL PAYMENTS	-	TOT OTHER JCC GIVING	TOTAL OCWM	OTHER GIFTS		BASIC SUPP% CURR LOCAL	TOTAL EXPEND	PLEDGES AND OFFERINGS
2012	\$598,358	\$57,721	\$14,036	\$1,357	\$15,393	\$26,321	\$41,714	2.35	\$697,793	\$317,364
2013	\$703,742	\$59,759	\$15,002	\$1,057	\$16,059	\$7,372	\$23,431	2.13	\$786,932	\$317,494
2014	\$777,898	\$53,316	\$14,994	\$1,096	\$16,090	\$11,510	\$27,600	1.93	\$858,814	\$302,681
2015	\$689,350	\$50,085	\$15,232	\$1,278	\$16,510	\$12,317	\$28,827	2.21	\$768,262	\$322,556
2016	\$643,742	\$33,439	\$13,500	\$2,993	\$16,493	\$16,390	\$32,883	2.10	\$710,064	\$297,372
2017	\$407,712	\$337,328	\$11,991	\$4,488	\$16,479	\$12,481	\$28,960	2.94	\$436,672	\$313,790
2018	\$574,285	\$50,740	\$14,683	\$1,885	\$16,568	\$10,062		2.56	\$600,915	\$297,533
2019	\$646,747	\$10,437	\$13,328		\$14,929	\$11,707		2.06	\$673,383	\$290,267
2020	\$517,986	\$23,709	\$13,680		\$15,415	\$5,866		2.64	\$539,267	\$287,140
2021	\$558,863	\$21,710	\$13,000	\$2,516	\$15,516	\$1,444		2.33	\$575,823	\$293,158
2022	\$632,291	\$76,550	\$11,500	\$7,404	\$18,904	\$3,727	\$22,631	1.82	\$654,922	\$320,150
% CHANGE		AVG WEEKLY ATTENDANCE	CHR ED	ADDITIONS		OVALS	CURR LOCAL EXPENSES		TOTAL PENDITURE	
2017-2022	-11.11	-53.05	-51.9			50.00	55.08	14.72	49.98	
2012-2022	-28.59	-68.57	-67.1	1 -87.50		25.81	5.67	22.81	-6.14	



ELEVEN YEAR CHURCH PROFILE BASED ON DATA REPORTED IN UCC YEARBOOKS

Assoc:	832	Schedule: 0	Salem United	Church of Christ (W	/ayne)		Campbellspo	ort V	/I 53010	
YEAR	MEMBERS	AVG WEEKLY ATTENDANCE	CHR ED/ FAITH FORM	CONFIRMATION		NFESSION	TRANSFER OR REAFFIRM	DEATHS OR TRANS OUT	OTHER LOSSES	NET MEMBS ADDS-REMOVED
2012	119	40	10	(C	0	0	0	0	0
2013	89	28	20	()	0	0	1	29	-30
2014	86	30	29	()	0	2	5	0	-3
2015	86	33	33	()	0	5	5	0	0
2016	83	31	30	()	0	0	3	0	-3
2017	81	28	10	2	1	0	1	7	0	-2
2018	77	21	6	(C	0	0	4	0	-4
2019	75	23	8	(C	0	0	2	0	-2
2020	77	16	8		3	0	2	3	0	2
2021	75	24	7	(C	0	0	2	0	-2
2022	75	24	7	()	3	0	3	0	0
YEAR	CURRENT EXPENSES	CAPITAL PAYMENTS	-	TOT OTHER UCC GIVING	TOTAL OCWM	OTHER GIFTS		BASIC SUPP%	TOTAL EXPEND	PLEDGES AND OFFERINGS
2012	\$56,147	\$0	\$1,922	\$15	\$1,937	\$0		3.42		\$0
2012	\$48,448	\$0 \$0	\$1,680	\$767	\$2,447	\$3,893		3.47		\$44,067
2014	\$55,040	\$0	\$3,410	\$893	\$4,303	\$2,554		6.20	\$61,897	\$51,485
2015	\$55,061	\$0	\$3,200	\$5,402	\$8,602	\$3,354		5.81	\$67,017	\$60,289
2016	\$61,769	\$0	\$3,330	\$2,529	\$5,859	\$3,607		5.39		\$52,011
2017	\$60,257	\$0	\$3,500	\$2,562	\$6,062	\$4,993	\$\$11,055	5.81	\$71,312	\$65,018
2018	\$60,783	\$0	\$3,800	\$1,688	\$5,488	\$3,996	\$9,484	6.25	\$70,267	\$0
2019	\$59,775	\$0	\$3,200	\$4,112	\$7,312	\$420	\$7,732	5.35	\$67,507	\$48,105
2020	\$58,207	\$0	\$3,390	\$1,943	\$5,333	\$2,745	\$8,078	5.82	\$66,285	\$46,247
2021	\$60,902	\$0	\$3,275	\$5,580	\$8,855	\$0	\$8,855	5.38	\$69,757	\$47,996
2022	\$60,902	\$0	\$3,390	\$4,775	\$8,165	\$0	\$8,165	5.57	\$69,067	\$47,996
% CHANGE	E MEMBERS	AVG WEEKLY ATTENDANCE	CHR EI FAITH FORI			TOTAL OVALS	CURR LOCAL EXPENSES	TOTAL OCWM EX	TOTAL PENDITURE	
2017-2022	-7.41	-14.29	-30.0			-57.14	1.07	34.69	-3.15	
2012-2022	-36.97	-40.00	-30.0	0.00		0.00	8.47	321.53	18.91	



ELEVEN YEAR CHURCH PROFILE BASED ON DATA REPORTED IN UCC YEARBOOKS

Church#: 863120

2012-2022

-9.52

9.09

0.00

-100.00

Assoc:	836	Schedule: 0	Saint Paul's U	CC		South Wayne	e W	I 53587	
YEAR	MEMBERS	AVG WEEKLY ATTENDANCE	CHR ED/ FAITH FORM	CONFIRMATION	CONFESSION	TRANSFER OR REAFFIRM	DEATHS OR TRANS OUT	OTHER LOSSES	NET MEMBS ADDS-REMOVED
2012	21	11	0	0	1	0	0	0	1
2013	21	11	0	C	0	0	0	0	0
2014	20	14	0	C	0	0	1	0	-1
2015	19	12	0	0	0	0	2	0	-2
2016	19	12	0	0	0	0	0	0	0
2017	19	12	0	0	0	0	0	0	0
2018	19	12	0	0	0	0	0	0	0
2019	19	12	0	0	0	0	0	0	0
2020	19	12	0	0	0	0	0	0	0
2021	19	12	0	0	0	0	0	0	0
2022	19	12	0	C	0	0	0	0	0
YFAR					TOTAL OTHE OCWM GIFT		BASIC SUPP%	TOTAL EXPEND	PLEDGES AND OFFERINGS
YEAR 2012	EXPENSES	PAYMENTS	SUPPORT	UCC GIVING	OCWM GIFT	S MISSION		TOTAL EXPEND \$16,678	OFFERINGS
YEAR 2012 2013					OCWM GIFT \$160 \$	S MISSION	CURR LOCAL	TOTAL EXPEND \$16,678 \$16,693	
2012	EXPENSES \$16,518	PAYMENTS \$0	SUPPORT \$0	UCC GIVING \$160	OCWM GIFT \$160 \$	S MISSION 0 \$160 0 \$175	CURR LOCAL 0.00	\$16,678	OFFERINGS \$19,508
2012 2013	EXPENSES \$16,518 \$16,518	PAYMENTS \$0 \$0	SUPPORT \$0 \$0	UCC GIVING \$160 \$175	OCWM GIFT \$160 \$ \$175 \$ \$932 \$18	S MISSION 0 \$160 0 \$175	CURR LOCAL 0.00 0.00	\$16,678 \$16,693	OFFERINGS \$19,508 \$0
2012 2013 2014	EXPENSES \$16,518 \$16,518 \$15,500	PAYMENTS \$0 \$0 \$0	SUPPORT \$0 \$0 \$0	UCC GIVING \$160 \$175 \$932	OCWM GIFT \$160 \$ \$175 \$ \$932 \$18 \$80 \$	S MISSION 0 \$160 0 \$175 4 \$1,116	CURR LOCAL 0.00 0.00 0.00	\$16,678 \$16,693 \$16,616	OFFERINGS \$19,508 \$0 \$18,175
2012 2013 2014 2015	EXPENSES \$16,518 \$16,518 \$15,500 \$18,757	PAYMENTS \$0 \$0 \$0 \$0	SUPPORT \$0 \$0 \$0 \$0	UCC GIVING \$160 \$175 \$932 \$80	OCWM GIFT \$160 \$ \$175 \$ \$932 \$18 \$80 \$ \$90 \$	S MISSION 0 \$160 0 \$175 4 \$1,116 0 \$80	CURR LOCAL 0.00 0.00 0.00 0.00	\$16,678 \$16,693 \$16,616 \$18,837	OFFERINGS \$19,508 \$0 \$18,175 \$15,821
2012 2013 2014 2015 2016	EXPENSES \$16,518 \$16,518 \$15,500 \$18,757 \$18,757	PAYMENTS \$0 \$0 \$0 \$0 \$0	SUPPORT \$0 \$0 \$0 \$0 \$0	UCC GIVING \$160 \$175 \$932 \$80 \$90	OCWM GIFT \$160 \$ \$175 \$ \$932 \$18 \$80 \$ \$90 \$ \$150 \$	S MISSION 0 \$160 0 \$175 4 \$1,116 0 \$80 0 \$90	CURR LOCAL 0.00 0.00 0.00 0.00 0.00	\$16,678 \$16,693 \$16,616 \$18,837 \$18,847	OFFERINGS \$19,508 \$0 \$18,175 \$15,821 \$0
2012 2013 2014 2015 2016 2017	EXPENSES \$16,518 \$16,518 \$15,500 \$18,757 \$18,757 \$18,757	PAYMENTS \$0 \$0 \$0 \$0 \$0 \$0	SUPPORT \$0 \$0 \$0 \$0 \$0 \$150	UCC GIVING \$160 \$175 \$932 \$80 \$90 \$0	OCWM GIFT \$160 \$ \$175 \$ \$932 \$18 \$80 \$ \$90 \$ \$150 \$ \$150 \$	S MISSION 0 \$160 0 \$175 4 \$1,116 0 \$80 0 \$90 0 \$150	CURR LOCAL 0.00 0.00 0.00 0.00 0.00 0.80	\$16,678 \$16,693 \$16,616 \$18,837 \$18,847 \$18,907	OFFERINGS \$19,508 \$0 \$18,175 \$15,821 \$0 \$0
2012 2013 2014 2015 2016 2017 2018	EXPENSES \$16,518 \$16,518 \$15,500 \$18,757 \$18,757 \$18,757 \$18,757	PAYMENTS \$0 \$0 \$0 \$0 \$0 \$0 \$0 \$0	SUPPORT \$0 \$0 \$0 \$0 \$0 \$150 \$150	UCC GIVING \$160 \$175 \$932 \$80 \$90 \$0 \$0 \$0	OCWM GIFT \$160 \$ \$175 \$ \$932 \$18 \$80 \$ \$90 \$ \$150 \$ \$150 \$ \$150 \$	S MISSION 0 \$160 0 \$175 4 \$1,116 0 \$80 0 \$90 0 \$150 0 \$150	CURR LOCAL 0.00 0.00 0.00 0.00 0.80 0.80	\$16,678 \$16,693 \$16,616 \$18,837 \$18,847 \$18,907 \$18,907	OFFERINGS \$19,508 \$0 \$18,175 \$15,821 \$0 \$0 \$0 \$0
2012 2013 2014 2015 2016 2017 2018 2019	EXPENSES \$16,518 \$16,518 \$15,500 \$18,757 \$18,757 \$18,757 \$18,757 \$18,757 \$18,757	PAYMENTS \$0 \$0 \$0 \$0 \$0 \$0 \$0 \$0 \$0	SUPPORT \$0 \$0 \$0 \$0 \$150 \$150 \$150 \$150	UCC GIVING \$160 \$175 \$932 \$80 \$90 \$0 \$0 \$0 \$0 \$0	OCWM GIFT \$160 \$ \$175 \$ \$932 \$18 \$80 \$ \$90 \$ \$150 \$ \$150 \$ \$150 \$ \$150 \$ \$150 \$ \$150 \$	S MISSION 0 \$160 0 \$175 4 \$1,116 0 \$80 0 \$90 0 \$150 0 \$150 0 \$150	CURR LOCAL 0.00 0.00 0.00 0.00 0.80 0.80 0.80	\$16,678 \$16,693 \$16,616 \$18,837 \$18,847 \$18,907 \$18,907 \$18,907	OFFERINGS \$19,508 \$0 \$18,175 \$15,821 \$0 \$0 \$0 \$0 \$0
2012 2013 2014 2015 2016 2017 2018 2019 2020	EXPENSES \$16,518 \$16,518 \$15,500 \$18,757 \$18,757 \$18,757 \$18,757 \$18,757 \$18,757 \$18,757 \$18,757	PAYMENTS \$0 \$0 \$0 \$0 \$0 \$0 \$0 \$0 \$0 \$0 \$0	SUPPORT \$0 \$0 \$0 \$0 \$150 \$150 \$150 \$150 \$150	UCC GIVING \$160 \$175 \$932 \$80 \$90 \$0 \$0 \$0 \$0 \$0 \$0 \$0	OCWM GIFT \$160 \$ \$175 \$ \$932 \$18 \$80 \$ \$90 \$ \$150 \$ \$150 \$ \$150 \$ \$150 \$ \$150 \$ \$150 \$ \$150 \$ \$150 \$ \$150 \$ \$0 \$	S MISSION 0 \$160 0 \$175 4 \$1,116 0 \$80 0 \$90 0 \$150 0 \$150 0 \$150 0 \$150 0 \$150 0 \$150 0 \$150 0 \$150	CURR LOCAL 0.00 0.00 0.00 0.00 0.80 0.80 0.80 0.8	\$16,678 \$16,693 \$16,616 \$18,837 \$18,847 \$18,907 \$18,907 \$18,907 \$18,757	OFFERINGS \$19,508 \$0 \$18,175 \$15,821 \$0 \$0 \$0 \$0 \$0 \$0 \$0
2012 2013 2014 2015 2016 2017 2018 2019 2020 2021	EXPENSES \$16,518 \$16,518 \$15,500 \$18,757 \$18,757 \$18,757 \$18,757 \$18,757 \$18,757 \$18,757 \$18,757 \$18,757 \$18,757 \$18,757	PAYMENTS \$0 \$0 \$0 \$0 \$0 \$0 \$0 \$0 \$0 \$0 \$0 \$0 \$0	SUPPORT \$0 \$0 \$0 \$0 \$150 \$150 \$150 \$150 \$0 \$0 \$0	UCC GIVING \$160 \$175 \$932 \$80 \$90 \$0 \$0 \$0 \$0 \$0 \$0 \$0 \$0 \$0 \$0 \$0 \$0 \$0	OCWM GIFT \$160 \$ \$175 \$ \$932 \$18 \$80 \$ \$90 \$ \$150 \$ \$150 \$ \$150 \$ \$150 \$ \$150 \$ \$150 \$ \$150 \$ \$150 \$ \$150 \$ \$0 \$	S MISSION 0 \$160 0 \$175 4 \$1,116 0 \$80 0 \$90 0 \$150 0 \$150 0 \$0 \$150 \$0 \$150 \$0 \$150 \$0	CURR LOCAL 0.00 0.00 0.00 0.00 0.80 0.80 0.80 0.8	\$16,678 \$16,693 \$16,616 \$18,837 \$18,847 \$18,907 \$18,907 \$18,907 \$18,757 \$18,757	OFFERINGS \$19,508 \$0 \$18,175 \$15,821 \$0 \$0 \$0 \$0 \$0 \$0 \$0 \$0 \$0 \$0 \$0 \$0 \$0

Please note: Zero values (\"0\" or \"\$0\") may reflect missing information in some years. Christian Education/Faith Formation refers to Church School Enrollment for all figures before 2007.

0.00

13.55

-100.00

12.47



ELEVEN YEAR CHURCH PROFILE BASED ON DATA REPORTED IN UCC YEARBOOKS

Assoc:	832	Schedule: 0	Immanuel UCC	2			West Bend	N	VI 53095	
YEAR	MEMBERS	AVG WEEKLY ATTENDANCE	CHR ED/ FAITH FORM	CONFIRMATIO	N CON	NFESSION	TRANSFER OR REAFFIRM	DEATHS OR TRANS OUT	OTHER LOSSES	NET MEMBS ADDS-REMOVED
2012	402	240	105		4	0	28	8	0	24
2013	393	249	84		6	28	0	7	36	-9
2014	405	264	79		5	0	12	5	0	12
2015	417	265	128		5	1	9	3	0	12
2016	407	264	132		5	0	22	8	29	-10
2017	412	232	135		8	0	9	12	0	5
2018	399	217	115		6	0	9	10	18	-13
2019	394	211	115		4	6	0	13	2	-5
2020	390	203	78		6	5	0	12	0	-1
2021	387	140	75		2	1	1	7	0	-3
2022	380	120	73		1	0	7	15	0	-7
YEAR	CURRENT EXPENSES	CAPITAL PAYMENTS	-	TOT OTHER JCC GIVING	TOTAL OCWM	OTHER GIFTS		BASIC SUPP%	, TOTAL EXPEND	PLEDGES AND OFFERINGS
2012	\$295,932	\$0	\$9,119	\$2,785	\$11,904	\$75,429		3.08		
2013	\$296,181	\$0	\$8,281	\$2,640	\$10,921	\$91,366		2.80		\$226,523
2014	\$296,017	\$0	\$7,359	\$4,136	\$11,495	\$0		2.49	\$307,512	\$0
2015	\$305,157	\$0	\$7,482	\$4,024	\$11,506	\$109,474	\$120,980	2.45	\$426,137	\$298,892
2016	\$312,024	\$0	\$7,733	\$3,566	\$11,299	\$84,826	\$96,125	2.48	\$408,149	\$302,415
2017	\$345,725	\$0	\$8,074	\$7,928	\$16,002	\$104,082	\$120,084	2.34	\$465,809	\$334,472
2018	\$329,340	\$0	\$5,748	\$3,706	\$9,454	\$46,706	\$\$56,160	1.75	\$385,500	\$324,097
2019	\$355,325	\$0	\$6,468	\$5,864	\$12,332	\$39,275	\$51,607	1.82	\$406,932	\$331,832
2020	\$337,014	\$0	\$5,615	\$1,378	\$6,993	\$24,042		1.67		\$342,737
2021	\$328,775	\$0	\$5,825	\$3,569	\$9,394	\$32,404	\$41,798	1.77		\$330,679
2022	\$402,131	\$0	\$5,733	\$1,844	\$7,577	\$26,038	\$33,615	1.43	\$435,746	\$339,908
% CHANGE	E MEMBERS	AVG WEEKLY ATTENDANCE	CHR ED FAITH FORM			TOTAL OVALS	CURR LOCAL EXPENSES	TOTAL OCWM EX	TOTAL PENDITURE	
2017-2022	-7.77	-48.28	-45.9	3 -52.94		25.00	16.32	-52.65	-6.45	
2012-2022	-5.47	-50.00	-30.4	8 -75.00		87.50	35.89	-36.35	13.69	



ELEVEN YEAR CHURCH PROFILE BASED ON DATA REPORTED IN UCC YEARBOOKS

Church#: 863170

Assoc:	836	Schedule: 0	Congregationa	I UCC			Whitewater	١	VI 53190	
YEAR	MEMBERS	AVG WEEKLY ATTENDANCE	CHR ED/ FAITH FORM	CONFIRMATIO	N CO	NFESSION	TRANSFER OR REAFFIRM	DEATHS OR TRANS OUT	OTHER LOSSES	NET MEMBS ADDS-REMOVED
2012	203	86	15		0	0	10	9	13	-12
2013	206	79	28		4	0	10	11	0	3
2014	202	79	51		0	0	1	4	1	-4
2015	209	75	23		7	0	5	5	0	7
2016	202	76	18		0	0	0	7	0	-7
2017	208	66	15		0	0	10	4	0	6
2018	138	45	0		0	0	5	12	63	-70
2019	126	38	6		0	0	0	7	5	-12
2020	121	27	5		0	0	3	7	1	-5
2021	103	25	10		0	0	2	7	13	-18
2022	98	31	9		0	0	0	5	0	-5
	CURRENT	CAPITAL	BASIC	TOT OTHER	TOTAL	OTHER	WIDER	BASIC SUPP%	<u>_</u>	PLEDGES AND
YEAR	EXPENSES	PAYMENTS	-	JCC GIVING	OCWM	GIFTS			TOTAL EXPEND	
2012	\$172,440	\$0	\$5,145	\$7,482	\$12,627	\$0		2.98	3 \$185,067	\$171,225
2013	\$172,848	\$0	\$5,264	\$6,862	\$12,126	\$14,074	\$26,200	3.05	5 \$199,048	\$157,895
2014	\$175,435	\$29,725	\$5,080	\$6,618	\$11,698	\$7,862	\$19,560	2.90	\$224,720	\$171,841
2015	\$161,645	\$0	\$5,050	\$10,418	\$15,468	\$29,018	\$44,486	3.12	2 \$206,131	\$149,282
2016	\$153,977	\$0	\$5,050	\$4,610	\$9,660	\$30,406	\$40,066	3.28	3 \$194,043	\$141,483
2017	\$171,913	\$0	\$4,633	\$15,084	\$19,717	\$13,015	\$32,732	2.69	\$204,645	\$124,287
2018	\$167,716	\$0	\$5,575	\$11,704	\$17,279	\$10,758	\$\$28,037	3.32	2 \$195,753	\$130,213
2019	\$167,192	\$0	\$5,083	\$17,210	\$22,293	\$3,906	\$\$26,199	3.04	\$193,391	\$95,932
2020	\$133,746	\$0	\$1,925	\$3,510	\$5,435	\$4,160		1.44	\$143,341	\$99,107
2021	\$171,812	\$0	\$3,175	\$2,855	\$6,030	\$3,600	\$9,630	1.85	5 \$181,442	\$107,658
2022	\$217,024	\$0	\$2,750	\$5,865	\$8,615	\$7,147	\$15,762	1.27	\$232,786	\$113,318
% CHANGE	MEMBERS	AVG WEEKLY ATTENDANCE	CHR ED FAITH FORM			TOTAL	CURR LOCAL EXPENSES	TOTAL OCWM EX	TOTAL PENDITURE	
2017-2022	-52.88	-53.03	-40.0	0 -100.00		25.00	26.24	-56.31	13.75	
2012-2022	-51.72	-63.95	-40.0	0 -100.00		-77.27	25.85	-31.77	25.78	



ELEVEN YEAR CHURCH PROFILE BASED ON DATA REPORTED IN UCC YEARBOOKS

Assoc:	832	Schedule: 0	United Church	urch of Christ - Williams Bay			Williams Bay	V	/I 53191	
YEAR	MEMBERS	AVG WEEKLY ATTENDANCE	CHR ED/ FAITH FORM	CONFIRMATIO	N COI	NFESSION	TRANSFER OR REAFFIRM	DEATHS OR TRANS OUT	OTHER LOSSES	NET MEMBS ADDS-REMOVED
2012	152	56	23		0	0	0	0	0	0
2013	152	50	25		0	0	6	4	2	0
2014	152	47	20	:	2	0	0	2	0	0
2015	148	44	20		3	0	0	7	0	-4
2016	128	33	0		3	0	0	5	18	-20
2017	130	35	12		0	4	0	2	0	2
2018	130	35	12		0	0	0	0	0	0
2019	130	35	12		0	0	0	0	0	0
2020	73	25	0		0	0	0	12	45	-57
2021	71	18	5		0	0	0	2	0	-2
2022	72	26	0		0	3	0	4	0	-1
YEAR	CURRENT EXPENSES	CAPITAL PAYMENTS	-	TOT OTHER UCC GIVING	TOTAL OCWM	OTHER		BASIC SUPP%	TOTAL EXPEND	PLEDGES AND OFFERINGS
2012	\$116,609	\$0	\$8,220	\$1,433	\$9,653	\$0		7.05		\$0
2013	\$125,233	\$0	\$7,653	\$1,372	\$9,025	\$500		6.11	\$134,758	\$114,008
2014	\$126,963	\$0	\$7,822	\$1,533	\$9,355	\$500		6.16		\$120,531
2015	\$121,585	\$0	\$8,100	\$984	\$9,084	\$0	\$9,084	6.66		\$113,356
2016	\$131,830	\$0	\$8,100	\$9,649	\$17,749	\$0	\$17,749	6.14	\$149,579	\$111,690
2017	\$131,830	\$0	\$9,022	\$1,690	\$10,712	\$0	\$10,712	6.84	\$142,542	\$99,109
2018	\$131,830	\$0	\$8,437	\$916	\$9,353	\$0	\$9,353	6.40	\$141,183	\$0
2019	\$131,830	\$0	\$6,965	\$1,085	\$8,050	\$0	\$8,050	5.28	\$139,880	\$0
2020	\$131,830	\$0	\$7,576	\$1,040	\$8,616	\$0		5.75	\$140,446	\$0
2021	\$97,170	\$0	\$6,153	\$685	\$6,838	\$0	\$6,838	6.33	\$104,008	\$87,192
2022	\$108,766	\$0	\$6,735	\$8,697	\$15,432	\$0	\$15,432	6.19	\$124,198	\$87,191
% CHANGE	E MEMBERS	AVG WEEKLY ATTENDANCE	CHR EE FAITH FORI			TOTAL OVALS	CURR LOCAL EXPENSES	TOTAL OCWM EX	TOTAL PENDITURE	
2017-2022	-44.62		-100.0			100.00	-17.50	44.06	-12.87	
2012-2022	-52.63	-53.57	-100.0	0.00		0.00	-6.73	59.87	-1.63	



ELEVEN YEAR CHURCH PROFILE BASED ON DATA REPORTED IN UCC YEARBOOKS

Assoc:	836	Schedule: 0	United Church	of Christ			Windsor	V	VI 53598	
YEAR	MEMBERS	AVG WEEKLY ATTENDANCE	CHR ED/ FAITH FORM	CONFIRMATION	N CON	FESSION	TRANSFER OR REAFFIRM	DEATHS OR TRANS OUT	OTHER LOSSES	NET MEMBS ADDS-REMOVED
2012	467	205	138	9	9	2	20	11	0	20
2013	464	205	138	1:	3	0	5	10	1	7
2014	429	205	138		7	0	9	9	3	4
2015	430	165	139		6	0	10	1	3	12
2016	419	165	139	:	3	0	19	10	3	9
2017	429	165	139	1:	2	0	16	9	3	16
2018	412	140	120	4	5	14	0	1	35	-17
2019	412	140	120		0	0	0	0	0	0
2020	357	150	135		0	0	2	15	0	-13
2021	355	91	75		0	9	0	8	3	-2
2022	368	94	46	1	1	0	11	9	0	13
YEAR	CURRENT EXPENSES	CAPITAL PAYMENTS	-	TOT OTHER JCC GIVING	TOTAL OCWM	OTHER GIFTS	WIDER MISSION	BASIC SUPP% CURR LOCAL	, . TOTAL EXPEND	PLEDGES AND OFFERINGS
2012	\$278,845	\$128,819	\$18,000		\$20,033	\$1,500		6.46		\$279,882
2013	\$278,845	\$0	\$4,000	\$3,504	\$7,504	\$0	\$7,504	1.43	\$\$286,349	\$0
2014	\$278,845	\$0	\$0	\$1,009	\$1,009	\$0	\$1,009	0.00	\$279,854	\$0
2015	\$278,951	\$126,119	\$6,000	\$3,010	\$9,010	\$0	\$9,010	2.15	\$414,080	\$0
2016	\$278,951	\$0	\$12,000	\$5,552	\$17,552	\$0	\$17,552	4.30	\$296,503	\$0
2017	\$278,951	\$0	\$14,000	\$2,805	\$16,805	\$0	\$16,805	5.02	\$295,756	\$0
2018	\$432,648	\$114,486	\$14,000	\$8,710	\$22,710	\$0		3.24		\$456,711
2019	\$432,648	\$0	\$14,000		\$20,440	\$0		3.24	. ,	\$0
2020	\$273,446	\$102,261	\$4,000	\$4,450	\$8,450	\$6,594		1.46		\$364,047
2021	\$314,810	\$70,240	\$5,000	\$2,861	\$7,861	\$3,850		1.59		\$321,796
2022	\$316,500	\$76,500	\$6,169	\$14,852	\$21,021	\$0	\$21,021	1.95	\$337,521	\$346,000
% CHANGE	MEMBERS	AVG WEEKLY ATTENDANCE	CHR ED FAITH FORM			OVALS	CURR LOCAL EXPENSES	TOTAL OCWM EX	TOTAL PENDITURE	
2017-2022	-14.22		-66.91			-25.00	13.46	25.09	14.12	
2012-2022	-21.20	-54.15	-66.67	7 -29.03		-18.18	13.50	4.93	-21.36	



ELEVEN YEAR CHURCH PROFILE BASED ON DATA REPORTED IN UCC YEARBOOKS

Assoc:	828	Schedule: 0	First Congrega	ational Church UCC		Wisconsin R	Rapids V	/I 54494		
YEAR	MEMBERS	AVG WEEKLY ATTENDANCE	CHR ED/ FAITH FORM	CONFIRMATIO	N CO	NFESSION	TRANSFER OR REAFFIRM	DEATHS OR TRANS OUT	OTHER LOSSES	NET MEMBS ADDS-REMOVED
2012	598	147	39		0	0	10	11	6	-7
2013	568	145	32		8	6	0	12	32	-30
2014	419	130	14		0	0	6	17	138	-149
2015	386	114	19	1	11	0	2	13	61	-61
2016	358	99	22		0	0	0	17	11	-28
2017	321	116	22		3	0	5	7	34	-33
2018	320	106	63		4	2	2	5	5	-2
2019	305	103	61		3	0	0	11	7	-15
2020	298	94	28		0	0	0	9	1	-10
2021	301	47	15		6	0	0	3	1	2
2022	295	67	40		5	0	1	5	2	-1
YEAR	CURRENT EXPENSES	CAPITAL PAYMENTS	-	TOT OTHER JCC GIVING	TOTAL OCWM	OTHER GIFTS		BASIC SUPP% CURR LOCAL	TOTAL EXPEND	PLEDGES AND OFFERINGS
2012	\$431,872	\$0	\$30,000	\$4,759	\$34,759	\$37,950		6.95	\$504,581	\$161,407
2013	\$223,331	\$0	\$25,000	\$11,880	\$36,880	\$28,221	\$65,101	11.19	\$288,432	\$161,157
2014	\$221,254	\$0	\$27,000	\$42,665	\$69,665	\$17,594	\$87,259	12.20	\$308,513	\$337,743
2015	\$439,661	\$0	\$27,000	\$36,412	\$63,412	\$25,265	\$88,677	6.14	\$528,338	\$124,974
2016	\$291,849	\$0	\$29,000	\$10,026	\$39,026	\$20,095	\$59,121	9.94	\$350,970	\$107,006
2017	\$285,522	\$0	\$29,000	\$1,842	\$30,842	\$25,367		10.16	\$341,731	\$119,140
2018	\$249,421	\$0	\$29,000	\$16,873	\$45,873	\$11,083	\$56,956	11.63	\$306,377	\$127,500
2019	\$467,480	\$0	\$29,000	\$16,570	\$45,570	\$0	. ,	6.20		\$123,083
2020	\$387,250	\$0	\$29,000	\$6,805	\$35,805	\$25,538		7.49		\$102,655
2021	\$385,054	\$0	\$29,000	\$5,263	\$34,263	\$21,750		7.53		\$117,719
2022	\$256,076	\$0	\$29,000	\$2,978	\$31,978	\$22,567	\$54,545	11.32	\$310,621	\$100,136
% CHANGE			CHR ED FAITH FORM	M ADDITIONS	REM	OVALS	CURR LOCAL EXPENSES		TOTAL PENDITURE	
2017-2022	-8.10		81.8			-82.93	-10.31	3.68	-9.10	
2012-2022	-50.67	-54.42	2.5	6 -40.00		-58.82	-40.71	-8.00	-38.44	



ELEVEN YEAR CHURCH PROFILE BASED ON DATA REPORTED IN UCC YEARBOOKS

Assoc:	836	Schedule: 0	Immanuel Mario	on UCC			Woodman	V	VI 53827	
YEAR	MEMBERS	AVG WEEKLY ATTENDANCE	CHR ED/ FAITH FORM	CONFIRMATION	N CONF	ESSION	TRANSFER OR REAFFIRM	DEATHS OR TRANS OUT	OTHER LOSSES	NET MEMBS ADDS-REMOVED
2012	28	12	5	(0	0	0	0	0	0
2013	28	12	5	(0	0	0	0	0	0
2014	28	12	5	(0	0	0	0	0	0
2015	28	12	5	(0	0	0	0	0	0
2016	28	12	5	(0	0	0	0	0	0
2017	28	12	5	(0	0	0	0	0	0
2018	28	12	5	(0	0	0	0	0	0
2019	23	12	5	(0	0	0	2	0	-2
2020	23	12	5	(0	0	0	0	0	0
2021	23	12	5	(0	0	0	0	0	0
2022	23	12	5	(0	0	0	0	0	0
	CURRENT	CAPITAL		OT OTHER	TOTAL	OTHER		BASIC SUPP%		PLEDGES AND
YEAR	EXPENSES	PAYMENTS		CC GIVING	OCWM	GIFTS			TOTAL EXPEND	OFFERINGS
2012	\$29,178	\$0	\$0	\$381	\$381	\$C		0.00		\$0
2013	\$29,178	\$0	\$0	\$130	\$130	\$C		0.00		\$0
2014	\$29,178	\$0	\$0	\$167	\$167	\$C		0.00		\$0
2015	\$29,178	\$0	\$0	\$160	\$160	\$C		0.00		\$0
2016	\$29,178	\$0	\$0	\$281	\$281	\$C		0.00		\$0
2017	\$29,178	\$0 \$0	\$0 \$0	\$262	\$262	\$C		0.00		\$0 ©
2018	\$29,178	\$0	\$0 \$0	\$572	\$572	\$C		0.00		\$0
2019	\$37,198	\$0 \$0	\$0 \$0	\$274 \$124	\$274	\$C		0.00		
2020 2021	\$37,198 \$37,198	\$0 \$0	\$0 \$0	\$134 \$70	\$134 \$70	\$C \$C		0.00 0.00		\$0 \$0
2021	\$37,198	\$0 \$0	\$0 \$104	\$70	\$70 \$159	\$C \$C		0.00		\$0 \$0
2022	φ 37 ,190	φU	\$104	φ00	φ139	φυ	φ139	0.20	φ57,557	φυ
% CHANGE	E MEMBERS	AVG WEEKLY ATTENDANCE	CHR ED/ FAITH FORM		TC REMOV		CURR LOCAL EXPENSES	TOTAL OCWM EX	TOTAL PENDITURE	
2017-2022	-17.86		0.00			0.00	27.49	-39.31	26.89	
2012-2022	-17.86	0.00	0.00	0.00		0.00	27.49	-58.27	26.38	